

A Story of Budget and Management Reforms 2010-2016

About the Publication

The Budget is not just about figures that add up to what the government can spend each year: it represents the government's blueprint for progress.

This publication reveals the story behind the budget and management reforms implemented by the government under the Aquino administration. Specifically, it chronicles the journey taken by the Department of Budget and Management (DBM), together with its government partners and its stakeholders, to shape the Budget into what it is now: one that is spent within means, aligned with the pressing social and economic priorities, monitored for delivery and impact, and crafted with the people's voice and stake.

This comprehensive volume, published with an Executive Summary, documents the starting points of key budget and management reforms, the achievements so far, and the remaining challenges to be addressed by further reform. This publication also serves as DBM's accomplishment report for fiscal year 2015.

The DBM hopes that these publications provide a takeoff point for the academic community to deepen the research on Philippine PFM. Ultimately, it is hoped that this report helps sustain the dialogue and collaboration between DBM and its stakeholders on how to navigate the next phase of the reform agenda for budget reform under the incoming administration, for the sake of further empowering citizens in how their taxes are spent.

The title "Kuwento sa Bawat Kuwenta," which roughly translates as "the story behind each peso," is in fact a saying coined by DBM Usec. Luz M. Cantor. Through the years, the DBM workforce has widely used such phrase in describing the deeper purpose and meaning of their work: beyond crunching the numbers, to ensure that these figures add up to the country's vision for progress.

Kuwento Sa Bawat Kuwenta

A Story of Budget and Management Reforms 2010-2016

Produced by the Philippine Department of Budget and Management (DBM) June 2016

To ensure that this publication is widely accessible, DBM highly encourages the reproduction, copying, printing, and/or dissemination of this publication or parts thereof exclusively for personal and non-commercial use and with proper acknowledgment of DBM or other sources. These activities do not, however, suggest that DBM endorses the users or their use of this material.

The use of this publication for commercial purposes, such as reselling and/or creating derivative works, may be allowed only upon the express written consent of DBM.

The DBM shall exercise any and all legal remedies available in case of violation of the foregoing restrictions.

Production Team:

Knowledge Management and Fiscal Transparency Service

Project Manager and Executive Editor:

Director Francis Y. Capistrano

Writers and Core Project Team:

Joy S. Almazan, Maria Justine N. Dinglasan Rupert Francis D. Mangilit, and Maria Krisna B. Parrera

Senior Editor:

Adela Sta. Cruz-Espina

Information Designers:

Dan U. Matutina and Bernice de Leon-Yumul

Layout Support:

Emmie Alma M. Albangco, Adrienne V. Ponce, and Ordonie Egon T. Layson

Project Management Support:

Assistant Director Teresita M. Salud, Zenaida M. Castillo, Fritzie Mirzi H. Mamawag, Esthelle M. Morada, and Leonardo D. Sunga

Distribution Support:

Avelino A. Buenagua, Alan M. Neri, Amelito G. Ortega, and Rogelio D. Pardilla

Advisers:

Secretary Florencio B. Abad, Undersecretary (Usec.) Janet B. Abuel, Usec. Clare Cattleya G. Amador, Usec. Luz M. Cantor, Usec. Richard E. Moya, Usec. Laura B. Pascua, Usec. Mario L. Relampagos, Assistant Secretary (ASec.) Tina Rose Marie L. Canda, ASec. Amelita D. Castillo, ASec. Myrna S. Chua, ASec. Maxine Tanya M. Hamada, and ASec. Sofia C. Yanto

For inquiries, request for copies, and other information, comments, and suggestions, please email us at **publicinfo@dbm.gov.ph**

Foreword

For the most part of its history, the Department of Budget and Management (DBM) has operated behind the scenes, its work made inaccessible by the technical nature of the budget process. Over the last six years, however, DBM has moved away from the sidelines and reinvented itself as a prominent agent of governance reform.

The DBM's journey in budget and management reform under the Aquino administration began with small but certain steps. For the first time since 1986, the government has sustained the early passage of the National Budget for six years in a row, ensuring its swift implementation and safeguarding it from abuse. Along the way, DBM cleared bottlenecks and plugged leakages, ensuring that every peso spent would have maximum impact.

The DBM and its partners in the government—including the Department of Finance, the National Economic and Development Authority, and the Commission on Audit—collaborated on many reform policies that stabilized the nation's fiscal health, linked spending with desired socioeconomic results, and rationalized public finance processes. Through these reforms, public spending has improved and has helped drive our economy ahead of our regional neighbors.

Moreover, ordinary Filipinos have taken the center stage in the budget process. Fiscal openness reforms earned for the government international recognition, for example, Bottom-up Budgeting, as a groundbreaking reform in participatory budgeting. In 2015, the Philippines was ranked 21st in the world in the Open Budget Index, joining a select group of countries with substantial budget transparency. These gains could not have happened without DBM's partners in the government, civil society, and other sectors.

These gains were not without their challenges. Often, the government faced resistance to the reform initiatives, and it had to wrestle with painful controversies. These difficulties now come to us as valuable lessons, which, I believe, will guide the DBM toward excellence. I believe, too, that history will be kind to the men and women of DBM who worked passionately for the cause of reform and who, over the last six years, transformed the agency into an institution of integrity and competence.

This publication encapsulates DBM's reform narrative over the last six years. Together with an Executive Summary, this comprehensive documentation captures the starting points of reforms, the achievements thus far, and the challenges that remain. Through this summary and the main volume, we hope to pass on DBM's reform efforts to its future leaders—as well as to its valued partners in civil society, the international community, and other reform stakeholders—so they may build on the gains and navigate the next phase of budget reforms under the new administration.

In concluding my term, I remain humbled and honored to have served the Filipino people alongside the men and women of DBM, who, to the very end, demonstrated outstanding skill and principle as public servants. May the Filipino people always be at the heart of DBM's endeavors.

Secretary Florencio B. Abad *July 2010 to June 2016*




Table of Contents

Introduction	7
Spending Within Our Means	17
1. Fiscal Management How the Government Reduced the Deficit and Doubled the Budget in Six Years	18
Sidebars Public-Private Partnerships	29
Fiscal Risks Management	31
Reforming GOCCs	34
Insight from a Junior Leader ZBB: The Art of Letting Go by M. Abogado	39
Infographic Summary How We Freed Up More Resources for Development	40
Feature Meaningful Devolution	42
Investing in the Right Priorities	51
2. Linking Planning and Budgeting How Each Peso Meets the Country's Development Goals	52
Insight from a Junior Leader 2TBA: Curing the Health Budget by M. Darunday	67
Infographic Summary Linking Planning and Budgeting	68
Features Funding the Agenda for Inclusive Development	70
Insights from Junior Leaders How DBM Supported K-12 by B. Zuñiga	77
How We Hiked the Numbers for Infrastructure by E. Daquioag	78
How We Revamped the Agriculture Budget by K. Madrigal	79
Feature The End of Pork as we Know It	81
Delivering Measurable Results	91
3. Fast and Efficient Budget Execution How Spending is Sped Up to Deliver Results	92
Sidebars A Recurring Battle: Tackling Major Episodes of Sluggish Spending	97
How Agencies Report Budget Execution Data	101
Infographic Summaries Fast and Efficient Budget Execution	108
Highlights of Spending Performance	110
Insights from Junior Leaders The Birth Pains of GAA-as-Release Document by L. Pereda	112
GAARD: A Luxury Car that Needs a Good Driver by T. Baraan	113
Going Checkless and Cashless by J. Galarpe	114
FDUs: A Closer Eye to Speed Up Spending by M. Belaro	115
Sidebar The Aftermath of DAP	116
Feature Procurement Reform	119
Insight from a Junior Leader Early Procurement: Just Do It! byM. Domingo	131
Infographic Summary Procurement Reform	132
4. Government Compensation Reforms Competitive Pay to Incentivize Good Performance	134
Infographic Summary Government Compensation Reforms	146
Insights from Junior Leaders The Struggle to Pass a Salary Hike by J. Pedro	148
The Difficult Task of Transforming Institutions by G. Janda	149

5. Linking Budgeting and Results Making Every Peso Count Through Measurable Performance	150
Infographic Summary Linking Budgeting and Results	162
Insights from Junior Leaders Performance Informed Budgeting by J. Karim	166
A New Bureau for Performance M&E by B. Bernal	167
6. Integrated PFM Leveraging Technology and People for Efficient and Effective Service Delivery	168
Insight from a Junior Leader The OSBP Experience by Z. Cruz	181
Infographic Summary Integrated PFM	182
Insights from Junior Leaders UACS: A Tough but Necessary Transition by M. Tejerero	184
UACS: the 54-Digit Challenge by M. de Leon	185
Empowering Citizens	187
7. Fiscal Transparency How the Government Improved Access to Budget Information	188
Insight from a Junior Leader Transparency (& Less Overtime) through GAARD by M. Marasigan	201
Infographic Summary Fiscal Transparency	202
8. Budget Integrity How the Government Strengthened the Ecosystem of Accountability in PFM	204
Infographic Summary Budget Integrity and Accountability	216
Insights from Junior Leaders Less SPFs, More Accountability by S. Abuel	218
How We Improved Accountability Reporting by J. Navarro	219
Feature Internal Control	220
Insights from Junior Leaders Learning Internal Audit by Doing It by M. Figuro-Gaces	227
Aha Moment on that Thing Called Internal Control	228
9. Citizen's Participation How the Government Empowered the Citizens to Engage the Budget Process	229
Infographic Summary Citizen's Participation in the Budget Process	240
Insight from a Junior Leader The Bottom Line of BUB by V. Mendoza	242
Sidebar How BUB Helped Weave a Davao Family Together	243
Conclusion	24!
Feature The Proposed Public Financial Accountability Act	256
Sidebar The Current Legal Framework on PFM in the Philippines	259
Infographic Summary The Proposed Public Financial Accountability Act	268
Feature The DBM's Institutional Strengthening Efforts	270
Insight from a Young Senior Official From Fear to Trust: A Reflection by. Usec. C. Amador	281
Infographic Summary The DBM's Institutional Strengthening Efforts	282
The Budget Cycle	287
Bibliography	291
Acknowledgements	298

Introduction

"The task remains a challenge, but not an insurmountable one. Installing a results-based approach is a test of three Ps: persistence, perseverance, and partnership. Persistence, because one needs to vigorously pursue, despite the many obstacles, the objective of the program. Perseverance, because it is a test of patience, fortitude and compassion, all at the same time. And partnership, because it takes government, non-government, as well as private sector stakeholders, working together towards a common goal, to successfully implement a revolutionary program such as [budget and management reform]."

Former DBM Secretary Emilia T. Boncodin (+)



The National Budget is the government's financial expression of its social and economic development goals. It is an instrument for socio-economic, human, and even political development; and a tool for good governance (Boncodin, 2008). It plays a critical role in ensuring that the scarce resources of the government are allocated to the most optimum uses: in terms of aggregate fiscal discipline or spending within its means, allocative efficiency or spending on the right priorities, and operational efficiency or spending with measurable results (Schick, as cited in Abad and Capistrano, 2013).

The Budget is formulated, authorized, implemented, and evaluated through the public financial management (PFM) system of a country: the manner by which governments manage revenues and expenditures, and how these resources affect the economy or society over time. Such a system is embedded in—and influenced by—broader sets of political and governance systems and institutions of a country. (Andrews, et al., 2014)

The PFM systems of countries, including that of the Philippines, could be characterized by continued reform. Such reforms are introduced, oftentimes with help from international organizations, to help improve the functionality of PFM systems and institutions and their outcomes (Andrews, et al., 2014). The last couple of decades have shown that PFM reforms are not always easy and have been met with limited success. Past experience has shown that there is no cookie cutter approach to implementing PFM reforms and these initiatives need to be tailored to local circumstances (Zhang, 2016). Political transitions, fiscal and economic crises, widely publicized cases of corruption, and external influences commonly trigger PFM reforms, specifically those which promote fiscal transparency, participation, and accountability (Khagram, de Renzio, & Fung, 2013).

Reforms, ergo, do not merely seek to align countries' PFM systems with international "best practices," but, more so, to enable governments to meet their mandates.

The current global situation—where the fiscal positions of countries have been profoundly challenged by the recent global economic crisis, and where citizens have increasingly demanded greater accountability in the use of their taxes—only emphasize the necessity of continued innovation in PFM. For one, the 2015 Global Financial Management Leaders Survey¹ revealed that more countries have innovated the way they manage risk in PFM, even as the impact of global crises on PFM reforms has diminished since 2013. Moreover, seventy one percent of PFM leaders surveyed agree that reforms of budgetary and financial management systems are crucial, as the pressure to develop more efficient and effective PFM practices is growing (Grant Thornton, 2015).

It is in this context that the Philippine government implemented PFM reforms. The six years under the Aquino administration were, in particular, a landmark period in the country's PFM reform journey: not only due to its ambitious agenda for reform and their unprecedented results so far, but also due to the equally unprecedented crises that greatly shaped the course of the journey.

KUWENTO SA BAWAT KUWENTA

A Story of Budget and Management Reforms 2010-2016

It is this journey of PFM reforms—marked by successes and difficulties—that this publication seeks to encapsulate. Beyond documenting this period for the sake of posterity, this publication seeks to provide a record of the starting points of reforms that have been pursued since 2010, the accomplishments that need to be sustained and scaled, and the lingering gaps and new challenges that should be addressed.

In doing so, this publication aims to provide the key players in the budget process with a comprehensive reference on the starting point of the next stage of budget reform under the new administration.

In particular, it is intended as a reference to the incoming Secretary of Budget and Management and the career officials and staff of DBM as they navigate the next phase of the budget reform agenda. It also hopes to help sustain and further spur the discussion among key stakeholders—within the government as well as in civil society, both locally and internationally—on how to further modernize the country's PFM system in light of emerging and persistent challenges. Moreover, as it seeks to fill a gap in the availability of updated and comprehensive official knowledge on Philippine budget and management, this publication also seeks to provide the academic community with a takeoff point in deepening the research on PFM in the Philippines.

Documentation of budget reforms

This publication is the result of an internal process in the DBM to document the progress of key PFM reforms, particularly those which were led or initiated by the department in the public expenditure side of the PFM process. Beginning early 2015, a project team² reviewed past and recent independent assessments of PFM in the Philippines, particularly the the Public Expenditure and Financial Accountability (PEFA) assessments in 2006 to 2007 (WB, 2010) and 2016;³ compiled the policy bases of budget and management reforms introduced from 2010 to 2016; and analyzed internally produced and externally sourced data on budgetary outturns.

The resulting publication features nine (9) chapters, which are divided into four main parts that correspond to the four pillars of the Aquino administration's budget reform agenda: i) spending within our means; ii) investing in the right priorities; iii) delivering measurable results; and iv) empowering citizens.⁴

Each chapter discusses i) the overall situation and key issues upon the assumption of the Aquino administration in 2010; ii) budget reforms, policies, and initiatives introduced in the six years that followed, and the results that these have delivered so far; and iii) the lingering gaps and other issues that remain to be addressed. In inventorying the challenges, the chapters assess the extent to which these reforms have been institutionalized—an issue that reform partners have constantly raised. To assess the challenges that the reforms faced, the project team used the following four-point framework:⁵

- Policy Strength The clarity of policies and rules on budget and management, including permanence of such policies through law, was assessed per reform;
- Institutional Capacity The capacity of public institutions both oversight agencies, such as the DBM and the implementing agencies—to implement modern PFM policies and deliver services effectively through the use of public funds;
- Technology and Innovation The robustness of ICT systems that harmonize and streamline processes, make these more responsive to urgent needs, and reduce opportunities for discretion and corruption;
- Stakeholder Support The extent to which key stakeholders, both internal to government and in civil society, in the country and internationally, are active in supporting and demanding reforms.

Additionally, the publication contains other articles on special topics or issues relevant to major budget and management reforms. These include a special feature on DBM's efforts to strengthen its ability to lead reforms in the longer haul by refining its organizational structure, improving its systems, and investing in its people. Key articles also discuss the two controversies that significantly shaped the pace and tone of reforms midway into the administration: the events that led

to the abolition of the Priority Development Assistance Fund (PDAF) and the controversy generated by the Disbursement Acceleration Program (DAP). Another special feature is on the proposed Public Financial Accountability Act: a bill that seeks to help institutionalize reforms that have been implemented since 2010.

As Secretary Abad emphasized, the documentation was done through an inclusive process. Hence, the project team sought the inputs and insights of key officials and staff of DBM who were involved in the implementation of reforms. These insights are manifested in two forms throughout the publication: short anecdotes or quotes from DBM officials on the reforms and the challenges ahead; and essays of the DBM's junior leaders⁶ who reflected on their contributions to getting the reforms off the ground. To the extent feasible, the team also consulted partners in other oversight agencies and external stakeholders.

Moreover, in the tradition of the People's Budget (see Fiscal Transparency), the documentation leverages information design to highlight and illustrate important elements of the reforms. This direction is best depicted by the accompanying Executive Summary, which is composed of infographics that summarize specific initiatives under each chapter and summaries written for the layman reader. Graphic elements are spread throughout the main book as well to visualize data and illustrate new policies and processes.

As the rollout of reforms is continuously evolving, DBM welcomes comments, additional information, and critiques to this documentation. Such inputs will certainly help the DBM improve budget and management policies and reforms. While this publication is already as comprehensive as it is, the project team acknowledges that some detailed information and reference materials may not have been included due to time and resource constraints.

THE STARTING POINTS OF THE REFORM AGENDA

Early Reforms, Lingering Gaps, and Midterm Crises

"Ang anumang pagbabago ay magmumula sa pagsiguro na magwawakas na ang pagiging maluho at pagwawaldas."

President Benigno S. Aquino IIIPresident's Budget Message 2011

Budgeting in the Philippines has been characterized by continuous improvement and reforms to response to the challenges that the country has faced, as well as the many dysfunctions in the bureaucracy that have exacerbated these challenges. For one, the landscape at the turn of the 21st century was characterized by external and internal instabilities, both global and local: from the Asian financial crisis of 1997 and the global financial crisis of the late 2000s; to the domestic political crises that the Philippines experienced from the early 2000s.

This landscape influenced the character of reforms that have been introduced since then.

Particularly noteworthy are the public expenditure management (PEM) reforms that have been spearheaded in the Philippines since 1998 with the support of the World Bank. Among the key reforms promoted by the PEM Improvement Program were the Medium-Term Expenditure Framework (MTEF), which sought to introduce a realistic and strategic outlook to the allocation of scarce resources (see Linking Planning and Budgeting); and the Organizational Performance Indicator Framework (OPIF), which sought to link expenditures with measurable performance (see Linking Budgeting and Results). Collectively, these reform initiatives were meant to achieve the PEM outcomes of achieving aggregate fiscal discipline, allocative efficiency, and operational efficiency.

What we came upon in 2010

However, such attempts to improve the budgeting system during that time had remained wanting. The many dysfunctions of the country's PFM system led to massive corruption scandals and the breakdown of public trust in the past. Worse, these dysfunctions in the system prevented the government from effectively boosting growth and addressing poverty.

- Persistent Fiscal Constraints. Unmanageable fiscal deficits, poor revenue collections, and a ballooned national debt stock
 characterized fiscal management in the past, severely limiting the available resources for development spending. The tight
 fiscal landscape not only severely limited the available resources for development programs and projects, but also had the
 effect of creating bottlenecks in the budget execution process: the government had to resort to withholding the release of
 budgets to the agencies during times when cash was scarce.
- Undisciplined Resource Allocation. Because resources were scarce, public investments in social services as well as infrastructure and other economic services remained below par. In addition, systemic gaps in the planning, budgeting, implementation, and results monitoring and evaluation processes had limited the ability of the government to invest in the right priorities. Such systemic weaknesses included poor program design, the prevalence of lump-sum funds, the weak link between the medium-term Development Plan and the annual Budget, and others.
- A Dysfunctional PFM System. The PEFA assessment conducted in the Philippines in the previous administration (WB, 2010) highlighted fundamental gaps in the PFM system that hampered the effective use of public resources to deliver results. For one, the process of releasing and spending public funds were ridden with both bottlenecks and leakages.
 Spending could not be clearly linked with the agencies' performance targets. Moreover, PFM processes—from planning to reporting—were fragmented and even redundant. These flaws hampered the delivery of timely and high-impact services.
- A Disempowered Citizenry. For one, the abovementioned weaknesses in the PFM system resulted in the inadequate access of citizens to information on fiscal affairs, especially in the actual utilization of public funds. The lack of transparency as well as institutional mechanisms for public participation in PFM—coupled with persistent issues of legitimacy and corruption—discouraged civil society organizations (CSOs) and ordinary citizens alike to engage the budget process.

The starting points of reform

From day one of its term, the Aquino administration had sought to transform the Budget as a tool in promoting its Social Contract with the Filipino People: inclusive development through good governance. The government, through DBM, followed through on this order and hinged its PFM reforms on the following starting points:

- The President's Leadership. Through the very first reform that he instructed DBM to implement—Zero-Based Budgeting (ZBB)—President Aquino signalled the shift away from the status quo of incremental and leakage-prone spending. This reform—and the many others that were initiated or revived during his term—reflected the administration's will to pursue reforms in the management of public funds. Moreover, through the President's leadership, the Executive and Congress collectively ensured that the annual Budget is passed on time—for six fiscal years in a row, never before seen since 1986—to end the abuse-prone tradition of frequent budget re-enactment and to ensure the timely implementation of the Budget.
- The PFM Reform Roadmap. In 2009, before the administration assumed office, the career officials of the DBM, the Department of Finance (DOF), and the Commission on Audit (COA) had already started to craft a comprehensive PFM Reform Roadmap. Such reform program builds on the findings of the PEFA assessment and was supported by development partners: notably, the Australian Department of Foreign Affairs and Trade through the PFM Program (PFMP). The administration, through Executive Order No. 55 in 2011, endorsed and lent its support to the Roadmap.

- Civil Society Engagement. The government, through DBM, began to reach out to CSOs and other non-government stakeholders to engage them on how to open greater spaces for their participation in the budget process. This engagement gave birth to the Principles of Constructive Engagement and, later on, paved the way for the establishment of mechanisms for participatory budgeting, such as the Bottom-up Budgeting (BuB). These efforts emphasized that the empowerment of citizens in the budget process is paramount to improving the quality of the PFM systems.
- International Support and Demand. The bold reform agenda put forward by the government motivated international stakeholders to reach out to the government and lend their support. The PFM Reform Roadmap, for one, was enthusiastically supported by the Australia DFAT, the World Bank, the International Monetary Fund, and other development partners. Moreover, the Philippines was invited to join as a founding member of the Open Government Partnership (OGP) and Global Initiative for Fiscal Transparency (GIFT): venues that opened the Philippines to support networks of fellow reformers across the globe.

At midterm: crises as opportunities

Undeniably, two Budget-related controversies profoundly shaped the pace and tone of PFM reforms midway into the administration. First, the revelation of the diversion of the PDAF in 2007 to 2009 eventually led to the abolition of such pork barrel fund by the President and the Supreme Court's landmark decision rendering it unconstitutional. The DAP—a mechanism that utilized the President's power over savings in order to speed up public spending during a time of sluggish growth—also generated controversy and led the Supreme Court to nullify its key elements. Both controversies put to fore the chronic weaknesses in the PFM systems and gave the government ammunition to pursue further reforms: in particular, the development of a proposed Public Financial Accountability Act to cure such gaps and institutionalize PFM reforms.

THE JOURNEY TOWARD PAGGUGOL NA MATUWID

Budget Reform Agenda 2010 to 2016

As a result of the administration's efforts since 2010, PFM practices were improved at each step of the budget process. The documentation presents an in-depth discussion of these reform milestones within the four pillars of the administration's budget reform agenda.

Spending within Means

Through its fiscal consolidation efforts, the government managed to restore the sustainability of its fiscal health: in particular, by keeping the deficit within 2 percent of gross domestic product (GDP). These efforts also restored the government's credibility in financial markets, finally earning an investment-grade sovereign credit rating.

- National Government Fiscal Management (Chapter 1) After inheriting a ballooned fiscal deficit, the government raised revenue collections without imposing new taxes, improved liability management, and ensured the strategic use of resources. These fiscal consolidation efforts reduced the burden of debt servicing on the Budget to a measly 13 percent and won the country successive upgrades in its credit rating—towards investment grade. The government also leveraged public-private partnerships (PPPs) and strengthened the governance of government-owned or controlled corporations (GOCCs) in order to mobilize resources for development and curb the fiscal risks that these pose.
- Meaningful Devolution (Feature) the local government units (LGUs) are in a better position than the national government to know their constituents' unique development needs and deliver local services. Thus, the administration pursued reforms in meaningful devolution to further decentralize the government and empower LGUs to become effective partners in development.

Investing in the Right Priorities

The administration dramatically reshaped the Budget to adequately fund the key results areas of its Social Contract with the Filipino People. Through the following reforms, the government increased social and economic services spending to P65 per P100 of the Budget in 2016, from only P48 per P100 a decade ago.

- Linking Planning and Budgeting (Chapter 2) The government introduced systemic reforms to align the allocation of
 scarce resources with the Philippine Development Plan (PDP). These reforms enabled the government to rigorously
 scrutinize expenditures (ZBB), focus resources on priority programs and geographic areas (Budget Priorities Framework),
 and widen the fiscal space for such priority programs over the medium-term (revitalizing the MTEF through the Two-Tier
 Budgeting Approach).
- Funding the Aquino Social Contract: Features on Priority Expenditures (Sidebars to Chapter 2) In tandem with efforts to improve budget formulation, the government implemented various reforms—program design, project standards, beneficiary targeting, etc.—that streamlined the delivery of services in line with the Social Contract: good governance; poverty reduction; rapid and sustained growth; just and lasting peace and the rule of law; and climate change adaptation and mitigation.
- The End of Pork Barrel As We Know It (Feature) Apart from their being unconstitutional and prone to corruption, pork barrel distorts the rational allocation of scarce resources on development priorities. Thus, early into the administration, the government implemented reforms to rationalize the controversial PDAF (e.g., disclosure, menu, etc.). The revelation of massive abuses of the PDAF and other forms of pork compelled their abolition.

Delivering Measurable Results

The government introduced bold and game-changing PFM reforms to rationalize the budget execution process, link expenditures with measurable performance, integrate and harmonize the government's PFM system, and strengthen the capacity of the agencies to ensure the maximum impact for each peso spent:

- Speeding up Budget Execution (Chapter 3) The government streamlined the slow, unpredictable, and leakage-ridden budget execution process through reforms, such as the GAA-as-Release Document. Especially during the second half of the term, the government ramped up efforts to address the weak capacity of the key agencies to implement programs and projects in a timely manner.
- The Aftermath of DAP (Sidebar to Chapter 3) As slow spending in 2011 pulled down economic growth, the government introduced the DAP to leverage the President's power over savings and unprogrammed appropriations—used by all Presidents in the past—to speed up spending. While DAP succeeded in boosting economic growth, the Supreme Court subsequently invalidated its key aspects.
- Procurement Reform (Feature) The Government Procurement Reform Act (GPRA) paved the way for the unification of procurement policies as well as the introduction of stronger controls. As the procurement process tends to be tedious by nature, the government implemented reforms to ease the process, leverage technology, and beef up the capacity of the agencies in procurement.
- Linking Budgeting and Results (Chapter 4) Through bold reforms, most notably Performance-Informed Budgeting (PIB), the government transformed the face and substance of the Budget in order to reflect the service delivery commitments of each agency in the Budget. The PIB, which builds on OPIF, is undergoing another evolution: Program Expenditure Classification, which restructures the Budget so that performance targets can be assigned for each program.

- Compensation Reform (Chapter 5) To address inequities and abuses, make government compensation more competitive
 with the public sector, and link pay with performance, the government rationalized excessive bonuses, introduced PBB,
 and updated the Salary Standardization Law (SSL) schedule to bring compensation at par—at least 70 percent—with the
 private sector.
- Integrated PFM System (Chapter 6) The government embarked on an ambitious goal to build an Integrated Financial
 Management Information System (IFMIS) to unify and automate the government's disjointed and largely manual PFM
 processes. Towards this, the government installed important building blocks, such as the Unified Accounts Code Structure
 and Treasury Single Account. As the human side is more important than technology, the government also pursued efforts
 to build the capacity of PFM professionals throughout the bureaucracy.

Empowering Citizens

Government exists through the mandate of the people—as well as their taxes. To empower citizens in the budget process, the government implemented reforms to boost fiscal transparency, citizen's participation, and accountability. These reforms made the Philippines a global leader in fiscal openness:

- Fiscal Transparency (Chapter 7) From publishing limited budget information in the past, the government produced all essential budget documents and reports in line with international standards and leveraged technology to make budget information more available to citizens. It also published the People's Budget to provide citizens a gateway to understand the highly technical budget process.
- Budget Integrity and Accountability (Chapter 8) To address a core structural weakness—the inability to compare actual spending with the approved Budget—the government ended the frequent re-enactment of the budget, rationalized funds that tended to be opaque and discretionary, among others. These reforms seek to strengthen the ability of oversight institutions—particularly Congress—to hold the Executive accountable for the use of public funds.
- Citizens' Participation in the Budget Process (Chapter 9) The government established formal means for citizens—particularly CSOs and other stakeholders—to engage the process of formulating the Budget and monitoring its implementation. Reforms such as the BUB have been lauded globally as trailblazing innovations in giving citizens a voice and stake in the budget process.

"We laud the Philippine Government's efforts at leading the many initiatives to ensure the proper allocation of resources, which have translated to the timely and efficient delivery of crucial social protection and social services, as well as infrastructure and other programs that boost economic growth. It is our hope that these reforms will be institutionalized and sustained in our modest efforts to jointly effect change within government.

While we have achieved several milestones over the course of five years, I am also aware that ambitious projects such as the PFM will have its own share of challenges and may take a couple of years and a lot of political will to be fully implemented. Our experience in Public Financial Management Program (PFMP) bears an all-important lesson: that while the adoption of policy reforms and the development of new tools can lead to breakthroughs, it is only through unwavering dedication that we can ensure we will reap the benefits of the reforms."

Daniel Featherston

COUNSELLOR, ECONOMIC AFFAIRS SECTION, AUSTRALIA DEPARTMENT OF FOREIGN AFFAIRS AND TRADE AND TEAM LEADER. PHILIPPINES-AUSTRALIA PFMP

NOTES

- ¹The survey included 278 leaders in PFM from over forty countries with positions in government, donor organizations, private companies, and academia
- ² The budget reform documentation team under the Knowledge Management Technical Working Group, which is now the Knowledge Management and Fiscal Transparency Service (KMFTS) (see DBM's Institutional Strengthening Efforts).
- $^{\rm 3}$ The last published PEFA was conducted by the World Bank in 2006 to 2007 and published in 2010 (WB, 2010). A new PEFA assessment round was conducted in 2015 to early 2016, although the report from the said assessment (by the Government of the Philippines and Development Partners—World Bank, Australian DFAT, ADB and IMF) is still about to be released as of press time. The PFM Committee principals and the World Bank, in a meeting on May 31, 2016, gave the DBM permission to make use of the findings of the 2016 PEFA assessment in this reform documentation report. The draft report (as of 25 May 2016) is cited in relevant chapters or articles: Linking Planning and Budgeting (page 62 to 63), Fast and Efficient Budget Execution (page 106), Integrated PFM (page 117), Fiscal Transparency (page 193), Budget Integrity and Accountability (page 212 to 214), Internal Control (pages 220 and 224), Conclusion (pages 246 to 254), and Proposed Public Financial Accountability Act (page 258). The draft PEFA report is indicated as such in the said chapters or articles of this reform documentation report.
- ⁴ The first three pillars are mostly aligned with the three objectives that Shick (1998) identified for public expenditure management (PEM): aggregate fiscal discipline, allocative efficiency, and operational efficiency. The fourth pillar was added by the DBM to give emphasis to the need to promote fiscal transparency, participation, and accountability to empower citizens in the budget process.
- ⁵ This rubric is an adaptation of the conditions for reform irreversibility, as identified by Abad (2014).
- ⁶ These essays were written by participants of the Junior Leadership Development (JLD) Program, which was implemented under the DBM Tibay Program (see DBM's Institutional Strengthening Efforts).
- ⁷ Roughly translated as "change can come from stamping out profligacy and extravagance."

Spending Within Our Means

Sound fiscal management supports a stable economy and ensures sufficient resources for the government's programs and projects. In 2010, the administration inherited a ballooned fiscal deficit, a budget burdened by debt servicing, and low investor confidence. In six years, it boosted revenue collections without hiking taxes, improved liability management, eliminated leakages and wasteful spending, and achieved investment-grade credit ratings. As a result, the Philippines has been recognized as among the ASEAN's fastest growing economies and has been dubbed as Asia's rising tiger¹.



17

¹ According to former World Bank Country Director Motoo Konishi in a speech given at the Philippine Development Forum in Davao City in 2013

FISCAL MANAGEMENT

How the Government Reduced the Deficit and Doubled the Budget in Six Years

IN A NUTSHELL

- Government needs to collect sufficient revenues and ensure the sustainability of its borrowings and debts in order to have enough resources for development spending. On the other hand, each peso must be spent properly and with maximum impact.
- *In the past*, persistent fiscal deficits and an unmanageable debt stock constrained the ability of the government to invest adequately on socio-economic services:
- Revenues had eroded to become among the lowest in Southeast Asia due, among others, to leakages in collection systems and revenue-eroding laws.
- A heavy debt burden—with interest payments reaching a peak of 36.9 percent of revenues in 2004—limited available funds for development spending
- From 1986 to 2010, social services almost equaled debt servicing at 29 percent of total spending, and infrastructure averaged a dismal 1.5 percent of GDP.
- Since 2013, fiscal consolidation efforts contained the fiscal deficit below 2 percent of GDP and nearly doubled the Budget to P3 trillion in 2016:
- Revenues expanded through collection reforms and without imposing new taxes, except for the long-overdue sin tax reform
- The debt burden was reduced from about 25 percent of revenues in 2010 to only 14.7 percent as of end-2015. Better revenues, lower debt stock, and governance reforms earned investment-grade credit ratings for the country.
- Due to reforms, social services now accounts for 37.3 percent of the total Budget for 2016; and the infrastructure budget has reached 5.1 percent of GDP.
- Also, a) revitalized public-private partnerships (PPPs) to tap private capital and expertise
 in big-ticket infrastructure projects; and b) reformed government-owned or -controlled
 corporations (GOCCs)
- Moving forward, the new administration should not only protect the healthy fiscal situation but also hasten public spending:
- Consider pushing for a package of tax reform measures that reduces the tax burdens on individual taxpayers; compensates for revenue losses through other reform measures; and gives additional teeth to tax administrators
- Further strengthen the capacity of the government to ensure the long-term sustainability
 of government finances and debts; and guard against fiscal risks such as those from PPPs
 and GOCCs
- Improve the pace of public spending by strengthening the agencies' capacity to absorb more resources—i.e., the ability to plan, design, procure, implement, and monitor and evaluate programs and projects

The day-to-day operations of governments are financed through the taxes they collect and other sources of financing that they leverage. Especially for developing countries like the Philippines, governments must collect sufficient taxes and other revenues in order to adequately fund initiatives that spur economic growth, reduce poverty, and meet other goals. If such revenues fall short of expenditure needs, then governments may borrow resources from capital markets as well as international donor agencies to finance important programs and projects. However, in doing so, they must keep their borrowings and outstanding debts within reasonable levels to protect their financial positions from macroeconomic shocks and sustain their credibility among investors.

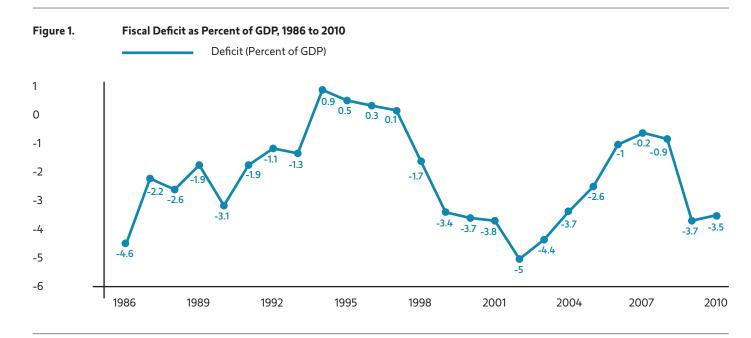
On the other side of the coin, governments need to ensure that the revenues they collect and the borrowings they incur are indeed spent properly and with maximum impact on the lives of their constituents. Adequate and high-impact public spending boosts economic growth: the National Economic Development Authority (NEDA) estimates that a 10-percent hike in capital outlays pushes GDP growth upwards by about 0.16 percentage points; in contrast, a similar increase in current operating expenditures only increases GDP growth by about 0.04 percentage points (DBM, 2015c). Efficient and effective public spending boosts economic growth: spending per se has a direct contribution to growth, while spending on infrastructure and other public goods enable businesses and ordinary citizens to create more wealth.

A vibrant economy, where citizens have sufficient means to finance their needs, creates additional financial resources for governments through taxes and other revenues. Good governance is thus at the core of effective fiscal management: where the right amount of taxes and other revenues are collected, liabilities and financial risks are deftly managed, and the maximum impact of the use of limited resources is ensured.

SITUATION BEFORE 2010

Persistent Deficits and Leakages Deprived Citizens of Much-Needed Services

Since the restoration of democracy, persistent shortfalls of revenue collections against expenditures have constrained the ability of the Philippine government to adequately invest in development interventions and stabilize the economic environment. From 1986 to 2010, the fiscal deficit averaged 2.2 percent of GDP annually, primarily due to anemic revenue collections, and worsened by global crises and other exigencies. While there were periods of stability, especially when surpluses were achieved in 1994 to 1997, the Asian financial crisis of 1997, as well as the political instability that followed, hiked the fiscal deficit to a peak of 5 percent of GDP in 2002 (see Figure 1).



19

Early into the Arroyo administration's term, "[t]he country went through additional serious fiscal and public debt distress during 2002-2005, resulting in sovereign credit downgrades and difficulties in securing foreign capital (ADB, 2007)." To address the fiscal crisis, the previous administration enacted new revenue measures from 2004 to 2005, most significantly the increase in the value added tax (VAT) to 12 percent. Even as the government managed to achieve a near-fiscal balance in 2007, the fiscal deficit worsened to 3.7 percent of GDP by 2009 due to the global financial crisis from 2008 to 2009. As a result, the deficit averaged 2.9 percent of GDP from 2001 to 2010, compared to the average deficit of 1.7 percent of GDP during the three previous administrations.

Even as the Asian crisis of 1997 and the recent global crisis destabilized economic growth and took their toll on the government's financial health, the deterioration of the fiscal picture was not entirely beyond its control. Poor governance—illustrated by leakages in revenue collections, poor management of debts, and leakage-prone expenditure management—is the core reason for the unstable fiscal situation during the previous decade. International rating agencies have kept the Philippines' sovereign credit rating within "junk bond" status: an indication that investors still did not consider the Philippines as a credible debtor.

Poor revenue collections

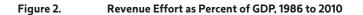
The persistence of fiscal deficits post-EDSA was primarily attributable to poor revenue collections: the Philippines had among the lowest revenue collection effort rates (see Table 1) even as, ironically, it had the highest tax rates in the Asia-Pacific.

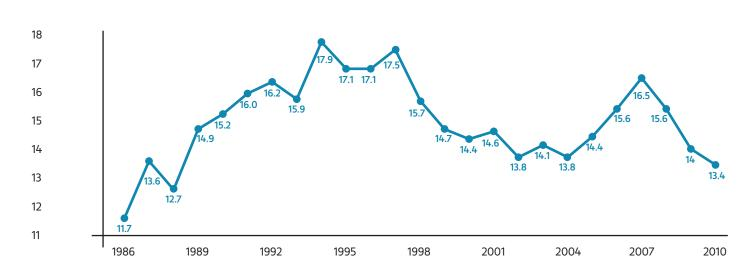
Table 1. Revenue Effort in ASEAN Countries as Percent of GDP, 2001 to 2010

	2000	2001	2002	2003	2004	2005	2006	2007	2008	2009	2010
Brunei	49.1	42.2	40.8	43.2	46.2	50.2	52.9	35.9	70.1	42.5	48.5
Cambodia	10.2	10.0	10.5	9.6	10.3	11.9	12.8	13.7	15.9	15.8	17.1
Indonesia	13.4	17.7	16.4	17.1	17.6	17.9	18.0	17.8	19.4	15.4	15.6
Lao P.D.R.	17.5	17.2	15.8	13.7	12.8	13.9	14.5	15.6	15.9	17.1	22.6
Malaysia	21.3	26.0	25.3	25.6	24.5	22.7	24.1	24.4	24.6	25.6	23.1
Myanmar	12.9	11.3	10.1	9.4	10.1	11.8	12.8	12.3	11.6	10.7	11.4
Philippines:	1										
IMF Data	18.1	18.1	17.5	17.6	17.2	17.8	19.0	18.7	18.7	17.4	16.8
PH Data*	14.4	14.6	13.8	14.1	13.8	14.4	15.6	16.5	15.6	14.0	13.4
Singapore	28.2	26.2	21.9	19.6	19.1	19.9	19.8	23.8	24.0	17.4	21.1
Thailand	17.6	19.1	19.0	21.6	21.8	22.6	22.3	21.5	21.4	20.8	22.4
Timor-Leste	1.4	3.8	7.1	8.6	16.3	11.8	24.0	46.0	57.7	53.4	57.5
Vietnam	20.5	21.6	22.7	24.9	24.5	25.0	26.3	26.1	26.6	25.6	27.3

Source: International Monetary Fund (IMF) World Economic Outlook Database (as of April 2015); Philippine data from Department of Finance-Bureau of Treasury (DOF-BTr)

After revenue collection effort peaked at 17.9 percent of GDP in 1994, it then decreased to 13.8 percent in 2004 due primarily to the passage of revenue-eroding measures, particularly a "watered-down version" of the Comprehensive Tax Reform Program (CTRP) in 1997 (Diokno, 2010).¹ With the fiscal deficit reaching an unsustainably high level as a result, the government declared a fiscal crisis and pursued the enactment of fiscal reform laws, particularly the increase in the value-added tax (VAT) rate from 10 percent to 12 percent and its imposition on previously-exempted goods, such as oil and gas;² and the increase of excise tax rates on tobacco and alcohol.³ The passage of new taxes subsequently enabled the government to increase its revenue effort to a high of 16.5 percent of GDP in 2007. However, the revenue effort began to dwindle anew with the onslaught of the global financial crisis, dropping to lows of 14.0 percent and 13.4 percent of GDP in 2009 and 2010, respectively (see Figure 2).





However, revenue-eroding measures and external shocks were not the sole reason why the country's revenue effort had remained low compared to similarly situated countries. For one tax evasion, smuggling, and other revenue collection leakages had chronically deprived the government of much-needed resources. The Global Financial Integrity (Kar and LeBlanc, 2014), for instance, estimated that the government lost a total of at least \$23.05 billion dollars, roughly P1 trillion, in revenue from 1990 to 2011—or about P47 billion annually—due to tax evasion through trade misinvoicing⁵ or technical smuggling. An earlier study by Manasan (2008) on the impact of tax leakages also showed that while the Bureau of Internal Revenue's (BIR) tax collection effort improved from 2004 to 2007, primarily due to the passage of new tax laws, it "would have been higher than it actually was during the period under study if collection efficiency had been maintained at its 2004 level."

Among the measures passed by the Arroyo administration to avert the fiscal crisis was the Lateral Attrition Law⁶ that created a system to reward and incentivize units, officials, and employees of BIR and the Bureau of Customs (BOC) who

exceeded their collection targets. The previous administration also initiated the Run After Tax Evaders (RATE), the Run After the Smugglers (RATS), and the Revenue Integrity Protection Service (RIPS). Still, the business community continued to perceive both agencies as among the most corrupt agencies. According to Annual Enterprise Survey of Corruption of the Social Weather Stations (SWS, 2015) Filipino businessmen found BIR and BOC both have "very bad" net sincerity ratings (-57 and -69) in fighting corruption in 2009.⁷

Moreover, abuses in the grant of fiscal incentives—income tax holidays, reduction of or exemption from taxes and duties, among other enticements for investors—had reduced the possible tax take of the government. A study (Reside, 2006) found that redundant fiscal incentives—those given to investors "that would have invested anyway without them"—which were granted by the Board of Investments cost the government about P43.2 billion in foregone revenues in 2004. The Arroyo administration included the rationalization of fiscal incentives as part of its reforms to avert the fiscal crisis, though such law was not passed.

Worse, the tail end of its term saw the creation of new incentives-granting special economic and free port zones.

As tax administrators scrambled to reach collection targets, Congress passed revenue-eroding measures towards the end of the previous administration. To curb the impact of the global financial crisis on businesses and citizens, a law was passed reducing the top-bracket individual income tax rate

from 35 percent to 32 percent, exempting minimum wage earners from income taxes, and other forms of relief from individual income taxes in 2008. Other revenue-eroding measures passed from 2009 to 2010 include VAT exemption for senior citizens and the creation of new fiscal incentive-granting bodies (see Table 2). The DOF in 2010 estimated that the government lost a total of P112 billion in 2008 to 2010 due to such revenue-eroding measures.

Table 2. List of Laws with Negative Revenue Impact

Law	Year	Name
RA9337	2005	Corporate Income Tax Reduction (effective 2009)
RA9504	2008	Individual Income Tax Relief (including exemption of minimum wage earners and adjustment of tax rates and brackets)
RA9505		Personal Equity and Retirement Account
RA9511		Imposition of Franchise Tax on Power Transmission in lieu of all taxes
RA9593	2009	Tourism Incentives
RA9648		Abolition of Documentary Stamp Tax (DST) on Secondary Trading of Stocks
RA9679		Incentives under the Home Development Mutual Fund Charter
RA9728		Bataan Freeport
RA9856		Real Estate Investment Trust Incentives
RA9994	2010	VAT Exemptions of Selected Goods and Services Purchased by Senior Citizens
RA9999		Tax Deductibility of Actual Free Legal Services Rendered by the Poor
RA10001		Restructuring of DST on Life Insurance Policies and Reduction of Premium Tax on Life Insurance Policies from 5 percent to 2 percent
RA10020		Migrant Workers and Overseas Filipino Act (Abolition of DST on Overseas Filipino Workers Remittances)
RA10026		Income Tax Exemption and Condonation of Unpaid Taxes for Local Water Districts
RA10083		Creation of Special Economic and Freeport Zone in Aurora

Source: DOF, as cited in Manasan (2010)

Ballooned national debt

As revenue collections could barely keep up with the increasing requirements for spending, the fiscal deficit increased, thereby increasing the government's borrowing requirements to finance revenue shortfalls and to amortize old debts. This, in turn, increased the government's outstanding debts. The debt stock already stood at 61.3 percent of GDP as of end-2001, which further increased to 74.4 percent of GDP in 2004. The passage of new tax measures in 2004 and 2005 enabled the government to reduce the outstanding debt to 54.8 percent of GDP in 2009 (see Figure 3). While decreased by about 20 percentage points from fiscal crisis levels, the debt stock was still above the benchmark for developing countries of 40 percent of GDP.

Figure 3. NG Outstanding Debt as Percent of GDP, 1986 to 2010



All of these actions resulted in a heavy debt burden, where a huge portion of government resources was used to service the outstanding debts. Interest payments peaked at a fiscal crisis level of 36.9 percent of revenues in 2004, before being reduced to 24.8 percent in 2009 (see Figure 4) due to the passage of new revenue measures as well as an expenditure restraint. Still, towards the end of the previous administration, only three-fourths of revenues could be used for government's operations and capital outlays.

In addition to the huge outstanding debt and its heavy burden on government resources, key institutional weaknesses compromised the national government's ability to effectively monitor and counteract macroeconomic and other risks to the government's financial condition. For one, the Public Expenditure and Financial Accountability (PEFA) assessment (WB, 2010) found that the government had not undertaken debt sustainability analyses, which project debt data against various economic scenarios⁸. It also said that the monitoring of fiscal risks from government-owned and controlled corporations (GOCCs) as "inadequate overall" as the government had not prepared reports assessing the probability of GOCCs' contingent liabilities materializing into direct national government debt.

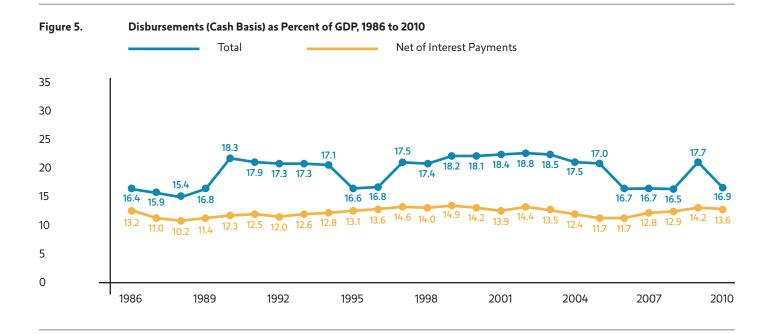
Figure 4. Interest Payments as Percent of Revenues, 1986 to 2010

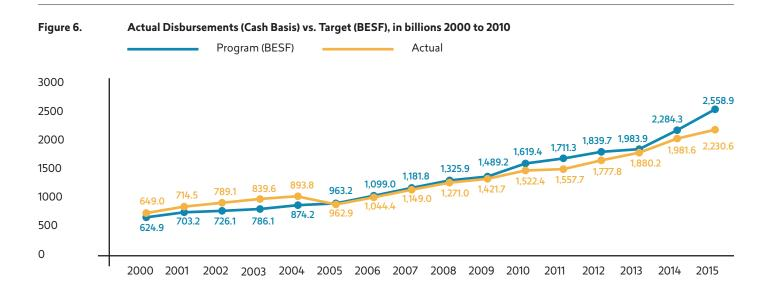


Insufficient and leakage-prone expenditures

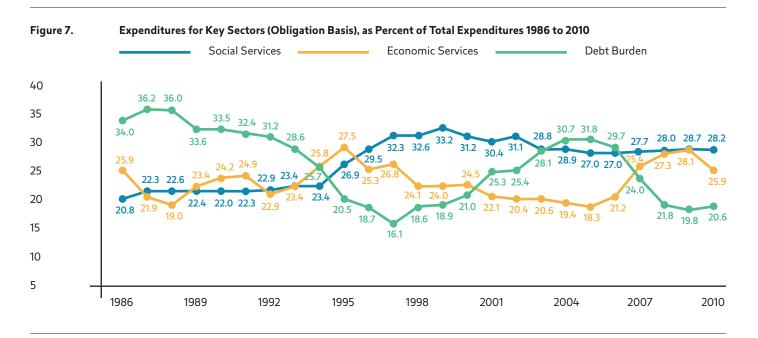
The narrow fiscal space resulting from poor revenue collections and heavy indebtedness constrained the government's ability to finance its operations and investments for development. National government disbursements from 1986 to 2010 averaged 17.2 percent of GDP annually. However, net of interest payments, expenditures averaged 13.0 percent of GDP: stated differently, an average of 4.3 percent of the GDP had to be spent annually to pay the interests on the national government's debts (see Figure 5).

Because revenue collections were persistently below target, the government needed to constrict expenditures in order to contain the fiscal deficit. As a result, the availability of funding support for key programs and projects became unpredictable, affecting the ability of the agencies to deliver much-needed services in a timely manner (see Fast and Efficient Budget Execution). Still, despite attempts to control the release of public funds, the previous administration often spent above the annual disbursement targets (see Figure 6).

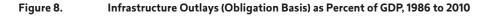


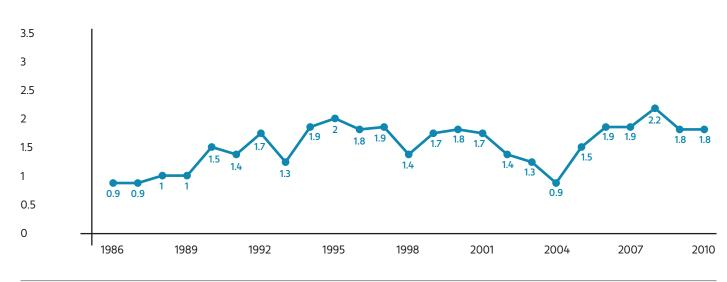


Due to fiscal constraints, spending for social services was edged out by the competing demand of servicing public debt. During the 25-year period from 1986, spending for social services only accounted for an average of 26.9 percent of total expenditures, and servicing the debt burden¹⁰ ate up an almost equal portion, at 26.5 percent. The situation was just marginally better during the Arroyo administration, where servicing the debt burden was whittled down to an average of 25.7 percent of annual expenditures, compared to 28.6 percent for social services. It must be noted that expenditures to service the debt burden surpassed those for social services in 2004, 2005, and 2006 (see Figure 7).



Moreover, the tight fiscal space severely limited the capacity of the government to invest in much-needed infrastructure to boost economic growth. Annual infrastructure spending averaged a dismal 1.5 percent of GDP from 1986 to 2010, although the outturn was slightly better at 1.6 percent of GDP annually from 2001 to 2010. Still, during the 25-year period, capital outlays never breached the 2.5-percent-of-GDP level, more so to reach the benchmark capital outlays spending of 5 percent of GDP (see Figure 8).





Further worsening the situation were fundamental weaknesses in spending systems, which, unfortunately, led to the wastage of public funds. The introduction and succeeding articles of this volume further describe these cross-cutting weaknesses that affected the government's disbursement performance and the composition of expenditures. The most noteworthy of these weaknesses included the weak link between the Philippine Development Plan and the annual Budget, which meant that the government could not optimally allocate its scarce resources on development goals (see Linking Planning and Budgeting); leakage-prone budget execution systems, including the prevalence of lump sum funds (see Budget Integrity and Accountability) as well as loopholes in the procurement process (see Procurement Reform); and the inability of the government to accurately account for and assess how public funds were spent faithfully according to the approved Budget (see Budget Integrity and Accountability). In other words, the government in the past not only found it difficult to spend within its means but also failed to spend on the right priorities and deliver measurable results in a transparent and accountable manner.

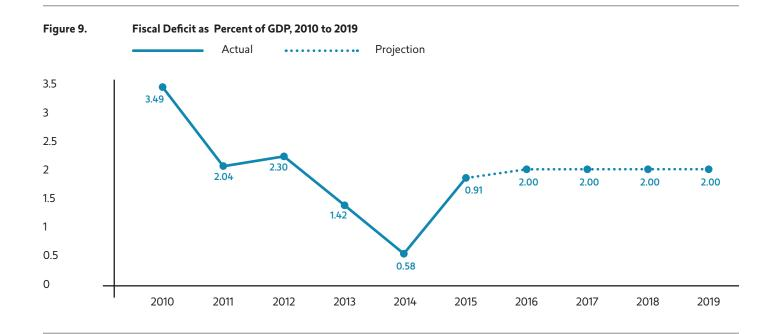
KEY REFORM INITIATIVES AND ACCOMPLISHMENTS

Fiscal Consolidation through Good Governance

"Because we put our fiscal house in order by reducing our deficit by plugging tax leakages and improving our debt metrics, our country has regained its credibility among the investment community."

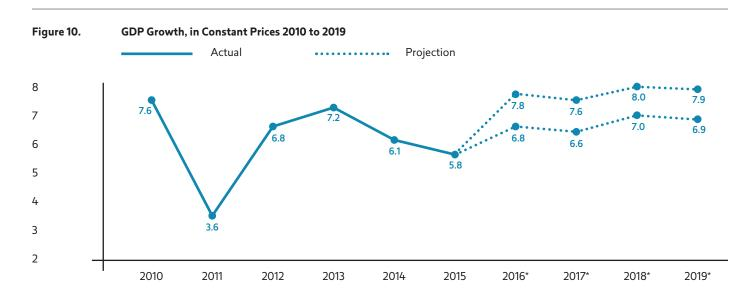
President Benigno S. Aquino III President's Budget Message 2011

In the face of a huge deficit and anemic collections, the Aquino administration committed to fiscal consolidation: its overall strategy to boost revenue collections and reduce the burden of the national debt, as well as to curb leakages in spending, in order to create a larger space for urgent public spending. After inheriting a huge deficit of 3.5 percent of GDP as of end-2010, the government, through the Development Budget Coordination Committee (DBCC), targeted to reduce the fiscal deficit to 2 percent of GDP: a threshold that the government has kept within since 2013 (see Figure 9).



From the very beginning, the government recognized that it could only finance its bold agenda for inclusive development through good governance: by purging tax and revenue collection systems of leakages, by improving its ability to manage its debt as well as to address fiscal risks, and by embracing transparency, accountability, and efficiency in public spending. As a result, the government under the Aquino administration managed to nearly double its Budget from P1.541 trillion in 2010 to P3.002 trillion in 2016. Moreover, because it exercised fiscal responsibility and deftly implemented measures to address global risks, the government was able to keep interest, inflation, and foreign exchange rates stable.

Thus, the newly restored health of the government's finances, backed by bold fiscal and financial management reforms, enabled the government to finally secure investment-grade sovereign credit ratings from all five international credit rating agencies. This fiscal health signified the newfound confidence of international investors on the country's risk profile and long-term economic viability. In turn, the newfound credibility of the government and the additional resources it gained enabled it to bring the domestic economy to newfound heights: the average annual growth of GDP from 2010 to 2015 reached 6.2 percent—the highest among other administrations¹¹ (see Figure 10).



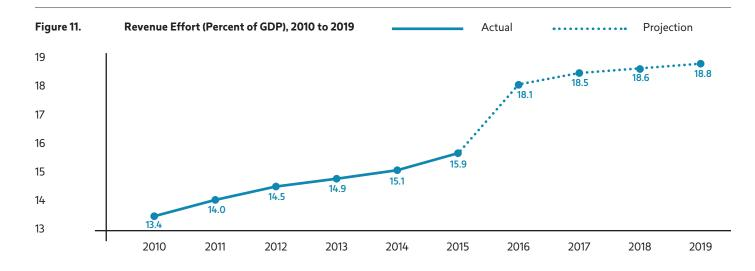
*2016-2019: These are ranges of projected growth.

Improved revenue collections

Without imposing new tax burdens on the people and businesses—except for the long-overdue reform of the sin tax regime—the government dramatically improved revenue collections: enabling it to not only reduce the fiscal deficit but also to expand available resources for urgent public spending. So far, the government improved the revenue collection effort from 13.4 percent of GDP in 2010, to as much as 15.8 percent of GDP in 2015 (see Figure 11). During the same period, revenue collections increased by a cumulative 74.6 percent, or an average of 11.8 percent annually.

To achieve tax justice, the government pursued the long-overdue Sin Tax Reform Law not only to increase revenues per se but also to ensure adequate resources for the government's Universal Healthcare Program. The Sin Tax Reform Law—heavily opposed by the tobacco lobby and other interests—generated an additional total of 358.0 billion in revenue from 2012 to present. The government also took steps to rationalize the grant of fiscal incentives—at least to bring in more transparency to those granted by the government by accounting for and publishing the amounts of tax expenditures in the annual Budget documentation.¹²

Spending Within Our Means • Fiscal Management



On the administrative side, the government, through DOF and its attached agencies, continued but intensified the RATE, RATS, and RIPS programs to bring tax evaders, smugglers, and corrupt revenue collection officials to justice. Under the RATE program, the total number of tax evasion cases filed increased to 352 as of April 2015, with total tax dues of P67.0 billion, from merely 27 as of 2010. Similarly, cases filed under the RATS program increased to 201 as of April 2015, covering a total amount of P26.0 billion, from only 27 in 2010.

Moreover, the government began the difficult process of reforming BIR and BOC by appointing honest officials to important posts, by streamlining revenue collection systems and taking other administrative measures, and by leveraging technology. In BOC, for instance, officials in key positions were reassigned, enabling the government to introduce a fresh batch

of officials to man critical posts, such as the collection-heavy ports and those involved in customs intelligence. The BIR also streamlined tax forms and procedures, introduced systems for the electronic filing of taxes, and embarked on a high-impact public advocacy campaign to encourage taxpayers to file the right taxes.

Because of the bold reform initiatives, the business community's outlook on the sincerity of the government in fighting corruption in tax administration had improved. According to the Annual Enterprise Survey on Corruption (SWS, 2015), BIR's net sincerity rating in fighting corruption improved significantly from "very bad" to a "neutral" -4 points. Considering the systemic problems at BOC, its net sincerity rating unfortunately remained in the "very bad" bandwidth, though it improved significantly from -69 in 2009 to -55 in 2014.

Table 3. PPP Projects Pipeline

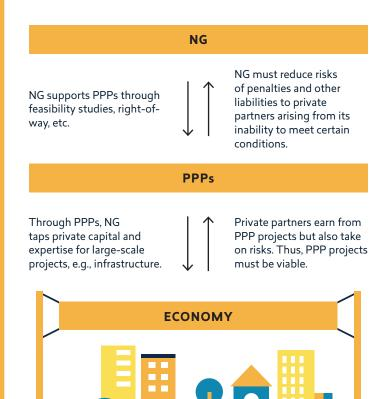
	Number of Projects	Project Cost (in billions)
Total Pipeline	51	1,424.6
Contract Awarded	12	200.5
Undergoing Bidding	15	582.0
NEDA Board Approval	5	101.9
Under Evaluation or Feasibility Study	19	540.2*
Others		·
Under BOT Law (MRT7)	1	69.3
Joint Venture (Skyway Stage 3)	1	37.4
LGU Projects	2	TBD

Source: PPP Center (2016) *Note: only

*Note: only for 2 projects; cost of 17 other projects to be determined

Public-Private Partnerships

In 2010, the Aquino administration launched the Public-Private Partnership (PPP) program "as an innovative way to address our long-standing lack of funds (Aquino, 2011)." Broadly defined, PPPs are contractual agreements between the government and a private company in the financing, design, implementation, and operation of public infrastructure and other facilities or services (PPP Center, n.d.). In essence, through PPPs, the government tapped the capital and expertise of the private sector in implementing big-ticket infrastructure and other development projects.



In practical terms, the administration's PPP program is a rebranding and revitalization of the Build-Operate-Transfer (BOT) program¹³, but with the following key improvements. First, it strengthened the governance of PPP projects. It established the PPP Center under the NEDA in 2010¹⁴ to coordinate and monitor all PPP projects. In particular, the PPP center provides technical assistance to agencies implementing PPPs; formulates policy guidelines for all PPP transactions; and manages a central database of all PPP endeavors. In 2013, the administration established the PPP Governing Board¹⁵ that serves as the overall policy-making body for all PPP-related matters.

The administration also created a fair and transparent policy and regulatory environment for PPPs, while focusing PPP endeavors on solicited projects, i.e., projects which the government identified as priority rather than by private proponents. For one, the government through

the PPP center developed a robust pipeline of PPP projects, which is composed of 51 projects as of June 20, 2016 (PPP Center, 2016). ¹⁶ Secondly, the government provided strategic support to PPP projects: from funding feasibility studies, ¹⁷ to providing budgetary support for the acquisition of right-of-way and other preparatory works for such projects. Moreover, it addressed the fiscal risks posed by PPPs, in the form of contingent liabilities that could arise from the government's financial guarantees or compensation to the private concessionaire due to the government's failure to deliver its commitments to PPP contracts. In particular, the government included a Risk Management Program of P30 billion ¹⁸ under the 2016 Budget to provide a buffer for such contingent liabilities.

So far, the government has awarded 12 PPP projects worth P200.5 billion (PPP Center, 2016) (see Table 3). This outturn compares favorably against the performance of the past three administrations combined, which completed six unsolicited PPP projects worth P16.4 billion (DBM, 2015c).

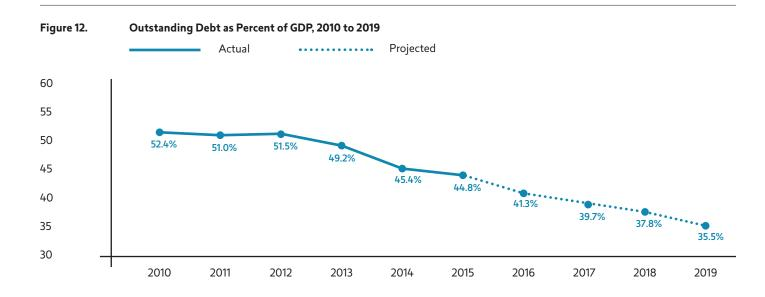
"We are not yet where we wish to be, but where we are is a far cry from where we were before, when we descended in a vicious cycle. The story of the last six years tells us that there is no magic wand involved in transforming the Philippines from the sick man of Asia to Asia's bright spot... Today, seeing how far we've come, I can say for the final time that, yes, good governance is great economics!"

Secretary Cesar V. Purisima

DEPARTMENT OF FINANCE

Reduced national debt

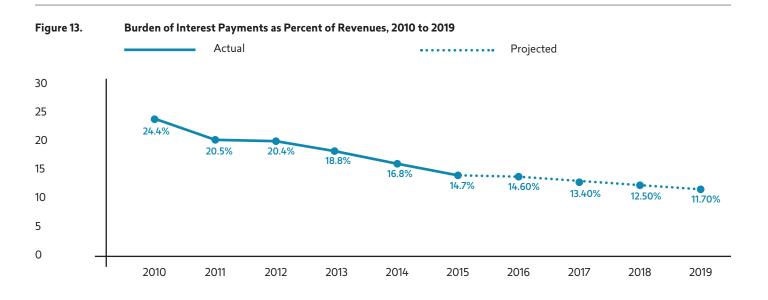
By improving revenue collections, readjusting the composition of borrowings, and reducing the risk profile of the country's debt stock, the government secured the sustainability of its debt portfolio. As of end-2015, the national government's debt stock had been reduced to 44.7 percent of GDP. Assuming that the government continued the current administration's fiscal consolidation strategy, it would be on track in reducing the debt stock to below 40 percent of GDP—the global benchmark for outstanding debt among developing countries—by 2017 (see Figure 12).



To achieve this level, the government recalibrated its liability management strategy to reduce the risks to its debt portfolio. For one, the government modified its borrowing mix to favor domestic lenders as well as peso-denominated foreign debts to minimize its exposure to foreign exchange fluctuations. The government's move to borrow more from domestic markets—at an average of 73 percent domestic and 27 percent foreign from 2010 to 2015—likewise leveraged the favorable domestic environment compared to relatively unstable international environment. As a result, the government's domestic-to-external outstanding debt ratio stood at 65:35 in 2015, from 58:42 in 2010. Moreover, the government engaged in initiatives to extend the maturity of its outstanding debts, such as the exchange of bonds from short-term to medium-term maturities. As of end-2015, only 11.1 percent of the country's debt were payable in the short- to medium-term, compared to 26.4 percent in 2010.

To better manage its cash supply and minimize unnecessary borrowing costs, the government, through the DOF-BTr, embarked on a bold move to implement a Treasury Single Account (TSA) as part of the government's PFM Reform Roadmap. The TSA serves as a unified structure of government bank accounts, which enables the Treasury to consolidate its cash resources on a daily basis, and provide timely and accurate reports on bank balances and funds movement. This reform enabled the government to have a better visibility of the government's cash supply, leverage these to pay current obligations, and thereby reduce financing expenses (see Integrated PFM System).

Through proactive debt management, the government reduced the debt burden. As of end-2015, the proportion of interest payments to total revenues was whittled down to only 14.7 percent. In the medium-term, this ratio should be further reduced to about 11.7 percent by 2019: stated differently, more than 88 percent of revenues would be available to finance the government's operations and urgent programs and projects (see Figure 13).



Stronger Fiscal Risks Management

Recognizing the glaring weaknesses in its disclosure and management of fiscal risks, the government implemented reforms to better manage contingent liabilities, the long-term sustainability of its debts, and the disclosure of macroeconomic, fiscal, and other risks. Since 2011, the DBCC has been publishing the annual Fiscal Risks Statement (FRS), which discloses macroeconomic, external, financial, and climate change risks; and discusses measures implemented by the government to mitigate these.

The government also implemented initiatives to strengthen its capacity to manage its liabilities. In 2015, the Treasury began the practice of conducting Debt Sustainability Analyses (DSA) to assess the possible paths of debt metrics over the long term. The DSA uses DBCC-approved macroeconomic assumptions to project long-term trends of the reduction of the debt stock as a proportion of GDP; and to determine how scenarios, such as the occurrence of natural disasters, affect these trends. Also, DOF started the process of inventorying and monitoring contingent liabilities, which could arise from the government's obligations in PPP projects, as well as the operations of GOCCs.

"It is very important to publish the FRS to inform the Congress, development partners, investors, and even the general public what are the implications of the risks that the government faces and what it will be doing to mitigate those risks. The FRS helps the government to prepare in advance rather than be reactive."

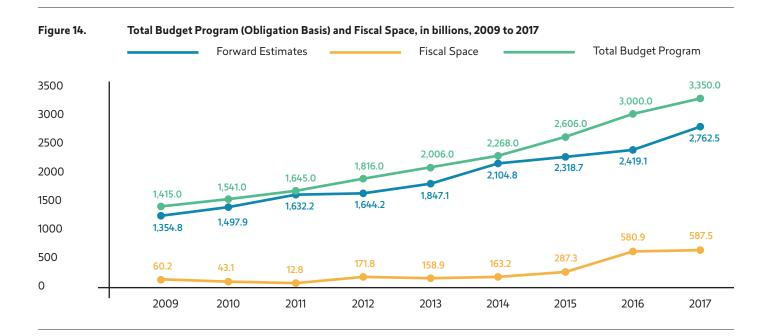
Director Rolando U. Toledo

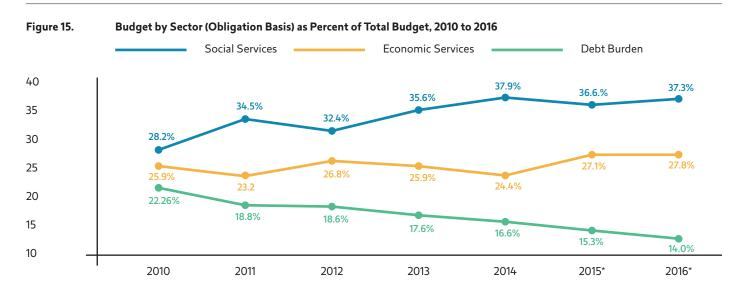
DBM FISCAL PLANNING AND REFORMS BUREAU

Wider fiscal space for public investments

Apart from doubling the Budget from 2010 to 2016 by improving revenue collections and reducing the debt burden, the government also restructured the composition of expenditures to free up a larger portion of the Budget for development spending. As a result, the fiscal space—the portion of the Budget that is available for new or expanded programs and projects—increased from a measly P42.7 billion or 2.8 percent of the Budget in 2010, to a whopping P582.7 billion or 19.4 percent of the Budget in 2016: a cumulative increase of 1,266 percent during those six fiscal years (see

Figure 14). With this larger fiscal space, the government was able to increase its investments to achieve its inclusive development agenda. From 2010 to 2014, actual spending for social services increased to an annual average of 33.7 percent of total expenditures compared to just 28.4 percent from 2001 to 2009; while the debt burden was reduced to 18.3 percent from 26.4 percent during the same period. In 2016, the share of the social services sector in the Budget has increased further to 37.3 percent, compared to the debt burden, which has decreased to 14.0 percent (see Figure 15).

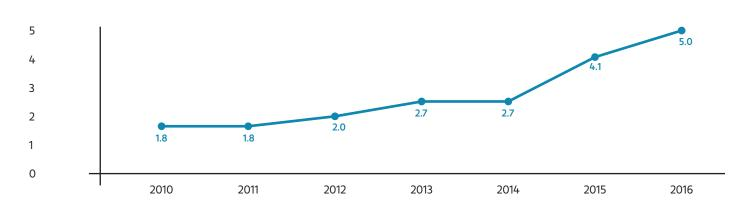




*Adjusted figures for 2015 and GAA-level figures for 2016

Moreover, the government was able to allocate the ideal 5 percent of GDP for infrastructure spending in the 2016 Budget (see Figure 16). Reforms to improve the prioritization of funds in line with the government's agenda for inclusive development (see Linking Planning and Budgeting) as well as those that tighten the link between budgeting and measurable performance (see Linking Budgeting and Results) enabled the government to dramatically reconfigure public spending.





The government also implemented bold reforms to address fundamental weaknesses in spending systems to improve efficiency, transparency, and accountability, as discussed in the latter parts of this volume. For one, the more consistent revenue intake enabled the government to loosen expenditure controls and ensure the predictability of funding for crucial programs and projects. At the same time, it rationalized the budget execution process through these reforms, such as the GAA-as-Release Document (see Fast and Efficient Budget Execution). Second, the government curbed leakages in spending systems by revamping the ineffective and inefficient programs, the reduction of lump sum funds (see Budget Integrity and Accountability), and the increase of transparency (see Fiscal Transparency) and citizen's participation (see Citizen's Participation in the Budget Process) in budgeting and management. The government also implemented initiatives to strengthen budget integrity and accountability: in addition to the reduction of lump sum funds, it consistently passed the Budget on time and, in recent times, rationalized the parameters for the use of the President's power over savings.

Unfortunately, actual national government disbursements consistently fell below target from 2011 to 2015 (see Figure 17). While this trend indicated that the capacity of government to utilize public funds was not able to catch up with the larger resources made available due to fiscal reforms, two trends must be noted for indicating positive trends. First, the gap between actual spending and the target was reduced from 9.0 percent in 2011 to 5.2 percent in 2013 due to the implementation of the Disbursement Acceleration Program (DAP) (see The Aftermath of DAP); but it widened anew to 13.3 percent in 2014 in the aftermath of the Supreme Court decision on this program. However, it is noteworthy that the gap between actual spending and target in 2015 was narrowed slightly to 12.8 percent, indicating that interventions introduced during the second half of the Aquino administration have begun to improve the ability of the agencies to absorb larger resources.

Second, national government disbursements as a proportion of GDP were reduced to an annual average of 16.3 percent from 2011 to 2015 from 17.4 percent of GDP from 2001 to 2010. However, if interest payments were netted out, then public spending from 2011 to 2014 slightly improved to 13.6 percent of GDP from 13.1 percent of GDP from 2001 to 2010. This condition indicated that while total disbursements as a proportion of the economy decreased, the proportion of disbursements that actually contributed more to economic growth had widened: 83.4 percent from 2011 to 2015, compared to 75.1 percent from 2001 to 2010.

Fiscal Management • Spending Within Our Means • Fiscal Management

Reforming GOCCs

In 2010, the administration pursued reforms in the governance of GOCCs to ensure that their financial and operational independence is balanced with greater public accountability. Triggered by the grant of excessive bonuses and other compensation to officials and employees of certain GOCCs, the administration's reform efforts in the government corporate sector began by suspending the grant of such bonuses and rationalizing the compensation framework in GOCCs. In recent times, the administration has established the Compensation and Position Classification System for GOCCs (see Compensation Reform).

NG

The NG supports some GOCCs through subsidies and capital infusion.



The GOCCs contribute to NG by remitting dividends, but could also add to its financial burdens.

GOCCs

The GOCCs serve socioeconomic purposes, e.g., health insurance. The GOCCs earn from business-type activities.



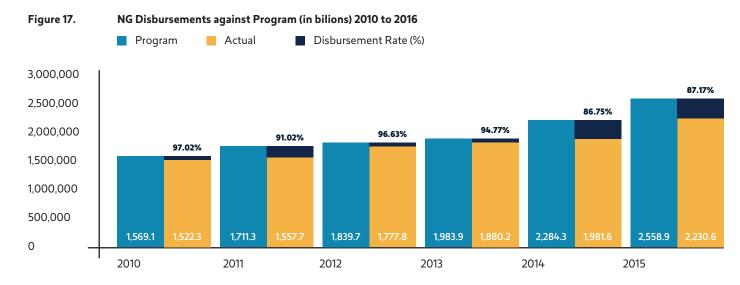
"We should gradually wean GOCCs from being dependent on financial support from the national government. Eventually, DBM should concentrate on budget and management, providing support to a GOCC only when it is tasked by the national government to implement a program that will benefit the wider population."

Director Lorenzo C. Drapete

DBM BUDGET AND MANAGEMENT BUREAU FOR GOOD GOVERNANCE SECTOR

In 2011, Congress passed the GOCC Governance Act which, among others, established the Governance Commission for GOCCs (GCG): the "central advisory, monitoring, and oversight body with the authority to implement and coordinate policies".²⁰ The GCG has so far pursued the rationalization of the GOCC sector. In particular, it has so far pushed for the abolition of 22 GOCCs for having duplicating functions, are no longer costefficient or achieving their respective objectives, or whose functions are better carried by the private sector; while 14 more GOCCs are being studied for abolition, privatization, or merger (GCG, 2015). Among those abolished GOCCs were those that had been implicated in the pork barrel scam of 2007 to 2009 (see The End of Pork As We Know It). Meanwhile, 25 GOCCs were declared nonoperational (GCG, 2016).

The national government also focused its budgetary support to GOCCs on subsidies that directly supported priority programs and projects, rather than just bankrolling the latter's day-to-day operations. From 2011 to 2015, total subsidies, equity infusion, and net lending to GOCCs reached P369.3 billion or 4.8 percent of total expenditures.²¹ Though such amount is a larger proportion than 2.2 percent from 2001 to 2010, notable were the significant increases in subsidies for health insurance subsidies, socialized housing, and sitio electrification. On the other side of the coin. GOCCs have so far remitted a total of P164.3 billion in dividends to the Treasury during the administration—P40.2 billion in May 2016 compared to a mere P84.2 billion from 2001 to 2010 (Aquino, 2016).



CHALLENGES AND NEXT STEPS

Is Fiscal Consolidation Enough to Support Inclusive Development?

"The improved fiscal situation enabled us to grow expenditures and implement PFM Reforms: things that had remained elusive and uncertain in the past. Episodes of fiscal crises had taught us how important revenue predictability and fiscal sustainability were to a stable economy and to providing the more activist government spending program needed to fuel growth. Those changes, as well as the active use of the Zero-Based Budgeting, the Medium-Term Expenditure Framework, and the Two-Tier Budgeting Approach, were instrumental in enabling a wider fiscal space and channelling that for programs and projects for poverty reduction and economic growth.

With the continuous improvement of tax and non-tax revenues and the reduction of the debt burden, we could afford to undertake a much larger expenditure effort. We were also able to improve the predictability of funding to agencies through the GAA-as-Release Document and other reforms. However, we have to continue decisively addressing the poor absorptive capacity of the agencies, especially for growth-inducing infrastructure."

Undersecretary Laura B. Pascua

DBM BUDGET POLICY AND STRATEGY GROUP

Good governance reforms implemented during the past six years ensured that the new administration would inherit a healthier Treasury and a wider fiscal space to sustain the country's momentum toward achieving inclusive development. However, it must be acknowledged that below-target disbursements had been a key factor as to why the deficit reached 0.9 percent of GDP in 2016 or just about half of the deficit target; and why GDP growth, though stronger than those of neighboring countries, had fallen below expectations.

To boost economic growth, the next administration should further improve the pace of public spending, especially on infrastructure, while at the same time maintain an appropriate balance between revenues and expenditures. In other words, sustaining the path to fiscal consolidation, or to take a different direction, would be contingent upon the next administration.

At present, there are currently no formal fiscal rules that require the government to meet medium-term fiscal targets, or at the very least a legal mandate for the Executive to report to Congress any deviation from such targets. Such mandate could have been set in place by the proposed Public Financial Accountability Act, which had remained pending in Congress.

Moreover, the tail end of the administration was marked by Congress' attempts to enact measures that erode revenues (e.g., the justifiable clamor to reduce individual income tax rates) or increase financial burdens (e.g., the rejected proposal to increase Social Security System pensions). Long-term fiscal sustainability which supports inclusive growth would depend largely on the strength of the government's fiscal policy regime as well as its capacity to implement the same—especially on expenditures, considering the spate of slow-spending in recent times (see Fast and Efficient Budget Execution).

Revenue collections

The DOF projects the revenue effort to increase to 18.0 percent of GDP by 2019 (see Chart 11): closer to the prevailing performance of Thailand (about 17-18 percent), Malaysia (about 20-21 percent) and Vietnam (about 21-22 percent). This projection assumes, however, not only that the tax regime remains the same but also that revenue reform measures are sustained.

Toward the closing of the 16th Congress, important revenue reform measures had been enacted: the Tax Incentives Management and Transparency Act (R.A. No. 10708); and the Customs Modernization and Tariff Act (R.A. No. 10863). However, other reform measures, most notably the long-overdue Fiscal Incentives Rationalization bill, had not yet been passed. Meanwhile, legislators and stakeholders had pushed for the reform of the income tax regime with the noble intention of reducing the tax burdens of middle-income employees and making the country more attractive to investors through lower corporate tax rates.

The DOF estimates that pending legislative bills have a potential revenue impact and additional budgetary burden of about P370 billion to P488 billion, equivalent to 2.4 percent to 3.2 percent of GDP (2016).

Efforts to reform the income tax regime should be pursued in a manner that does not deteriorate the overall revenue effort. Thus, DOF under the Aquino administration, after a series of studies, proposed to the new administration a package of tax reforms that reduce corporate and individual income taxes from 30 percent and 32 percent (top bracket), respectively, to 25 percent. Such package of fiscal reform measures seek to compensate for potential revenue losses by, among others, expanding the VAT base and increasing the VAT rate from 12 percent to 14 percent (DOF, 2016) (see box).

The new administration may also continue and expand revenue administration reforms: those that leverage technology to ease tax filing and collection processes; and those that revamp the tax collection agencies. Among the tax administration reform measures being sought by DOF are the lifting of bank secrecy for tax evaders and making tax evasion as a predicate crime to money laundering: at present, the Philippines is one of only three countries in the world where tax administration cannot access bank transactions of tax evaders; and one of only two where tax evasion is not a predicate crime to money laundering (DOF, 2016).

The DOF-Proposed "Holistic, Equitable, and Revenue-Positive" Tax Reform

- Income tax reform that will exempt 11 million wage earners from paying taxes, lower personal and corporate income tax rates from the ceilings of 32 percent and 30 percent, to 25 percent (-P158 to -P222 billion)
- Rationalize fiscal incentives (at least +P5 billion)
- Expand VAT base by removing exemptions and increasing the rate from 12 percent to 14 percent (+P80 billion and +P82 billion)
- Index oil excise taxes to inflation (+P132 billion)
- Bank secrecy and anti-money laundering reform, as cornerstone to tax administration reform (+87.5 billion to +P210 billion)
- Improve organizational capacity of BIR and BOC $\,$
- Also: sustain Sin Tax Reform Act of 2012

Liability and fiscal risks management

If the fiscal policies and liability management strategies of the current administration were sustained by its successor, then the national debt stock would decrease to below 40 percent of GDP by 2017 (see Figure 12); and the portion of revenues allocated to paying interest on such debts would likewise decrease to 13.4 percent by the same year (see Figure 13). However, apart from the possibility of revenue-eroding measures being passed, the government faces other key risks to achieving the medium-term goal of bringing the national outstanding debt below the global benchmark.

For one, based on the latest debt sustainability analysis conducted by BTr (DBCC, 2016), the debt-to-GDP ratio is expected to continue on a downward trend to a little over 30 percent in 2024. A large disaster, however, may raise this long-term projection to 36.4 percent, although the downward trend will be sustained. It is also noteworthy that government debts and interest payments are sensitive to external shocks: for instance, the projected fiscal deficit of P308.7 billion in 2016 could increase by P4.2 billion if the 180-day London Interbank Offered Rate increases by a percentage point.

It is thus incumbent on the new administration to not only sustain current fiscal policies and protect revenues from further erosion, but also to be vigilant against negative externalities—particularly, climate risks and international market shocks—that could increase the debt stock and the debt burden on the Budget.

Another key risk to the sustainability of the government's outstanding debt position are contingent liabilities from, among others, PPPs and GOCCs. In the face of these risks, it is incumbent on the next administration to at least sustain the practice of publishing the annual FRS—and to improve its timeliness in order to aid policymakers in managing fiscal risks—as well as initiatives to strengthen the capacity of the Treasury and DBCC in general to monitor and manage fiscal risks.

Expenditure management

While the National Expenditure Program (NEP) has doubled from 2010 to 2016 and the predictability of funds has dramatically improved due to better revenue collections, the capacity of the government agencies to utilize fully the larger Budget would still require much improvement. As noted in the previous discussion, the gap between actual expenditures and target in 2014 and 2015 remained wide. In particular, actual infrastructure outlays in 2014 only reached 2.7 percent of GDP against the target of 3.4 percent of GDP: while a historic record, the shortfall against target puts into question the capacity of key government agencies to utilize increased resources for much-needed infrastructure.

Only by sustaining public financial management reforms can the government sustain GDP growth and poverty reduction. The following sections of this volume describe the specific reforms that should be sustained by the new administration in order for the government to spend on the right priorities and with measurable results in a sustainable manner. Perhaps the most urgent among these PEM reforms include: the consolidation of reforms that more tightly link expenditure plans with development needs and the agencies' delivery capacity via the Two-Tier Budgeting Approach; the escalation of efforts to strengthen the capacity of the agencies to deliver programs and projects, apart from the continuation of reforms that streamline budget execution and procurement processes; and the improvement of budget integrity and accountability systems to truly assure citizens that the annual Budget is implemented faithfully as planned.

"The stable outlook balances the Philippines' strong external position, which features its rising foreign exchange reserves and low external debt, against its low income and developing institutional and governance framework over the next 18 months.

We may raise the ratings if continued fiscal improvements under the new administration boost investment and economic growth prospects, or if changes in governance and the policy environment lead us to a better assessment of institutional and governance effectiveness.

We may lower the ratings if, under the new administration, the reform agenda stalls or if there is a reversal of the recent gains in the Philippines' fiscal or external positions."

S&P Global Ratings (formerly Standard & Poor's Ratings Services)
ON THE STABLE OUTLOOK ON THE PHILIPPINES' SOVEREIGN INVESTMENT GRADE RATING (2016)

NOTES

- ¹ Diokno (2010) said that the Ramos administration pursued the CTRP to further build on the improved tax effort from 1986 to 1997. Unfortunately, "what came out of Congress was a watered-down version of the original 1997 CTRP program" particularly the failure to pass measures that rationalize fiscal incentives and broaden the base for value-added taxes. These and other factors had progressively deteriorated the tax collection effort since 1997.
- ² The Expanded VAT law (R.A. No. 9337) also increased the corporate income tax rate to 35 percent until 2008.
- ³ RA No. 9334.
- ⁴ Using the exchange rate of \$1 = P45
- ⁵ Underreporting of the value or types of shipments being imported or exported in order to reduce tax and tariff payments.
- ⁶ RA No. 9335
- ⁷ In 2009, apart from BIR and BOC, the Department of Public Works and Highways (DPWH) also had a "very bad" net sincerity rating of -65 in fighting corruption.
- ⁸ The PEFA assigned a score of "D" on the sub-indicator on the scope and frequency of debt sustainability analyses as none had been undertaken in the last three years.
- ⁹ The PEFA assigned a score of "C" on the sub-indicator on the extent of central government monitoring of autonomous government agencies and public enterprises because of the failure to conduct a valuation of contingent liabilities and analysis of risks from GOCCs.
- ¹⁰ Henceforth, "debt burden" refers to the portion of national government expenditures allocated for interest payments to service current debts and net lending to GOCCs to service their debts.
- Average real GDP growth during post-EDSA presidencies: C. Aquino (1986-1991) 3.9 percent; Ramos (1992-1997) 3.8 percent; Estrada (1998-2000) 2.3 percent; Arroyo (2001-2009) 4.5 percent.
- ¹² A new table in the Budget of Expenditures and Sources of Financing (BESF), introduced since the 2015 Proposed Budget, discloses the amount of tax expenditures from fiscal incentives granted by incentivesgiving government agencies such as the Philippine Economic Zone Authority.
- ¹³ The BOT Law (R.A. No. 6857) was enacted in 1990 and amended in 1993 (R.A. No. 7718) to provide a mandate to authorize the government to tap the private sector in financing, constructing, operating, and maintaining infrastructure projects.
- ¹⁴ Executive Order (E.O.) No. 8 s. 2010 renames and reorganizes the BOT Center, transferring it to the NEDA from the Department of Trade and Industry (DTI).
- ¹⁵ E.O. No. 136 s. 2013, an amendment to E.O. No. 8, creates such Governing Board that is composed of the Secretary of Socio-Economic Planning as chairperson, the Secretary of Finance as vice chairperson, and the Secretaries of Budget and Management, Justice, Trade and Industry, the Executive Secretary, and the private sector co-chairman of the National Competitiveness Council as members.
- ¹⁶ PPP Projects whose proponents are national government agencies. In addition, the pipeline includes two projects of local government units (LGUs), a project under the BOT Law (MRT Line 7 Project), and a project under joint venture agreement (Metro Manila Skyway Stage 3 Project).
- ¹⁷ Through the Project Development and Monitoring Facility, a revolving fund managed by the PPP Center for the preparation of business case, pre-feasibility and feasibility studies, and tender documents of PPP programs and projects; as well as support from the Budget.
- ¹⁸ Under the Unprogrammed Fund as standby appropriations (see Budget Integrity and Accountability)
- ¹⁹ E.O. No. 7 s. 2010 directed the rationalization of the compensation

and position classification system in GOCCs and GFIs, created a Task Force on Corporate Compensation (TFCC) pending the creation of the GCG; and suspended all allowances, bonuses, and incentives for GOCC directors or trustees until end-2010; among others. The suspension of the said benefits of directors and trustees was extended to January 31, 2011 by E.O. No. 19 s. 2010. E.O. No. 24 s. 2011 eventually established a rationalized compensation framework for board directors and trustees of GOCCs.

- $^{\rm 20}$ R.A. No. 10149, the "GOCC Governance Act of 2011"
- ²¹ Based on the Treasury's data from its Cash Operations Reports. Without net lending, total support to GOCCs reaches 1.7 percent of total expenditures for 2001 to 2009, and 3.9 percent in 2011 to 2016.

INSIGHT FROM A DBM JUNIOR LEADER

ZBB: The Art of Letting Go

We will stop the wasteful use of government funds. We will eradicate projects that are wrong." President Benigno Aquino III could not have said it more clearly, when he introduced Zero-Based Budgeting (ZBB) in his first State of the Nation Address in 2010.

ZBB is not the "business-as-usual" or traditional incremental budgeting. Incremental budgeting is based on the agency's historical budget, adjusted for non-recurring and terminated projects and for certain parameter changes (e.g., foreign exchange rates and inflation). Through ZBB, every expenditure and program/activity/project (P/A/P) should be justified before it is funded, which is how we should be spending taxpayers' hard-earned money. ZBB does not include by default the budgetary items in the prior or current year's budget. With ZBB, government programs are revisited to check their relevance to national priorities and strategic plan, as well as to the agency's mandate. In ZBB, the funds are allocated based on the need and performance, as well as on the relevance, impact, and sustainability of a P/A/P.

However, as with all things new and unfamiliar, reforms can lead to resistance on the part of the agency, since these will mean drastic changes in the budget. No one wants to be shaken out of one's comfort zone without justifiable reason and sufficient basis. Hence, we employed the services of the Philippine Institute for Development Studies to obtain an objective, scientific, and apolitical perspective in assessing issues in funding and implementing the existing P/A/Ps, with a stronger focus on evaluating the more "problematic" ones.

For example, in the case of the Agricultural Competitiveness Enhancement Fund (ACEF), we were prompted to come up with our own findings and evaluation based on the results of the study. This effort led us to suggest necessary changes in the budget levels (up to the extent of proposing a zero budget for loans) and in implementation mechanisms, to be embedded in the special provisions.

By Maria Cecilia Socorro M. Abogado¹

What made ZBB distinctively challenging was that it resulted in a kind of "role reversal" between DBM and the implementing agencies. Untowardly, DBM was put on the defensive. The assumption was that the implementing agencies knew more than we did about the operational or technical aspect of their own programs, as well as their own organizational mandate and how the two (programs and mandate) correlate. Hence, our decisions, including our technical know-how and credibility, were sometimes questioned.

The agencies and the program beneficiaries had also become accustomed, if not dependent, on how things were being done. The use of the ZBB then led to frustration in both parties, especially when this resulted in the suspension of certain programs or fund releases. Sometimes we also had to face irate agency officials and emotional program beneficiaries during meetings or their unannounced visits to our office to question what they would claim as "budget cuts." Moreover, some of the issues raised in ZBB studies, specifically those of the ACEF, were legal in nature. Hence, at times, we had to ask our Legal Service to accompany us in meetings where discussions could easily turn into "heated" debates on how the laws and the corresponding implementing rules and regulations should be interpreted.

Amidst these and other challenges, however, ZBB was worth all that I had experienced. At the end of the day, I believe that in mustering enough courage to stand up for what is right, I have influenced others to think out of the box and beyond practices they have been so used to which were no longer effective and relevant. I guess, in my own way, I have shared with them some lessons on the art of letting go, in the name of efficiency, transparency, and accountability.

39

¹ As of this publication, Abogado is a Supervising Budget and Management Specialist of the Budget and Management Bureau for Food Security, Ecological Protection, and Climate Change Management Sector.

HOW WE FREED UP MORE RESOURCES FOR DEVELOPMENT Through bold revenue, debt, and expenditure management reforms, the government improved its ability to finance its agenda for inclusive development. Since 2010, it had improved revenue collections and reduced the need to borrow, as well as ensured efficient use of resources generated and with maximum impact on the people. These gains were achieved through the collective work of DBM, DOF, NEDA, and the Office of the President as the DBCC, with the support of the Bankgo Sentral ng Pilipinas (BSP).

Outstanding Debt of the National Government

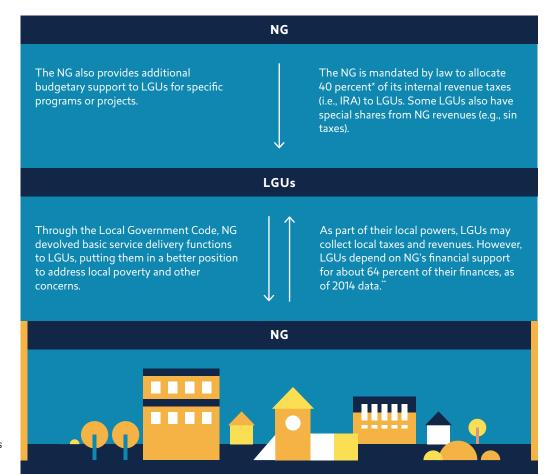
To reduce the burden of servicing debts and improve the long-term stability of the country's debt portfolio, the government borrowed more from the domestic market, extended the maturity of outstanding debts, and reduced risks associated with foreign-denominated debt by converting dollar-denominated debts into pesos. As a result, the government had reduced the debt stock from 68.5 percent of the GDP in 2005 to 44.7 percent in 2015–paving the way for the next administration to bring the debt stock below 40 percent of the GDP possibly by its second year in office.



MEANINGFUL DEVOLUTION

IN A NUTSHELL

- The local government units (LGUs) are in a position to know their constituents' unique development needs and deliver local services better than the national government.
- However, more than two decades since the Local Government Code has been enacted, the LGUs are still heavily reliant on fund transfers from the national government and their financial management systems remain underdeveloped.
- The administration implemented reforms to empower the LGUs so they could take on more of the national government's service delivery functions:
- It built on the previous reform efforts and introduced the LGU PFM Program to strengthen the capacity of the LGUs in financial stewardship.
- It implemented the Bottom-up Budgeting and other mechanisms to incentivize the LGUs to become more transparent, participative, and accountable.
- These reforms for meaningful devolution support the moves to further decentralize the government and empower the LGUs to become effective partners in development.



*Local Government Code of 1991 **2014 DOF-Bureau of Local Government Finance statements of receipts and expenditures of LGUs Because they are on the ground, the LGUs are in the best position to know the development needs of their localities and to deploy resources to meet those needs.

Scholarly work in the past half-century has established that devolving the mobilization of resources and delivery of services from the national government to LGUs improves the allocation of resources. For one, the LGUs are able to adapt public services to the unique needs of their constituents, as opposed to the national government's tendency to provide "one size fits all" solutions. Individuals may also move to local jurisdictions that provide public services according to their "tastes." Moreover, the LGUs compete with one another, thereby creating "pressure" to deliver public services efficiently. Lastly, decentralization motivates the LGUs to innovate and "adopt new approaches to public policy (Oates, 2006)."

Several conditions must be met for fiscal decentralization to enable the optimal delivery of services to specific localities. The LGUs' accountabilities for managing public resources—through expenditure responsibilities, allocation of sources of revenue, inter-governmental transfers, and borrowings—must be clearly defined. "Without appropriate fiscal empowerment, the autonomy of sub-national governments cannot be substantiated and, in this way, the full potential of decentralization cannot be realized (Feruglio and Anderson, 2008)." Likewise, the LGUs must have ample capacity to fulfil their devolved fiscal management roles: from the effective collection of local revenues to the efficient utilization of funds for the delivery of services, and accurate accounting and reporting of their financial transactions.

Therefore, in order to become effective agents of development in their respective jurisdictions, the LGUs must have sufficient resources to deliver tailor-fit services to their constituents and must have the capacity in effectively deploying such resources.

TWENTY-FIVE YEARS SINCE THE LOCAL GOVERNMENT CODE

The Philippines' Incomplete Decentralization Project

"It is hereby declared the policy of the State that the territorial and political subdivisions of the State shall enjoy genuine and meaningful local autonomy to enable them to attain their fullest development as self-reliant communities and make them more effective partners in the attainment of national goals."

The Local Government Code of 1991
SECTION 2 (A), "DECLARATION OF POLICY"

Almost 25 years ago, the Local Government Code (LGC)² was enacted to empower the LGUs to become effective instruments of local and national development.

The code devolved a number of national government mandates to the LGUs, particularly by giving them the authority to expand certain sources of revenue, such as real estate taxes and business-type income, and design their local budgets according to their local development objectives. Likewise, the delivery of local services, including local infrastructure, primary healthcare, and solid waste disposal, were assigned to the LGUs. The LGC likewise increased the share of the LGUs in the national internal revenue taxes—the Internal Revenue Allotment (IRA)—from 20 to 40 percent to provide them with the resources as a means to absorb the service delivery functions that have been devolved

from the national government.³ The code also enshrined the participation of civil society and non-government organizations as active partners of the LGUs.

However, despite the powers, opportunities, and resources at the disposal of the LGUs, their financial sustainability has remained a challenge. Data from the DOF-Bureau of Local Government Finance (BLGF) for 2009 show that provincial and municipal governments have remained highly dependent on the IRA and other shares from national revenues. On the average, provinces and municipalities are dependent on their shares in the national taxes at 79 percent and 80 percent, respectively, of their operating income, though cities have a lower dependence rate at 46 percent. This state of affairs is far from the vision of the LGC, i.e., for the LGUs to become self-reliant.

Spending Within Our Means • Meaningful Devolution

The national government undertook efforts to improve local fiscal management by strengthening its own oversight. The Department of the Interior and Local Government (DILG) introduced the Local Government Performance Management System (LGPMS), although its coverage for local government finance has been limited. Acknowledging the fragmented structure of the oversight function of the national government on local PFM, DILG, NEDA, DBM, and DOF in 2007 jointly issued guidelines⁴ to harmonize local planning, investment programming, revenue administration, budgeting, and expenditure management. The said guidelines strengthened the interface between the LGUs and the national government agencies. Complementing this move, DBM updated the Budget Operations Manual (BOM) for LGUs in 2008 to inform the LGUs on new budgeting tools. make account classifications consistent with the National Government Accounting System (NGAS), clarify vertical linkages among the various levels of the LGUs, and introduce

the guidelines on citizens' participation in local budgeting. In 2007, DBM, with technical assistance from the European Commission, carried out the LGU PFM Phase 1 Project⁵ after realizing that no comprehensive and standard assessment on LGU financial management had been undertaken.

The IRA and other mandatory shares of the LGUs may be insufficient after all to cover their broadened mandate for service delivery under the LGC. However, additional financial support of the national government for the LGUs should be done through clear, rules-based mechanisms that are hinged on measurable criteria, rather than through political patronage. This principle was recognized by the DBCC in 2009 when it approved a Performance-Based Incentive Policy to rationalize the national government's transfers to LGUs and focus these transfers as incentives to improve local governance and service delivery (DILG, 2011).

LGUS AS STEWARDS OF PUBLIC FUNDS AND AGENTS OF DEVELOPMENT

Recent Reforms to Strengthen and Incentivize LGU PFM

"This is an opportunity to push our agenda for meaningful devolution. Our local governance and financial stewardship initiatives... have been boosting the LGUs' ability to absorb more funds and deliver basic social and economic services—those that are currently undertaken by the national government, even if these appropriately fall under the mandate of LGUs under the (LGC)."

President Benigno S. Aquino IIIPresident's Budget Message 2011

The Aquino administration sought to bring fresh momentum to the stalled devolution project through various reforms. A primary stream of such reforms is the comprehensive LGU PFM Reform Roadmap aimed at strengthening the capacity of the LGUs for financial stewardship. The development of such a roadmap entailed the difficult yet necessary task of assessing the strength of LGUs' PFM systems. The administration also introduced mechanisms that gave the LGUs incentives for implementing transparent, accountable, and participative PFM.

Setting the baseline of LGU PFM performance

The implementation of the PFM Improvement component of the EU-funded LGU PFM Project Phase 1 paved the way for the development of the LGU PFM Assessment Tool (PFMAT). Issued in 2012,⁶ the PFMAT is a self-assessment, evidence-based instrument that describes the characteristics of an open and orderly PFM system. A diagnostic tool, it established indicators that measure the seven critical dimensions of performance of LGU PFM (see box). The tool allows the LGUs to identify the strengths and weaknesses in their PFM systems as basis for improvement measures through their respective PFM Improvement Plans (PFMIPs).

The Dimensions of an Open and Orderly LGU PFM

- Policy-based Budgeting assesses the level of consideration or due regard given to government policy, including local development plans, when preparing the LGU's budget
- 2. Comprehensiveness and Transparency measures the completeness of information presented in the LGU's budget and the accessibility of fiscal information to the public
- Credibility of the Budget evaluates whether or not the budget– including revenue and expenditure forecasts—is realistic and is implemented as intended
- 4. Predictability and Control in Budget Execution determines if the LGU's budget is implemented in an orderly and predictable manner, with sufficient controls against wastage
- Accounting, Recording, and Reporting measures the adequacy of records and information produced, maintained; and disseminated for control, management, and reporting
- Internal and External Audit examines the arrangements for scrutiny of public finances and follow-up by the local chief executive and/or the local legislative council (Sanggunian)
- Citizens' Participation measures how LGUs enable Civil Society Organizations (CSOs) as partners in the formulation, monitoring, evaluation, and improvement of the local budget

Table 1:

The PFMAT was patterned after the PEFA Framework but with the additional dimension on citizens' participation. As an evidence-based instrument, the PFMAT was used by the LGUs in assessing their PFM systems using quantitative indicators. The PFMAT uses a five-point scale from 0 (lowest) to 4 (highest). An electronic version of the PFMAT was issued and used by the LGUs in 2013.

Baseline data from the results of PFM assessments undertaken in 2012 by 550 LGUs covered by the pilot run of Bottom-up Budgeting (BuB) established that the elements of an open and orderly PFM system in LGUs were not complete, although "what exists are fully operational." The LGUs covered by the assessment garnered an overall mean score of 2.34 out of the possible highest score of 4 across all the dimensions of the PFMAT (see Table 1). Scoring the lowest—below the overall mean score—were policy-based budgeting; accounting, recording, and reporting; and internal and external audit (LGU PFM 2 Project, 2015).

As of mid-2015, the PFMAT has been rolled out to 95 percent of LGUs, and 53 percent of LGUs have met the PFM benchmarks, or at least an average score of 2.34 (GGAC, 2015). The assessment results using the PFMAT has become one of the conditions for an LGU to avail of funding support under the BuB.

Baseline LGU PFM Performance: Mean Scores of 550 LGUs

Critical Dimensions of PFM System	Score	Assessment Highlights
Policy-based budgeting	1.70	weak alignment of local development plans & local budgets local economic enterprises not self-reliant
Comprehensiveness & transparency	2.99	highest mean rating, though poor compliance with disclosure requirements
Credibility of the budget	2.85	• revenue forecasts less reliable as revenue codes & market values were outdated
Predictability & control	2.36	 weak tax enhancement, especially real property taxes poor cash flow forecasting weak procurement practices
Accounting, recording, & reporting	2.26	poor practices in reconciling bank accounts & liquidating cash advances
Internal & external audit	1.24	internal audit units not created low settlement of COA disallowances
Citizen's participation	2.82	CSO accreditation is strong but degree of CSO participation is low

Spending Within Our Means • Meaningful Devolution

Meaningful Devolution • Spending Within Our Means

A comprehensive roadmap for the reform of LGUs up to 2022

In 2012, the government (DOF-BLGF, DILG, and NEDA), with the support of the European Union, commenced Phase 2 of the LGU PFM Project. Through this phase, a rapid assessment of the state of the LGUs' PFM was conducted using the results of the PFM assessment of the 550 LGUs in 2012. A series of consultations with LGU officials was held to validate the results. These inputs were used in developing the LGU PFM Reform Roadmap, which was issued in 2015.8

"When we were starting with the implementation of LGU PFM 2 Project, there was no strategic plan for LGU PFM reform, the improvement measures being implemented at that time were introduced separately and at times in an overlapping manner by the national government agencies, among other fundamental issues. Now, after rolling out the LGU PFM Reform Roadmap and Implementation Strategy, we have identified the various structures, systems, and tools to assist LGUs in strengthening their PFM systems and enticing CSO participation in the local budget process."

Director Julian Ll. Pacificador, Jr. DBM REGIONAL OFFICE IV-A

The LGU PFM Reform Roadmap seeks to address two key PFM issues that beset the LGUs: the perennial challenge of attaining fiscal sustainability and sound expenditure management; and the weak LGU PFM systems, which are partly due to poor coordination between the LGUs and the oversight agencies, as well as among the oversight agencies themselves. The roadmap, thus, guides the LGUs in strengthening their PFM systems and assists the national government oversight agencies to enhance their support for the PFM reforms implemented by the LGUs. It also seeks to help development partners identify possible entry points to provide support for the LGU PFM reform efforts in the country.

The roadmap groups reform interventions into four clusters (see box) and outlines the policy tools or interventions that address the issues identified by stakeholders. The roadmap also outlines the targeted outcomes at the end of three years for three successive terms (i.e., 2016, 2019, and 2022) and the indicators to measure the extent of accomplishment of these outcomes. The roadmap is accompanied by an Implementation Strategy to provide the specific action plan and identify the risks in accomplishing the roadmap and the measures to mitigate such risks (LGU PFM 2 Project, 2015a).

"In a short period of time the implementation of the Roadmap has made impressive gains (LGU PFM 2 Project, 2016)." In particular, the convergence among oversight agencies has been strengthened through the establishment of Regional Inter-Agency Teams to support the LGUs in crafting and implementing their PFMIPs. Noteworthy likewise is the release of the Handbook on the Participation of CSOs in the Local Budget Process.

Highlights of Accomplishments of the LGU PFM Roadmap

- Linking Budget Planning to Policy Priorities
- Regional Inter-Agency Teams for LGU PFM established
- PFMAT and PFMIP institutionalized through the BuB and a DBM LGU Policy Unit
- Guide for the Preparation, Review, Monitoring, and Updating of the Comprehensive Development Plan and Local Development Investment Plan enhanced
- Developing Reliable and Predictable Budgets
- Development of LGU Integrated Financial Tools (LIFT) commenced
- Manuals on budget operations, revenue mobilization, treasury operations, assessment examination monitoring, and real property appraisal reviewed and updated
- Performance Standards for Local Treasurers and Assistant Treasurers issued
- Integrating Transparency and Accountability
- Handbook on CSO Participation in the Local Budget Process issued
- Holding Managers to Account
- Internal Audit Manual for LGUs produced
- Revised Chart of Accounts for LGUs issued by the CoA
- New budget performance monitoring and evaluation framework adopted

Source: LGU PFM 2 Project (2016)

"Most LGUs still face the challenge of fiscal sustainability, particularly in raising sufficient funds and effectively managing their resources. The introduction of performance-based downloads addressed the LGUs' need for further support, while also incentivizing the regular assessment of PFM systems and implementation of improvement measures. Thus, at the same time as we are helping LGUs, we are institutionalizing the culture of constant improvement and strengthening of PFM systems."

Director Leila Magda G. Rivera
DBM PUBLIC EXPENDITURE MANAGEMENT BUREAU

Incentivizing LGUs' adoption of PFM

The administration, through DILG, introduced the Performance Challenge Fund (PCF) in 2010 to incentivize the LGUs to adopt good governance standards. The PCF was introduced together with the Seal of Good Housekeeping (SGH), which is awarded to the LGUs that comply with the policy of fully disclosing budget and financial information, have no adverse audit opinions, comply with the Procurement Law, and implement measures against red tape. In 2014, the SGH was enhanced to the Seal of Good Local Governance, which expanded the assessment of the LGUs' performance: the core areas of Good Financial Housekeeping, Social Protection, and Disaster Preparedness; and the essential areas of Business-Friendliness, Peace and Order, and Environmental Management.

The PCF incentivizes the LGUs that attain the SGH or the SGLG⁹ through counterpart funding for capital investment projects of the LGUs:¹⁰ those that support the attainment of the Millennium Development Goals (MDGs), pursue local economic development, support disaster risk reduction and management, and boost ecological solid waste management. After an initial allocation of P500 million in the 2011 Budget, the PCF was increased to more than P1 billion in the 2016 Budget. As of end-2015, the PCF has funded 2,183 projects, of which 1,945 (89 percent) have been completed (DILG, 2016). The details of these projects and their status have been made available online by the DILG through its PCF website (http:pcf. dilg.gov.ph).

"The direct release mechanism exemplified the Aquino administration's resolve to speed up infrastructure development particularly, rural road network thereby increasing economic activities in the countryside and also developing the capability of LGUs in implementing big ticket infrastructure projects."

Director Alfonso B. Bedonia, Jr.
DBM REGIONAL OFFICE VI

The Bottom-up Budgeting (BuB) process, which was introduced in 2012, likewise serves as a mechanism for the LGUs—specifically cities and municipalities—to access more resources for development projects if they meet good governance standards, such as the SGH, the self-assessment under the PFMAT, and the development of a PFMIP. In recent years, the government has allowed the LGUs with the right capacity and that meet higher governance standards to implement BuB-funded projects. More importantly, however,

the BuB incentivizes the LGUs to engage the local CSOs and grassroots organizations in their jurisdictions, considering that projects will not be funded if these are not identified through an open and participative process. In 2016, the administration started the pilot run of Barangay BuB to give barangays access to additional resources on the condition that they engage local organizations and meet good governance conditions (see Citizen's Participation in the Budget Process).

"What is good now is that we are not looking at personality-based but policy-based, which means the (programs) are looking at our capacities and commitment to good governance. The partnership of the local governments and the national government looks at how to make the resources more felt at the grassroots level."

Bataan Governor Albert S. Garcia¹¹
BATAAN GOVERNMENT

The administration recently created a facility for provinces to access additional resources for the implementation of provincial roads: the Konkreto at Ayos na Lansangan at Daan Tungo sa Pangkalahatang Kaunlaran (KALSADA).¹² With an initial allocation of P6.5 billion in the 2016 Budget, 13 the facility supports the rehabilitation and upgrading of provincial roads that are consistent with their respective Provincial Road Network Development Plans (PRNDP). The program builds on the Provincial Road Management Facility project implemented in 2007 by the DILG, the Australian DFAT, and 10 pilot provinces. The KALSADA expands the support to 73 provinces that meet good governance conditions and social development benchmarks. The funding was distributed to the provinces based on these metrics as well as their performance in completing road projects funded by the Special Local Road Fund.¹⁴ Provinces are also required to report the status of projects to the national government regularly through the Open Roads Portal (http://openroads.gov.ph).

Meaningful Devolution • Spending Within Our Means • Meaningful Devolution

TO FURTHER EMPOWER THE LGU

Meaningful Devolution Requires a Strong LGU PFM

"Perhaps more than anything, this administration has defined meaningful devolution in two ways. One, we have a clear baseline of the capacities of LGUs along defined pillars of governance and public fiscal management. The LGU PFM project for municipalities aided by the BuB and the KALSADA program for provinces. Barangay BuB has also, for the first time, given us a clear baseline and database of the capacity of all 42,036 barangays. Two, these same programs have put performance standards in place based on national and international norms of fiscal openness and effectiveness."

Assistant Secretary Maxine Tanya M. Hamada

DBM BUDGET PERFORMANCE MONITORING AND EVALUATION GROUP

The administration sought to give the Philippines' 25-yearold devolution project a boost through the reforms that strengthened the PFM systems of the LGUs and provided incentives for their adoption of good governance standards.

Are these efforts succeeding? These reforms are still in the infancy stage: notably, the LGU PFM Reform Roadmap was introduced only in 2015, and to be completed by 2018. Many of its important components are therefore still in the pipeline: the harmonization of performance-based incentive mechanisms for the LGUs; the installation of an ICT-based system for the LGUs' financial management; and the LGUs' full implementation of the manuals that were recently issued by the oversight agencies of the national government.

"The PFM teams of DBM ROs witnessed the slowly-changing paradigms in local financial management after the initial round of assessment. Implementation of the PFMIPs however, remain to be a challenge. Most PFMIPs are ambiguous and generalized statements formulated 'for compliance purposes' and therefore difficult to monitor and measure; Local Chief Executives are not completely supportive even if the Plans bear their signatures; concerned Department Heads do not exert effort to oversee the implementation of corrective and preventive measures. Nevertheless, sound LGU PFM systems must be pursued to complement the good governance advocacies at the national level."

DBM Assistant Director Maria Fe D. JagnaDBM REGIONAL OFFICE XI

Strengthening the performance-based mechanisms for the LGUs indicates the need to continue and further strengthen the PCF, the BuB, and the KALSADA as mechanisms to incentivize LGUs that truly meet good governance standards. Moreover, based on the mean PFMAT scores in 2013, a lot of work needs to be done in strengthening the capacity of the LGUs to link development plans with their budgets, make cash availability predictable, comply with procurement laws, reconcile accounts in a timely manner, strengthen internal audit, and act on adverse audit findings of the COA.

Local resource mobilization is especially challenging: BLGF data as of 2014 show that, on the average, provinces and municipalities are still 80 percent dependent on the IRA and other mandatory shares from national government revenues; while cities are 44 percent dependent. Evidently, not much has changed since 2009 on this aspect of the LGU PFM. In response to this chronic issue, the LGU PFM Reform Roadmap outlines policy actions as a means to improve the capacity of the LGUs to generate revenues: from strengthening their capacity to assess and collect real property taxes to ensuring the viability of local economic enterprises.

Moving forward, these reforms should help further empower the LGUs as "more effective partners in the attainment of national goals," as the LGC was envisioned, through greater capacity to take stewardship of their local finances and greater accountability to their constituencies.¹⁵

NOTES

¹ About half a century ago, Oates (1972, as cited in Oates, 2006) defined the Decentralization Theorem, as follows: "For a public good—the consumption of which is defined over geographical subsets of the total population, and for which the costs of providing each level of output of the good in each jurisdiction are the same for the central or for the respective local government—it will always be more efficient (or at least as efficient) for local governments to provide the Pareto-efficient levels of any output for their respective jurisdictions than for the central government to provide any specified and uniform level of output across all jurisdictions."

The four arguments for fiscal decentralization as cited here are based on the "basic elements" identified in a working paper by Oates (2006) of how, based on "traditional theory," decentralization improves the allocation of resources in the public sector. The working paper itself revisits the "traditional" or "first generation" theory of fiscal decentralization in light of new evidence and the emergence of a "second generation theory."

- ² R.A. No. 7160, enacted on October 10, 1991
- ³ Additionally, LGUs receive special shares from national government revenues, including those from tobacco excise taxes, the expanded VAT, royalties from the extraction of natural resources (e.g. oil, gas, and mining), the collections of special economic zones, among others. LGUs also receive allocations from the National Budget, such as from the Priority Development Assistance Fund (see End of Pork as We Know It), the Local Government Support Fund, and transfers from national government agencies for the implementation of programs and projects.
- ⁴ Joint Memorandum Circular (JMC) No. 1, "Guidelines on the Harmonization of Local Planning, Investment Programming, Revenue Administration, Budgeting, and Expenditure Management," issued on March 8, 2007.
- ⁵ The LGU PFM Phase 1 Project was introduced as part of the Technical Assistance for the Health Sector Policy Support Program of the European Commission to the Department of Health. The Project covered 16 provinces.
- ⁶ Promulgated by the DBM via Local Budget Circular No. 101 on October 12, 2012.
- Generally, the assessment is based on a three-year set of data to allow for abnormal situations outside the control of the local administration.
- ⁸ DBM-DILG-DOF-NEDA JMC No. 2015-1, "Adoption of the Local Government Units Public Financial Management Roadmap and Implementation Strategy," issued on February 24, 2015.
- ⁹ SGH until 2014, then SGLG from 2015. For the latter, LGUs must meet the three "core" criteria and at least one of the "essential" criteria to qualify for the PCF.
- ¹⁰ Such capital investment projects must be included in an LGU's Annual Investment Program (AIP) and funded out of the Local Development Fund or 20 percent of its IRA (DILG, 2011).
- ¹¹ From an ULAP Press Release on the occasion of the upcoming 25th anniversary of the LGC in January 2016 (http://ulap.net.ph/index.php/ en/program-updates/news-updates/484-lgus-push-for-key-localgovernance-reforms-in-line-with-the-local-government-code-25thanniversary)
- Roughly translated as "Concretized and Quality Pavements and Roads Towards Inclusive Development"
- ¹³ Under the Local Government Support Fund
- 14 This Fund, a Special Account in the General Fund (SAGF), is financed through the Motor Vehicle User's Charge (see Budget Integrity and Accountability)
- 15 While it is not the intention of this article to elucidate on how the shift to federalism can be pursued, it is noteworthy that the literature on fiscal decentralization does not discount the possibility of "fiscal federalism" being implemented in a unitary system. Still, it may be

possible for "fiscal federalism" reforms, in tandem with the continued implementation of LGU PFM reforms, to be implemented in preparation for the eventual shift to a federal system of government. The so-called "second generation theory" on fiscal federalism may also be instructive in designing further reforms. For instance, Weingast (2007) identifies possibilities for engineering reforms, including decentralizing in steps—"with the first step allowing one or a small number of regions the power to reform 'one step ahead"—so that their success could be used to demonstrate the benefits of decentralization.

Investing in the Right Priorities

The government's limited resources must be focused on achieving its development goals. As it improved its finances and curbed wasteful spending, the Aquino administration since 2010 had leveraged the Budget as a primary tool for inclusive growth. It heavily invested in fulfilling its Social Contract with the Filipino People: human development, economic expansion, climate change adaptation and mitigation, peace and security—all supported by a strong foundation of good governance. The government now spends P65 of every P100 in the Budget on priority social and economic services.



LINKING PLANNING AND BUDGETING

How Each Peso Meets the Country's Development Goals

IN A NUTSHELL

- The government must focus its limited resources on effective programs that achieve the country's development goals.
- In the past, the government's scarce resources had been allocated inefficiently:
- Poor program design, including abuse-prone lump-sum funds
- Resources spread thinly on too many programs with little impact
- Weak link between planning and budgeting, despite the introduction of the Medium-Term Expenditure Framework (MTEF)
- Since 2010, the administration has implemented budget reforms that focused resources on programs that achieve inclusive development, such as:
- Zero-Based Budgeting (ZBB), to cross out or overhaul ineffective programs
- Budget Priorities Framework (BPF), to align the Budget with the Social Contract and address the needs of the poorest and most vulnerable provinces
- Program Convergence Budgeting, to improve coordination and spending among the agencies in order to achieve common goals
- Consolidate these reforms and strengthen the MTEF via the Two-Tier Budgeting Approach (2TBA)
- Moving forward, the new administration may further strengthen the connection between planning and budgeting through the following:
- Evolve ZBB into a regular spending review and evaluation process
- Sustain BPF—improve medium-term investment planning, secure the Cabinet's agreement, and deepen collaboration among the oversight and implementing agencies
- Make 2TBA the permanent framework for budget preparation, supported by robust ICT systems, and capacitated planners and budget officers



The National Budget translates the country's vision for inclusive progress into financial allocations and performance targets for the year. Such a vision is spelled out in the government's development plans, most notably the Philippine Development Plan (PDP) and other medium-term plans, which guide policy formulation and investment planning for six years. Based on these plans, the implementing agencies design the programs, activities, and projects that realize the development goals. These plans and proposed investments are considered in the process of preparing the annual Budget to be submitted to Congress for approval.

The Budget process considers allocative efficiency, in which the limited resources available are focused on achieving the country's development strategy. Allocative efficiency also grounds expenditures on the effectiveness of programs being funded. As such, the results being delivered should feed back into the planning-budgeting process, and enable the government to "shift resources from old programs to new ones and from less to more productive uses (Shick, 1998)."

The government faces these challenges in the budget process: to establish clear policies, allocate resources based on these policies, measure the results of using such resources, and use these results in creating future policies and Budgets (MfDS, 2007). If the government is able to resolve such challenges, then it can ensure the optimal use of scarce resources and, in the process, curb unnecessary and wasteful spending.

SITUATION BEFORE 2010

Scarce Resources Wasted On Ineffective Programs

In the past decade, the weak revenue effort and higher debt-to-GDP ratio severely constricted the government's allocable fiscal space, or the available resources for development (see Fiscal Management). The inefficient allocation of public resources worsened the situation: funding had been incremental rather than focused on programs and projects that were aligned with development goals and showed measurable results. Many programs and projects had been poorly designed, and the implementation of which had failed to realize their objectives.

The DBM in the previous administrations introduced reforms to establish greater discipline in resource allocation: the MTEF and the Organizational Performance Indicator Framework (OPIF) (see Linking Budgeting and Results). Though laudable, these reforms were fully matured and weaved into the budget process.

An abundance of lump sums: A symptom of poor program design

The prevalence of controversial lump-sum funds in previous Budgets that were prone to abuse reflected the inability of the agencies to define expenditures in terms of specific programs, activities, and projects. Examples of these lump-sum funds were the Special Purpose Funds (SPFs), such as the controversial Kalayaan Barangay and Kilos Asenso Funds; and funds under the budgets of the agencies, such as the banner programs of the Department of Education (DepEd), Department of Health (DOH), and Department of Agriculture (DA) that were lodged under the Central Office and not disaggregated into specific activities, projects and locations. Senator Franklin M. Drilon (Valderama, 2008) had emphasized that the manner by which these lump-sum funds were allocated had been shrouded in opacity, with only the President or key officials of the Executive having a say on how exactly these funds would be spent. Furthermore, lump-sum funds had hampered effective budget execution (see Fast and Efficient Budget Execution) and constrained Congressional oversight (see Budget Integrity and Accountability).

The ineffective design of programs and projects, including selecting and targeting of program beneficiaries as well as establishing quality standards for infrastructure projects, had also led to the misuse of funds. Expenditures in the agriculture sector, for instance, were frequently associated with corruption scandals: a notable example was the Fertilizer Fund Scam. In addition, in a special report on the Arroyo administration's banner agricultural programs in 2007, the Commission on Audit (COA, 2010) stated that '[t]he good intention of the GMA Rice Program to reduce poverty incidence and attain national food security is tainted with weaknesses and irregularities in implementation." Beneficiary-farmers in several regions did not receive the correct amount of seeds and fertilizers. Furthermore, almost P290 million in agricultural program funds were downloaded to

non-government organizations (NGOs) of dubious origin, the COA report said. The respective offices of these NGOs were non-existent, including the benefits of their supposed activities. The COA also found that the government wasted P171 million on poorly executed farm-to-market roads (FMRs) because they needed to be re-graveled. The poor formulation of such programs—whether designed to make room for pilferage, or resulting from the weak technical ability of the bureaucracy—ultimately negated the government's goal of improving productivity and income in the countryside.

Too many programs, too little impact

In addition to poor design, the programs were too many, thereby spreading resources too thinly to create impact. The 2011-2016 PDP acknowledged this predicament, citing a study conducted by the Development Academy of the Philippines in 2009, which revealed that, at one point, twenty-one agencies were implementing various social protection initiatives (NEDA, 2011). The Asian Development Bank (ADB) also stated in a study that while the country had a wide range of social protection programs, their coverage was low and the benefits they provided were inadequate (2007). Poor targeting and the lack of built-in monitoring and evaluation mechanisms worsened the problem of insufficient funding. Moreover, social protection programs were not coordinated well, "often implemented piecemeal due to their individual mandates. This causes waste because of overlaps and redundancies in sectoral or geographical beneficiaries (ADB, 2011)."

Despite the country's long tradition in development planning, the PDP "has been described as aspirational and academic in nature for each sector and as a comprehensive 'menu' overall" and "offers little real guidance for resource allocation decisions (Blondal, 2010)." In addition, the annual budget preparation process had been known to be an arena for the agencies to secure increments in their budgets, while their actual performance was not considered. "While the budget intends to allocate funds for identified deliverables, it pays no attention to whether deliverables from the previous year(s) have been delivered or not (HDN, 2009)."

How planning problems trickle down to budgeting

Introduced in 2006,² the MTEF attempted to make the Budget more policy-oriented and linked with the PDP. As an international practice, the MTEFs aim to strategically widen the budgetary space for new programs by introducing future estimates in revenue and expenditures, and in the process, encourage the allocation of resources based on the governments' priorities and the medium-term sustainability of expenditures (Wilhelm & Krause, 2007). In implementing the MTEF, the government sought to a) set Forward Estimates (FEs), or three-year projections of ongoing expenditures based on inflation and other factors; and b) prepare the Paper on Budget Strategy (PBS), an internal document that guided decision-making on prioritizing the allocation of uncommitted funds.

A number of key factors, however, limited the impact of the MTEF. For one, the fiscal space had remained narrow, at an average of 18 percent of the Proposed Budget from 2003 to 2008 (Boncodin, 2008). Secondly, the FEs tended to be unreliable or even bloated because of poor forecasting, imprecise costing, and ineffective project design. The weak link between the sector-based approach to development planning and the agency-specific budgeting likewise tended to create "a spaghetti bowl effect with too much unconnected [budgeting and performance] information (AusAid, 2006)". Combined with the PDP's lack of resource constraints and the dearth of timely and reliable information on actual performance, this "spaghetti bowl" hampered effective decision-making in allocating the scarce resources as a means to yield potentially transformative social and economic outcomes.



KEY REFORM INITIATIVES AND ACCOMPLISHMENTS

Budget Aligned with The Administration's Social Contract

"[Beginning] 2011, the Budget has been calibrated to target the most problematic areas. It has been focused to where it will have the greatest impact on society."

President Benigno S. Aquino III

President's Budget Message 2011

Since 2010, President Aquino has leveraged the Budget as the central tool to fulfill his Social Contract with the Filipino People: to reduce poverty and create equal opportunities for all through honest and effective governance.

In his first Budget Message to Congress, he emphasized that the bedrock principle of his first Budget "is that the taxes paid by the people will be spent for the people (Aquino, 2010)." Thus, his administration wielded the Budget to achieve inclusive development by investing in adequate and well-targeted social services and creating more opportunities for meaningful employment and livelihood for the people, especially the poor and marginalized (DBM, 2015).

Through DBM, the President recalibrated the Budget to show a clear preference for the poor. Thus, 64.4 percent of the Budget for 2016 was allocated for social and economic services, from 54.1 percent in 2010 and 48.2 percent in 2006, with the shares of vital subsectors, such as education, health, and public transportation, increasing the fastest among the others (see Table 1). The reforms implemented since 2010—from cancelling anomalous programs and projects to aligning the annual Budget with medium-term development goals—has enabled the government to invest increasingly in programs that deliver real and measurable impact.

Plugging leakages through stringent program assessment

The first budgeting reform introduced by the administration, the ZBB entails the extensive review of ongoing programs and projects. Programs fraught with leakages or failing to deliver results are cancelled or redesigned, which in turn enables the government to increase funding for those found to be effective or have great potential in reducing poverty.

As President Aquino said in his first State of the Nation Address, "we will stop the wasteful use of government funds. We will eradicate projects that are wrong (2010)."

Table 1. Percent Share of Sectors to Total Budget 2010-2016

	2010	2011	2012	2013	2014	2015	2016
Economic Services	25.9	23.2	26.8	25.9	26.2	27.1	27.8
Social Services	28.2	34.5	32.4	35.6	37.2	36.6	37.3
Debt Burden	20.6	18.8	17.6	17	16.6	15.9	13.97

Source: Fiscal Statistics Handbook, BESFs 2015 and 2016

Used by the administration in the formulation of the 2011 Budget,⁴ the ZBB made use of COA's audit reports and evaluation studies as basis for aborting programs that no longer met their goals. This reform also redesigned those that could be saved by revising their mechanics, including the transfer of programs to the agencies with the right mandate and capacity. In the subsequent rounds of the ZBB studies, DBM closely worked with the Philippine Institute for Development Studies (PIDS) for the latter to conduct program evaluation studies, which yielded 21 such studies from 2012 to 2014.

The implementation of the ZBB studies for the preparation of the 2011 Proposed Budget focused on the President's directive to cancel or revamp ineffective and leakage-prone programs. For one, it led to the cancellation of the Kalayaan Barangay and Kilos Asenso Funds as they were found to have questionable uses, apart from being underutilized as recipient-agencies failed to submit sufficient supporting information.

The Food for the School Program was also found to have costly leakages after revisiting the findings of COA in a 2006 assessment (Manasan and Cuenca, 2014). The program was supposed to provide rice to public school children as an incentive to attend school. However, besides short deliveries of rice, which was valued in millions of pesos, the study revealed that students in several districts received rice allocations behind schedule. Based on these findings, the administration initiated the proper targeting and identification of beneficiaries under the program. Renamed the Supplemental Feeding Program, its implementation was transferred from DepEd to the Department of Social Welfare and Development (DSWD), which was better suited to implement the program.

Other studies enabled the government to address policy issues in programs that were crucial to the country's development. One such study covered the agriculture sector. One impact evaluation study (Briones, 2013) emphasized that while the agriculture sector budget grew over time, the government failed to reduce poverty incidence in the countryside, raise rural incomes, and improve farm yields. This tepid performance could be traced to faulty design and execution of programs, in particular key infrastructure projects, such as irrigation, which had a record of wastage and ineffectiveness. In contrast, FMRs, electrification, and ports showed to have an impact in increasing farmers' yields and productivity.

The DBM acted on these findings by restructuring the agriculture sector's budget in the 2014 Proposed Budget. On infrastructure, a greater emphasis was placed on investments in FMRs: not only to provide additional funds but also to address lingering issues in the program's design, such as the lack of a road network plan. As a result, key provisions of the Budget now require DA to submit such plan before funds for FMRs are released. Additionally, the issue on the poor capacity of DA to implement such projects was also addressed as the Department of Public Works and Highways (DPWH) became involved in the design and implementation of FMRs.

In the absence of a road network plan, DBM asked DA to account for all finished FMRs by submitting geo-tagged images of such projects prior to the release of additional FMR funds. The DBM also restructured the DA budget to focus on planting High Value Crops instead of focusing solely on rice, which is very costly in terms of irrigation and farm inputs.

It also directed DA to prioritize the linking of agriculture and fisheries to industry and services sectors. Such policy decisions were seen to improve the incomes of farmers and fisherfolk.⁵

The ZBB process also took cognizance of an evaluation by the World Bank (Chaudhury et al., 2013), which provided evidence that the *Pantawid Pamilyang Pilipino Program* (4Ps) improved enrolment rates in the elementary but not in the secondary school. Another study published by PIDS showed that a child who finishes high school can earn average wage of at least forty percent more than if he or she finishes only some years in elementary (Reyes et al., 2013). As a result, DSWD expanded and increased the conditional cash transfer benefits to allow working students to finish High School without worrying about augmenting their household income. The DSWD's conditional cash transfer program has covered 1.2 million children aged 15 to 18 to support their secondary education under the new K to 12 Curriculum (DBM, 2015c).

Aligning the Budget with development goals

Following the release of the PDP in 2011, the President issued Executive Order No. 43 defining the five Key Result Areas (KRAs) of the Aquino Social Contract, reorganized his Cabinet in clusters according to the five KRAs, and mandated the agencies to focus their budgets, programs, and projects on these five priority areas (see box). The National Budget Call for the 2012 Proposed Budget⁶ emphasized this directive.

Key Result Areas of the Aquino Social Contract

- Anti-Corruption and Transparent, Accountable, and Participatory Governance
- Poverty Reduction and Empowerment of the Poor and Vulnerable
- Rapid, Inclusive, and Sustainable Economic Growth
- Just and Lasting Peace, Security, and the Rule of Law
- Integrity of the Environment and Climate Change Adaptation and Mitigation

To integrate the KRAs in the allocation of resources, DBM introduced the Budget Priorities Framework (BPF), which indicated the sectors and programs that should be prioritized in the Proposed Budget, and defined the challenges and strategies that the agencies should consider in preparing their budget proposals. First introduced in the 2013 Budget preparation, the BPF⁷ likewise spelled out the macroeconomic parameters and the fiscal program, as well as the budget ceilings of the agencies based on their FEs. The BPF complements the Budget Call, which lists down the guidelines in submitting budget proposals.

Priority Sectors of the 2016 BPF¹¹

- Pursuing Good Governance. This cluster funds initiatives that simplify and modernize the delivery of frontline public services, and strengthen efforts to penalize and prevent corrupt practices.
- Creating Equal Opportunities for All. The government invests
 in their future by bridging the poor to opportunities for progress
 and self-sufficiency. Initiatives under this cluster invest in closing
 the human development gaps as identified in the Millennium
 Development Goals: reduce infant and maternal mortality, fight
 malnutrition, and improve access to basic education, among others.
- Sustaining the Growth Momentum. A stable and even
 macroeconomic environment paves the way for rapid and sustained
 economic growth. Programs under this cluster hinge on improving the
 country's infrastructure and fiscal environment to create additional jobs
 and ensure that development stretches to the countryside.
- Managing Disaster Risks. This cluster mitigates the impact of the new normal in weather conditions as brought about by climate change. Initiatives such as Build Back Better and the Rehabilitation and Reconstruction Program extend the needed assistance to families reeling from the devastation brought about by Super Typhoon Yolanda.
- Forging A Just and Lasting Peace. Initiatives under this cluster help create an environment where peace and the rule of law prevail.
 Major initiatives are the rollout of the AFP and PNP Modernization Programs, the pursuit of alternative means to end conflict, and compensation increase for justices.













57

Furthermore, the BPF introduced an important element to budgetary decision-making: the prioritization of resources for Focus Geographic Areas (FGAs). As early as in the 2013 BPF, the government acknowledged that economic activity had been historically limited to a few urban spaces, resulting in markedly uneven distribution of wealth and opportunity across the population; in contrast, the poor, underdeveloped provinces—many of which are prone to natural disasters—often had the least access to resources for development. The PDP Midterm Update (2013) also emphasized the need to consider the spatial dimension in development planning and resource allocation. Hence, in the 2014 BPF,9 44 priority

provinces with large populations or magnitudes of the poor, with huge poverty incidence rates, and which are vulnerable to shocks and disasters¹⁰ were identified. With such a needsbased framework in hand, the government veered away from the tendency of applying a one-size-fits-all structure for development-oriented interventions (see box on page 58).

In all, these policy reforms to improve the prioritization of resources resulted in higher investments in priority sectors and programs (see Figure 2), evidenced as well by the composition of the top 10 departments (see Table 2).

Table 2. Top 10 Departments (2016): Increase in investments from 2010 to 2016

Amount in Billion Pesos

Rank	Agency	2010	2011	2012	2013	2014	2015	2016
1	DepEd	173	206.3	238.8	293.4	309.5	377.7	437
2	DPWH	135.6	110.6	126.4	152.4	219.9	304.1	400.4
3	DND	57.8	104.7	108.1	123.1	123.2	154.1	175.2
4	DILG	66.5	88.1	99.8	121.8	136.1	147.2	154.5
5	DOH	29.3	33.3	45.8	59.9	90.8	102.6	128.5
6	DSWD	15.4	34.3	48.8	56.4	83.4	108.3	111
7	DA	41.2	35.2	61.4	75	80	90.2	94
8	DOTC	17.2	32.3	34.7	37.1	48.8	59.4	48.5
9	DENR	12.9	11.6	17.5	23.7	23.9	21.7	33.2
10	DOF	10.8	12.2	23.6	34.5	17.3	16.9	24.8

Investing in the Right Priorities • Linking Planning and Budgeting

Figure 1.

Provinces with High Poverty Magnitude. In these provinces, opportunities for growth may be present but the poor are unable to contribute to and experience growth. Listed under this cluster of FGAs are provinces with the biggest number of poor households as determined by the DSWD's National Household Targeting System in 2012: Pangasinan, Quezon, Camarines Sur, Negros Occidental, Cebu, Zamboanga del Sur, Davao del Sur, and Sulu.

Provinces with High Poverty Incidence. In contrast to the previous area, these provinces have lesser opportunities for growth as they generally have a small population, low density, and lie in remote areas. The list includes the poorest provinces based on poverty incidence based on 2012 data of the National Statistical Coordination Board¹¹: Apayao, Masbate, Zamboanga del Norte, Camiguin, North Cotabato, Sarangani, Lanao del Sur, and Maguindanao.

Provinces with High Disaster Risk.* These are provinces where even non-poor families can easily slide into poverty, and the poor can slide deeper into poverty, when shocks (e.g., conflict and political instability) and disasters strike. These provinces include:

Ilocos Norte

· Iloilo

· Ilocos Sur Bohol · Eastern Samar Abra

 Benguet • Leyte

· Northern Samar Cagayan

• Quirino · Southern Leyte

· Isabela · Zamboanga del Sur · Nueva Vizcaya · Zamboanga Sibugay

 Zambales Dinagat Islands • Pampanga · Agusan del Sur

· Surigao del Norte Aurora · Surigao del Sur

 Cavite Laguna Albay

Rizal

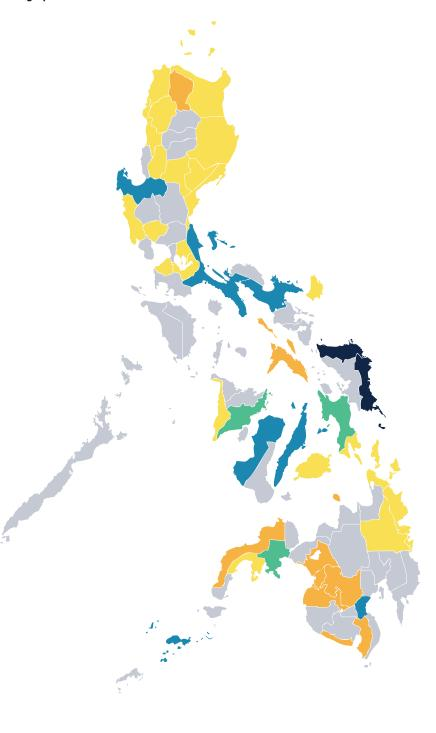
Catanduanes

Antique

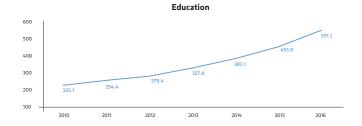
Provinces with both High Poverty Magnitude and High Disaster Risk. These include Iloilo, Leyte, and Zamboanga del Sur.

Provinces with both High Poverty Incidence and High Disaster Risk. These include Northern Samar and Eastern Samar.

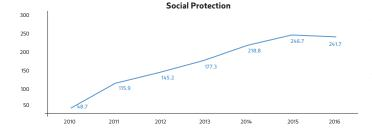
Focus Geographic Areas (NBM No. 123)

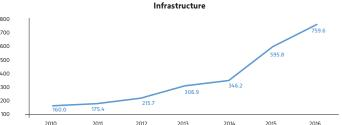


Budget for Select Key Sectors and Programs (in billions)¹² Figure 2.













Source: Fiscal Statistics Handbook (1994-2013), BESF 2011, 2012, 2015, and 2016, GAA 2009, 2010, and 2016, and The President's Budget Messages for 2013 and 2014 Note: Figures for 2015 and 2016 are GAA-level and are rounded up.

Fostering unity for greater impact

To complement the new Cabinet Cluster system based on the KRAs in the Aquino Social Contract, the government introduced the Program Convergence Budgeting (PCB)¹³ in 2012. This reform allowed the government to "center the budget on identified necessary programs, and more importantly, to ensure that key agencies participating in and contributing to the programs coordinate their targets and activities to facilitate program execution" (DBM, 2013b).

The PCB worked not only by mandating the government agencies to design their programs with the KRAs and the BPF in mind, but also to coordinate with other agencies within their respective Cabinet clusters and sub-clusters. Through this exercise, the agencies proposed programs and projects that are only within their ambit, and they were encouraged to seek the help of the other agencies to carry out noncustomary functions and aspects of programs.

Program Convergence Budgeting Clusters and Sub-clusters (NBM No. 123)

- Tourism Development Program
- Infrastructure Development Program
- Basic Education for All
- Universal Health Program
- Small and Medium Enterprises Development Program
- · Agriculture Development
- Disaster Risk Mitigation

^{*} DOST, DENR, and DSWD determined the 29 provinces under the cluster.

The collaboration among DSWD, DepEd, DOH, and other agencies in implementing the 4Ps best exemplified the PCB. Since the program set conditions for families before they could avail of cash grants (e.g., school attendance, immunization for infants and pupils, check-ups for pregnant women), it necessitated the building of infrastructure that would enable beneficiaries to meet the "supply side" of such requirements, particularly the availability of public schools and basic health facilities.

The Early Childhood Care and Development Program (ECCD), also called "First 1000 Days Program," likewise illustrated the PCB approach, as four agencies, DA, DOH, DepEd, and DSWD sought to provide a complete package for the development needs of children from conception to about two years old. The ECCD included immunization and nutrient supplementation of mothers and infants, and even livelihood opportunities for the parents.

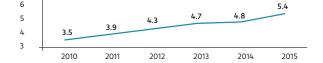
The Tourism Development Program was another notable example of the PCB. In 2010, the Philippines ranked only sixth in the ASEAN region in attracting foreign tourists because of poor infrastructure, political instability, and security issues (NEDA, 2011). The Tourism Development Program, through the PCB, incorporated the collaboration of the agencies—those dealing with infrastructure, consular and immigration services, security, among others—through a singular strategy to improve market access and connectivity by means of infrastructure, the development of competitive destinations and products, and strengthening human resources and the culture of convergence and excellence (DBM, 2013a). As a result, the country attracted more foreign as well as domestic tourists, making tourism significantly contribute to the economy than in previous years (see Figure 3).

Meanwhile, the rollout of Senior High School in 2016 allowed for collaboration among the DepEd, the Commission on Higher Education, and the Department of Labor and Employment, especially in resolving one major challenge surrounding K to 12. According to Cecilia Narido, a division chief of the BMB for Human Development Sector (HDS), "the SHS will significantly reduce the number of enrollees in college and universities in the next five years, and hence may bear adverse consequences on the employment of teaching and non-teaching personnel."

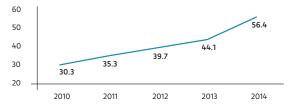
Armed with the belief that no teaching and non-teaching professionals should be displaced due to K to 12, DBM

Figure 3. Achievements of the TDP

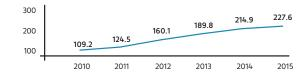
Foreign Tourist Arrivals (in millions)



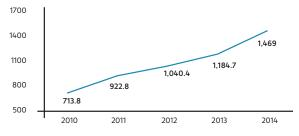
Domestic Tourist Arrivals (in millions)



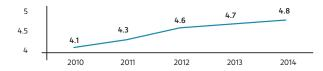
Foreign Tourism Receipts (in billion pesos)



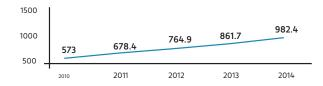
Domestic Tourism Receipts (in billion pesos)



Direct Employment (in millions)



Tourism Gross Value-Added (in Billion Pesos



Source: SONA Technical Report 2015, Official Gazette

through the BMB-HDS and the collaborating agencies identified steps in mitigating the displacement problem. As Narido explained, DepEd would prioritize displaced professors, instructors, and staff of higher education institutions (HEI) through its "green lane scheme." The CHED would offer scholarships and development grants as another option for colleges and universities and their teaching personnel who would have to wait for the first batch of graduates in Senior High. The DOLE would carry out adjustment measures for the displaced staff in the HEIs.

Consolidating Budget Preparation Reforms

The DBM introduced the Two-Tier Budgeting Approach (2TBA) in formulating the 2016 Proposed Budget. The 2TBA streamlines the budget process by separating the discussion and deliberations of the requirements of ongoing policies with the new spending proposals. This approach "enabled us to free up more resources for our people's most urgent priorities over the medium-term (Aquino, 2015)."

The first tier of the 2TBA involved the determination of forward estimates (FEs) based on the fixed expenses and disbursement performance of the agencies in the last two fiscal years. Two main decision points were generally considered at the first tier of the 2TBA: the amount an agency needs to operate daily or continue a program given macroeconomic factors, such as inflation; and the manner by which the agency spent its budget and delivered on its targets in the past (DBM, 2015).

The government rigorously reviewed the targets and requirements of ongoing programs and projects and consequently managed to expand the fiscal space (see Table 3) as a result of the reforms that curbed unnecessary expenditures; and improved the costing of FEs to realistically predict overhead expenditures (e.g., salaries and utilities) and ongoing programs (e.g., road maintenance and 4Ps).

Table 3. Growth of the Fiscal Space 2006-2016¹⁵

Year	Total Budget	Forward Estimates	Fiscal Space	Fiscal Space as % of Total Budget
2006	1,053.3	1,064.4	-11.1	-1.10%
2007	1,126.1	1,092.2	33.9	3%
2008	1,226.7	1,088.2	138.5	11.3%
2009	1,415.0	1,354.8	60.2	4.3%
2010	1,541.6	1,497.9	42.7	2.8%
2011	1,645.0	1,632.2	12.8	0.8%
2012	1,816.0	1,644.2	171.8	9.5%
2013	2,006.0	1,847.1	158.9	7.9%
2014	2,268.0	2,104.8	163.2	7.2%
2015	2,606.0	2,318.7	287.3	11.0%
2016	3,001.8	2,419.1	582.7	19.4%

61

In the second tier, the fiscal space was used strictly for new programs and projects as well as the expansion of existing ones that foster inclusive development. For new expenditures to be approved, they should not only be aligned with the BPF but also be designed well: ready for implementation (e.g., with established program and project specifications, with specific activities and projects already identified) and have built-in monitoring and evaluation mechanisms in order to track performance against targets. By separately deliberating on continuing and new expenditures, and by using the FEs as "hard" ceilings, adequate time was given in evaluating proposals for new or expanded programs. In the case of proposals to expand existing programs, DBM budget analysts were given time to pore over the ZBB studies and the COA reports to assess the efficiency and sustainability of the development programs.

To illustrate further, DBM's budget analysts saw the value of DSWD's proposal to shift from the voucher system to an electronic money transfer system, which was contained in its "Tier 2" proposal to expand the 4Ps. The shift would cost P227 million for debit cards and P81 million to pay the Land Bank of the Philippines for service charges. The budget analysts found these costs miniscule relative to the billions of pesos worth of cash grants, while other expenses to install the electronic transfer system were found to be more favorable

than the losses being incurred due to leakages in the existing system. In this example, the second tier of the 2TBA enabled the budget analysts to pore over the ZBB studies as well as the COA's audit reports and relevant assessments from other sources such as NEDA, The World Bank, and the Human Development Network more extensively than before in order to assess the efficiency and sustainability of proposals to expand existing programs.

The 2TBA consolidated and deepened the reforms that strategically link planning and budgeting. These reforms soldiered on the new tradition of rigorously examining programs that were established through the ZBB, the BPF, and the PCB. This reform also motivated the full adoption of the global standard of crafting three-year FEs at the program level. The 2TBA also hinged on the discipline introduced by the BPF and similar reforms in aligning expenditures with the overall development plan as well as in facilitating collaboration across the agencies.

"On the overall, the two-tier approach makes budget preparation more strategic. It likewise strengthens fiscal discipline."

Undersecretary Laura B. Pascua
DBM BUDGET POLICY AND STRATEGY GROUP

CHALLENGES AND MOVING FORWARD

Strengthening the Ties that Bind Planning and Budgeting

The draft 2016 PEFA assessment on the Philippines recognized the many improvements that reflect the country's social and economic policy in the annual Budget. For one, it cited the government's rigor in scrutinizing and selecting public investments. Moreover, all five indicators of the draft PEFA assessment on the country's Policy-Based Fiscal Strategy and Budgeting have also been scored above-satisfactory due to, among others, the issuance of the BPF, the implementation of the PCB, the improved crafting of FEs, and the recent introduction of TRIP (see Table 4). Compared to the 2010 results, the draft 2016 PEFA showed improvements in all indicators on Policy-Based Budgeting (see Table 5).

The reforms on resource allocation enabled the government to significantly increase investments that reduce poverty, sustain the growth momentum, and protect the least advantaged from climate and security risks. However, achieving further success requires greater attention on further instilling the need for the agencies to align their budgets with the PDP. The quality of the Proposed Budget depends on the quality of financial and physical information that the agencies feed into the process. Their weak ability to translate plans and budgets into well-designed programs and projects is another challenge that cuts across other reform areas, particularly budget execution and performance management. Hence, the most pronounced gap is the weak technical capability of the agencies to tailor-fit the design of their programs to their respective mandates and the medium-term goals of the sectors. Other gaps must likewise be addressed: the lack of a permanent law that mandates disciplined resource allocation; the need to make ICT systems for budget formulation more responsive; and getting the agreement and acceptance of both the implementing agencies and Congress for such reforms.

Table 4. The Philippines' Performance in the 2016 PEFA Indicators on Public Investment Management and Policy-Based Budgeting

	2016	Performance Highlights
Management of Assets and Liabilities P1-11. Public Investment Management	B+	Strong scrutiny of investment proposals, project selection, costing, and monitoring and evaluation
Policy-Based Fiscal Strategy & Budgeting P1-14. Macroeconomic and fiscal forecasting	А	Medium term macroeconomic and fiscal forecasting, and analysis of budget sensitivity
P1-15. Flscal Strategy	В	Impact of proposed revenue and expenditure proposals presented and discussed in the Budget
P1-16. Medium-term perspective in expenditure budgeting	В	Budgets prepared based on three-year rolling estimates, budget ceilings, and alignment with PDP
P1-17. Budget preparation process	А	Clear calendar and guidelines for budget preparation, and timely submission of proposed Budget
P1-18. Legislative scrutiny of budgets	B+	Establish process for Budget scrutiny, timely enactment, and clear rules for in-year adjustments

Source: 2016 PEFA Assessment (draft as of May 25, 2016)

Table 5. The Philippines' Performance in the 2016 PEFA – Policy-Based Budgeting Using old methodology to compare 2010 vs. 2016 Performance

	2010	2016	Performance Highlights
Total Number of A or B Scores: Per Indicator Per Dimension	1/2 2/7	2/2 7/7	
P1-11. Orderliness and participation in the annual budget process	В	A	All dimensions improved: enough time for agencies to prepare budgets; clear and comprehensive NBMs; and timely enactment of the Budget
P1-12. Multi-year perspective in fiscal planning, expenditure policy, and budgeting	D+	B+	All dimensions improved: MTEFs prepared, fiscal risks reported, stronger link between sector strategies and expenditures, and stonger prioritization of investments

63

Source: 2016 PEFA Assessment (draft as of May 25, 2016)

The future of program assessment

There is a great value in building on the discipline ZBB introduced in rigorously scrutinizing the effectiveness of programs. Director Mercedes P. Navarro of the Planning and Management Service said the ZBB reinforces the MTEF as a process for the regular review of the requirements and performance of ongoing programs, especially as their assumptions change over time. "However, the challenge really is to secure the buy-in from Congress and the agencies to ensure that the valid and evidence-based findings of ZBB are considered in the decision-making process."

Director Mary Anne Dela Vega of the BMB for Food Security, Ecological Protection, and Climate Change Management Sector believes the challenge lies in safeguarding the integrity of evaluation done not only through the ZBB but also through the initiative of DBM's budget analysts. "Sometimes, despite offering what the technical staff hoped are the most suitable interventions based on indicators like disbursement performance and socio-geographical targeting, these were not considered during legislation." After all, Director dela Vega added, "legislators still have the power to change the composition of the Budget, at the expense of reverting to the same old way of allocating funds." Such practices, she believes, have to end.

To ensure that actual performance feeds into the process of resource allocation, the ZBB should evolve into a regular process of reviewing programs and be incorporated into a broader monitoring and evaluation policy framework that, among others, seeks to strengthen the capacity of both the implementing and the oversight agencies to monitor and evaluate the impact of expenditures (see Linking Budgeting and Results). The DBM is headed in this direction after the Fiscal Planning and Reforms Bureau turns over the management of the ZBB to the newly formed Performance Management and Evaluation Bureau.

A reinforced BPF: Ensuring investments reach the margins

While the BPF has so far enabled the government to weave the PDP into the annual process of budget preparation, key gaps between planning and budgeting remain. The lack of "resource constraint" of the PDP must be addressed by strengthening the appraisal of investments and the medium-term costing of capital projects. The preparation of the 2016 Budget started to move in this direction by integrating a program appraisal process called the DBCC Sub-Committee

on Program and Project Appraisal (SCPPA). Moreover, the NEDA revived the process of crafting the Three-Year Rolling Infrastructure Program (TRIP) for the formulation of the 2017 Proposed Budget. This process aims to synchronize the government's infrastructure planning and resource allocation processes: doing so would provide a list of priority infrastructure projects for the medium-term based on the goals set by the Philippine Investment Plan (PIP), as well as avoid confusion caused by the annual updating of the PIP.

Deepening the agreement and acceptance of the Cabinet and the agencies of the BPF could further enhance this framework. The original intention to make the BPF a binding document for the Cabinet, based on its consensus on which programs should be prioritized, must be pursued. Otherwise, the old practice of the agencies—each one lobbying for increments in its budget, whether or not their programs are included in the priorities—will negate the very purpose of the BPF. The proposed Public Financial Accountability Act will require the Cabinet's approval of the BPF. Moreover, to ensure that the spatial focus is reflected in the Budget, the costing of programs and projects at the provincial level and eventually down to cities, municipalities, and even barangays must be improved. Without the precise local tagging of expenditures, the analysis of how budget proposals actually meet the needs of identified focus geographic areas will continue to be difficult, if not impossible.

Addressing these gaps ultimately hinges on the ability of the agencies, which varies greatly, to plan, design and cost programs and projects. The DPWH, for instance, has an established Highway Development Management System (HDM-4): an ICT-based monitoring tool that guides the agency in long-term planning and in determining its funding levels. Most other agencies, however, lack such an integrated planning, budgeting, and monitoring system: in some agencies, planning and budgeting officers do not coordinate with one another. The NEDA and DBM could help address these issues by equipping planning officers in the agencies with the right planning and budgeting tools.

Similarly, the fruitful experience in implementing the PCB in key programs should be leveraged to improve collaboration in other sectors. An urgent starting point is the housing sector, which has been beset by fragmentation and overlapping agency mandates resulting in slow spending and underperformance. Moreover, the government should seriously look into the interlocking Cabinet-level

mechanisms—the NEDA Board and Committees in relation to the Cabinet Clusters—in order to streamline coordination mechanisms and increase the impact of programs.

Weaving the 2TBA into the Budget Preparation Process

As a consolidator reform, the 2TBA centers on instilling discipline in resource allocation, predictability of the process, and collaboration among oversight agencies. However, key issues constrain its effectiveness. The quality of FEs still needs to be improved and the ability of the agencies to formulate these should be strengthened, with the aid of technology. Process-wise, the roles of the oversight agencies in assessing proposals—NEDA and DBM, for instance, in the SCPPA stage of evaluating new and expanded programs and projects-should be clarified given the limited time for budget preparation. Nevertheless, the 2TBA has served as an effective starting point: not only in attempting to integrate the NEDA into the process better, but also in providing DBM's budget analysts a fresh perspective on the appraisal and evaluation of proposals. The proposed Public Financial Accountability Act not only provides the permanent legal mandate for the 2TBA but also scales it up by requiring the Cabinet, through the DBCC, to formulate a Medium-Term Fiscal Strategy for the duration of an administration. This fiscal strategy document will also serve as basis for fiscal reporting to Congress.

"Ultimately, we will need to support the agencies in building their capacity to plan and evaluate programs, and project their future costs based on those. Technology could also help automate the process of formulating accurate forecasts of overhead costs."

Assistant Secretary Tina Rose Marie L. Canda
DBM BUDGET PREPARATION AND EXECUTION GROUP

Another factor to consider is the robustness of the ICT-based systems. In 2013, DBM introduced the Online Submission for Budget Proposals System (OSBPS), a web-based tool through which the line agencies encode and electronically submit their budget proposals to DBM. This tool should reduce the time and effort that DBM analysts spend to encode the agencies' budget proposals. However, usability and bandwidth issues on the OSBPS, coupled by the weak capacity of the agencies' budget officers to use the system, have compromised its objective to streamline the process of processing budget proposals. For FY 2016 budget preparation, about 64 percent of the submissions of the agencies were still in Microsoft

Excel files. Likewise, it had not been uncommon for agencies' budget officers to "submit their proposals on-site since they either had to grapple with poor internet connectivity or needed technical support from DBM personnel in navigating the system," according to Nanette Cabral, a division chief of the BMB-HDS. The frequent changes in policies and procedures on budget preparation, as well as in the COA rulings, also entailed the hasty updating of the OSBPS: this did not only lead to confusion among the budget analysts but also deprived DBM of sufficient time to handhold agencies in using the OSBPS (see Integrated PFM System).

Assistant Director Grace delos Santos of the BMB for Economic Development Sector hopes that by 2017, the OSBPS will be rid of its glitches and bugs. However, she believes the success of reforms require not only adequate technical expertise and sophisticated technology, but also the cooperation of the bureaucracy. "The perennial challenge is behavioral rather than technical. There remains the tendency for agencies to procrastinate and delay the submission of their reports and proposals. This culture has to change," she said.

NOTES

- ¹ These reforms are part of the Public Expenditure Management (PEM) program introduced in the late 1990s.
- ² Blondal (2010) noted that the MTEF was re-introduced in 2006 after an unsuccessful attempt to introduce it in 1999.
- ³ For Economic Services from 2010-2013, the figures are based on the Actual Obligation Level. Data for 2014 is based on BESF 2015 Table B.8. For 2015-2016, as per BESF 2016 Table B.8, unpublished GAA data.

For Social Services for 2014, as per BESF 2015 Table B.8. For 2016, as per BESF 2016 Table B.8, unpublished data.

- ⁴ It was former Budget Minister Jaime Laya who first introduced the concept of "zero-base budgeting" during the Marcos administration, which entailed the review of agency proposals "on the basis of their own merits and not on the basis of a given percentage or peso increase or decrease from a prior year's level, a given percentage of the aggregate budget, or a similar rule of thumb that is not based on specific justifications (Laya, 1979)."The DBM under the Aquino administration took a different approach in implementing ZBB: instead of starting entirely from scratch every budget preparation season, DBM still considered ongoing programs that were expected to continue in the following years. This gave funding predictability to agencies for their ongoing programs and enabled DBM to focus on funding new or expanded projects (Abad and Capistrano, 2013) as well as focusing the ZBB reviews on crucial or problematic programs.
- ⁵ Inputs for this paragraph are from Dir. Mary Anne dela Vega of the Budget Management Bureau (BMB) for the Food Security, Ecological Protection, and Climate Change Sectors (FSEPCC)
- ⁶ National Budget Memorandum (NBM) No. 112, issued on December 29, 2011
- ⁷ Issued by DBM, in consultation with the DBCC, as NBM No. 119 on December 27, 2013.
- ⁸ Based on NBM No. 123, the BPF Budget Call for the 2016 Budget, issued on January 28, 2015.
- ⁹ NBM No. 120, issued on January 6, 2014. NBM No. 119, the BPF for 2013, also included a geographic dimension to the budget prioritization by identifying tourism zones (i.e., areas with high potential) and coconut and fishery areas (i.e., those huge numbers of poor farmers and fisherfolk).
- ¹⁰ The identification of these priority provinces is based on the PDP Midterm Update (2013), using data from official poverty statistics as well as disaster risk mapping by the DSWD, the Department of Science and Technology, and the Department of Environment and Natural Resources.
- $^{\rm II}$ Now the Philippine Statistics Authority, as per RA 10625 dated July 23, 2012.
- ¹² For Infrastructure Budget from 2010-2014, figures are based on their Actual Level, from 2015-2016, figures are based on their GAA Level. Actual Level for 2015 is not yet available as of publication, as it will be revised within 2016.
- ¹³ When it was first introduced, it was called "Program Budgeting Approach." The DBM subsequently changed the name of the reform as "program budgeting," defined by international best practices, connotes a different approach where appropriations are assigned for major programs and not "line item" activities and projects (see Linking Budgeting and Results).
- 14 The Department of Tourism led the Program, together with: Finance (customs services), Foreign Affairs (consular and diplomatic services), Agriculture and Health (quarantine services), Public Works and Highways (access roads), Transportation and Communications (airports and seaports), Labor and Employment (human resource development), and the Interior and Local Government (security):
- 15 Amounts for 2006-2015 pertain to GAA Levels while for 2016 to the proposed budget level.

INSIGHT FROM A DBM JUNIOR LEADER

2TBA: Curing the Health Budget

hat you do today can improve all your tomorrows," according to Ralph Marston². The Department of Health (DOH) seemed to have adopted this motto in implementing the 2TBA in preparing its 2016 budget.

The textbook definition of the 2TBA tells us that it is a budgeting approach used in the Budget Preparation Phase. It provides separate discussions and deliberations between ongoing programs or projects and entirely new spending measures and proposals as well as the expansion of the existing ones.

When the 2TBA was first used in crafting the DOH's budget, we were constrained to use the DOH's actual obligation in 2014 as the baseline budget. At 64 percent, the agency's obligation for the year was indicative of "low absorptive capacity," with unmet targets and therefore heavily affecting its beneficiaries. One particular program that the agency had been struggling to implement was the Health Facilities Enhancement Program (HFEP).

The HFEP aims to upgrade the health facilities all over the country in order to address their inaccessibility especially in the barangays. Since the program's implementation, the DOH had been using a needs-based approach, in which the LGUs and their legislative counterparts requested projects to be funded under the program. The DOH was challenged in this particular case because the agency lacked information on the actual needs of the LGUs. The lack of a master plan and a way to monitor the status of the projects contributed to the challenge. As a result, many of the projects were not finished, while some were finished but did not have the personnel complement—no nurses or midwives to look over the patients—and some had no equipment to use.

Accordingly, the DBM Secretary instructed our regional offices to inspect the health facilities in their areas and report their findings to the DBM Central Office. The DOH also conducted a nationwide assessment of the HFEP projects

By Mary Grace G. Darunday¹

to identify the bottlenecks of the program. The results of the inspection only validated the poor planning and implementation of the program. The DOH was then obliged to look for gaps and bottlenecks in their processes that contribute to poor planning and implementation.

The DOH, together with the other agencies, created a Full-Time Delivery Unit (FDU). Headed by the DOH Secretary, the FDU and its DBM counterpart, was tasked to monitor the projects, through releases, obligations, and disbursements and report on a monthly basis the status of project implementation, including its bottlenecks and issues. The DOH committed then that they would address the issues that concerned its absorptive capacity, and likewise created a catch-up plan, which we as the DBM counterparts monitored closely.

The DOH since then has improved their financial and physical performance. For one, in 2015, the DOH's absorptive capacity rose to 87 percent and most of the health indicator targets were being met.

I can now confidently say that the DOH is ready to apply the 2TBA for the 2017 budget preparation. In fact, the DOH already has a roadmap of the HFEP, in which the health agency determined the actual needs of the LGUs and up to the barangay level.

¹ As of this publication, Darunday is a Senior Budget and Management Specialist of the Budget and Management Bureau for the Human Development Sector

² A professional football player in the 1920s, and before his death in 1967 wrote The Daily Motivator, a book on positive motivation and inspiration.

HOW EACH PESO MEETS OUR DEVELOPMENT GOALS

The Budget is the government's blueprint for progress. While striving to craft a Budget based on the country's development goals, the government was able to make the best use of its resources and push agencies to work together in achieving shared outcomes. The Two-Tier Budgeting Approach (2TBA), launched in 2015, combined several reforms into a single process that closed gaps between planning and budgeting.

Two-Tier Budgeting

2TBA weaves together the planning and budgeting processes of the government. The result: a Budget that ensures all the taxpayer's money only goes to carefully planned projects that deliver tangible results for everyone.

Under **Tier 1**, DBM assesses agencies based on their operating needs, the cost of running existing programs and projects, and their ability to use up their budget and deliver on their targets. This step ensures that agencies get only the budget that they need and can spend.

Tier 2 involves assessing agencies' proposals for new projects or expand existing ones. Agencies should be able to convince DBM that their projects are implementable, have direct and measurable impact on the citizens, and are in line with the government's agenda for inclusive development.

Forward Estimates

Budget preparation starts after the government determines its budget ceiling, the amount it can spend in the following year based on factors like projected growth, revenue targets, and deficit path. Based on the agencies' needs and spending performance, the government draws up a three-year forecast of overhead expenses¹ and budgets for their ongoing programs and projects. This practice forces agencies to prepare their budgets within a set amount.

¹Overhead expenses include the cost of daily operations, such as salaries and benefits of government officials, and utilities, such as electricity and rent to keep offices running.



Program Convergence Budgeting

When agencies work as one to meet common objectives instead of competing for budgets, the government works more efficiently. Program Convergence Budgeting reinforces the government's push for a more prudent and targeted spending by fostering collaboration among agencies both in designing new programs and projects and implementing them.

The Tourism Development Program is an example of Program Convergence Budgeting. The program brings together agencies to tap the tourism sector's potential to attract more tourists and bring in bigger revenues, a major driver of economic growth, by constructing access roads to tourist destinations (Department of Public Works and Highways), repairing and building air and seaports (Department of Transportation and Communications), ensuring tourism safety (Philippine National Police), and fast-tracking consular services (Department of Foreign Affairs).

Budget Priorities Framework

The government guides agencies in designing programs and projects based on the Philippine Development Plan and the five priority areas of the Aquino administration: good governance, social protection, economic expansion, just and lasting peace, and disaster risk reduction. Furthermore, they are guided to ensure that their programs serve the poorest and most disaster-prone provinces.

Zero-Based Budgeting

Another strategy to enforce prudent spending involves the impact evaluation of certain existing programs and projects. Using state audits and impact assessment studies, Zero-Based Budgeting removed or scaled down the funding for programs that were inefficient and fraught with leakages. Funds taken out from non-performing programs were then used to fund the more effective ones.

Features on Priority Expenditures:

Funding the Agenda for Inclusive Development



In the last six years, the government under the outgoing administration aligned the annual Budget with the five key results areas of the Aquino Social Contract with the Filipino People. The priority programs and projects that have been funded through the years have been comprehensively discussed by DBM through its institutional publications, particularly the Technical Notes on the Proposed Budget and the citizen-friendly People's Budget (see Fiscal Transparency). The following are feature articles on a selection of programs that demonstrate the outgoing administration's efforts to build a foundation for inclusive development.

The Ultimate MITHI: Leveraging Technology to Improve Governance

Atty. Javier Flores used to temper his expectations of government transactions. When the lawyer asked his paralegal to secure a certificate of incorporation from the Securities and Exchange Commission (SEC) for the law firm he was setting up, he thought the paralegal had to come back before finally getting hold of the certificate.

But the paralegal managed to claim the certificate an hour after he submitted the requirements. "[My] paralegal was still [inside] the SEC when it was released," said Flores (DOF, 2015).

A decade before, securing permits and certificates before the business day ends was unheard of. Now, the agencies have dramatically reduced waiting times through the use of technology. Applying for passports today may still take days to acquire, but the Department of Foreign Affairs has cut the waiting period to at least seven working days. In the past, without an online Passport Application System in place, Filipinos set to travel or work abroad needed to wait for 10 to 20 working days to get their passports.

These developments reflected the outgoing administration's commitment to introduce a new standard in service delivery, and in general, promote a more reliable and honest state of affairs. When frontline services, such as clearances and business permits, are delivered fast and with few requirements, people

get jobs and businesses set up shop faster. Sophisticated systems can also curb, if not eradicate, human discretion.

Guided by these principles, the government rolled out the Medium-term Information Technology Harmonization Initiative (MITHI) in 2012. By fostering collaboration and dialogue among the agencies with similar information and communications technology (ICT) needs, MITHI sought to end turfing and roll out ICT initiatives in a cohesive way.

MITHI supports the co-development or purchase of, among others:

- Cloud-based applications, hardware, and facilities that the agencies can use to improve productivity, transparency, and accountability; and
- 2. Cross-cutting ICT projects that can help the government meet its development outcomes, such as improving education and the ease of doing business.

To tighten the link between ICT planning and budgeting, the government mandated that it would only bankroll proposals aligned with the Information Systems Strategic Plan (ISSP), a three-year roadmap of the government's ICT goals, and the Key Result Areas of the Aquino administration. Through this initiative, MITHI addressed overlaps in ICT programs, reduced

duplication in hardware and software requests, and gave every region a fair chance to benefit from cutting-edge technology. One project the public can look forward to in 2016 is the setup of wireless Internet access points in schools, government processing centers, and other public spaces in 1,435 towns and cities nationwide (Department of Science and Technology, 2015).

International benchmarks recognize the country's efforts to serve better through leveraging technology and streamlining transactions. For one, MITHI itself won the FutureGov Award for "veering away from disparate and redundant systems" and hence, improving governance and service delivery (Department of Budget and Management, 2013). And just recently, the Philippines jumped six places in the Economic Freedom Index, improving significantly in the business freedom category for significantly easing the licensing requirements (GOVPH, 2016).

If MITHI and similar efforts continue, the government can encourage more people like Atty. Flores to do business and help in sustaining our economy's newfound gains.

The Making of Ilocos' Longest Bridge

Aluling Bridge spans only about 180 meters. But people in Cervantes town call it the longest bridge in the llocos region: not in terms of length, but because it took 36 years to be rehabilitated.

"The bridge was destroyed during World War II," Cervantes Mayor Benjamin Maggay said. The Marcos administration tried to reconstruct the bridge, which connects the lowland Cervantes to Tadian town and the rest of Mountain Province in 1977. "Pero hindi natapos-tapos (The reconstruction was never finished)."

The Abra River descends westward to Cervantes, separating the town from Tadian. Delays in the bridge's construction cost the two towns not only of opportunities, but also of lives. "Kahit malakas ang agos ng tubig, nilalangoy namin. Dati, may nalunod nang dalawang teacher (Even if the current was strong, we swam through the river. Two teachers had drowned in the past)," said retired teacher Salvacion Nacis (DBM, 2016).

While there had been countless pronouncements to restart the project, it was only this outgoing administration that walked the talk: Aluling Bridge was finally finished and reopened in 2013.

In his 2014 State of the Nation Address, President Aquino demonstrated his will to invest heavily on infrastructure: "[w]e are well aware that we need infrastructure in order to sustain the momentum of our economy and continue creating opportunities."

Besides inadequate funding, leakages in infrastructure projects dragged down the country's competitiveness. In 2009, the

country was under the global spotlight, albeit negatively, when the World Bank cancelled a \$33 million loan for a nationwide road project after uncovering a cartel (WB, 2009).

To make up for lost time, development organizations urged the Philippines to raise infrastructure spending to at least 5 percent of the GDP. The PDP had proposed that resources be poured in areas with limited and inequitable access to basic infrastructure, including roads that bridge farms to the nearest markets, and air and sea ports that make tourism destinations accessible.

DPWH ensured that its budget for roadworks and other projects is spent prudently and based on the most pressing needs. Its reforms manifested in three ways. First, it sought to stamp out corruption and improve service delivery by doing the right projects, with the right cost and quality, implemented right on time and by the right people. For instance, it curbed fund wastage by establishing cost estimation manuals and simplifying bidding processes. DPWH now requires bidders to submit only five documents from the usual twenty (DPWH, 2011). These changes in procurement attracted a greater number of able bidders and less of "mom and pop" contractors that conspired with others and turned in poorly constructed projects (Kim, 2015).

With such measures, projects, such as the Aluling Bridge, were finished on time and at less cost. DPWH completed the project for P66 million: P29 million less than the approved cost.

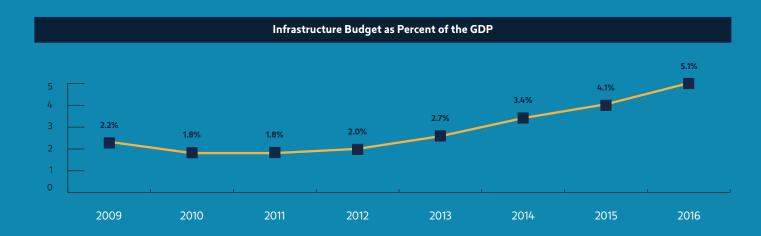
Second, to ensure the quality and cost-effectiveness of projects, it upgraded design standards on roads, bridges, classrooms, and

flood control structures. Roads, for instance, were made 280 millimeters thick under the revised standards, but for the same cost, hence reducing the frequency of repair and maintenance works and saving on money and manpower in the process.

Third, DPWH leveraged technology to effectively monitor projects from planning to roll out. Earlier, it created project management applications, such as the Highway Development and Management Tool (HDM-4) to facilitate impartial selection and prioritization of road projects, including Aluling Bridge (DPWH, 2011). With better planning and monitoring tools in place, DPWH managed to deliver sooner than expected. From completing 55 percent of projects on time in 2010, the agency completed 88 percent of its projects on or before the target date in 2014. Also, 93 percent of the national road network was This bodes well for the future. paved in 2014, towards 97 percent in 2015 (DPWH, 2014).

As soon as Aluling Bridge was unveiled, trade between Mountain Province and Region I was invigorated. With reduced travel times between the two provinces, the coastal towns of llocos Sur gained better access to fresh produce from Mountain Province, while the latter's landlocked towns got the freshest catch from the former. Tourism in these areas is also anticipated to boom.

The bridge also gave sudents access to schools. "Yung dropout rate namin because of typhoons ay nawala na. Nakakatawid na ang mga estudyante para makapasok sa iskwela (We eradicated our typhoon-related dropouts. Students can now cross the bridge to go to school)," said Mayor Maagay (DBM, 2016).



A lifeline for Janet

An itinerant mother, Janet used to get by with alms from passers-by. On cold nights, a beaten-up, collapsed cardboard box was the only thing that separated her and her children from the pavement. Janet and her family had been accustomed to the discomforts of vagrant life, but not the violent gust of wind and rains during typhoons. "Takbo rito, takbo roon kami. Hindi namin alam kung saan kami sisilong (We had to run all over the place, not knowing where to find shelter)," she said (DBM, 2016).

Every president had vowed to reduce or even end poverty. However, poor planning, program design, and beneficiary

targeting undermined previous efforts to take millions of Filipinos out of poverty. Mothers had risked their lives giving birth at home. Children had dropped out of school and worked to help put food on the table. People like Janet remained homeless, with nowhere to sleep at or run for cover when it rained.

The PDP painted a clear picture of the problem the government grappled with, as far as social protection initiatives were concerned. Under the previous administration, the Philippines had 65 social protection programs handled separately by 33 agencies: a situation which resulted in wasteful spending and inadequate results (NEDA, 2011).

In 2008, a conditional cash transfer (CCT) program was launched to bridge poor families from subsistence to selfsufficiency. Named the Pantawid Pamilya Pilipino Program (4Ps), the initiative was patterned after similar initiatives in South America and Africa. Its initial coverage, however, was limited; and it also did not help that the targeting of beneficiaries at the start was not thorough. An assessment done by the Philippine Institute for Development Studies (PIDS) on the initial design of the 4Ps said that the National Household Targeting System (NHTS), from which the 4Ps drew its list, overestimated the number of poor families by at least about 300,000 (Reyes and Tabuga, 2013).

Hence, apart from raising the budget for social services, the Aguino administration fine-tuned the existing social protection strategy. Through Zero-Based Budgeting, it removed duplicating programs and those that brought limited impact (see main chapter—Linking Planning and Budgeting) while improving the design of existing ones, such as the 4Ps.

Under the administration's agenda for poverty reduction and human development, the government consolidated its social protection programs by fostering collaboration. It aligned health and education programs to the 4Ps. To get their respective CCT grants, DSWD required children to attend school and mothers to get regular check-ups.

More importantly, DSWD refined its NHTS for a more precise targeting of the 4Ps beneficiaries. The latest NHTS update accomplished a challenging feat. It covered families belonging to geographically isolated and disadvantaged areas, as well as homeless and itinerant families, like Janet's, who were a challenge to track.

Janet recalled how help came their way: "Noon pong bumabagyo," she said, "may lumapit po sa aming mga taga-DSWD. Ang dami nila, kaya nagulat kami. Tatakbo sana kami. Pero sabi po nila, 'Huwaq kayong tumakbo. Huwag kayong matakot (Once there was a typhoon, DSWD workers approached us. They were so many, so we were terrified. As we were about to run away, they said 'don't run away, don't be afraid)."

Now, that she benefits from the 4Ps, Janet was able to send her children to school and find temporary employment through the Cash-for-Work Program, which prioritizes parent-beneficiaries of the 4Ps.

To pull even more families out of the fringes of subsistence, DSWD further expanded the 4Ps in at least three ways. First, following a PIDS assessment of the program, coverage of 4Ps extended to children up to age 18 or until they finish Senior High School (Reyes and Tabuga, 2013). This move ensures that student-beneficiaries will be able to graduate under K to 12, and also encourages students, especially those who need to support their families, to prioritize school over work.

Second, better targeting under the 4Ps also improved the outcomes of other existing social protection initiatives. The Sustainable Livelihood Program (SLP), for instance, an offshoot of an earlier initiative called Self Employment Assistance sa Kaunlaran or SEA-K, now serves as the graduation program of the 4Ps beneficiaries, in two tracks: micro-financing for small businesses and assistance to find jobs (DBM, 2016).

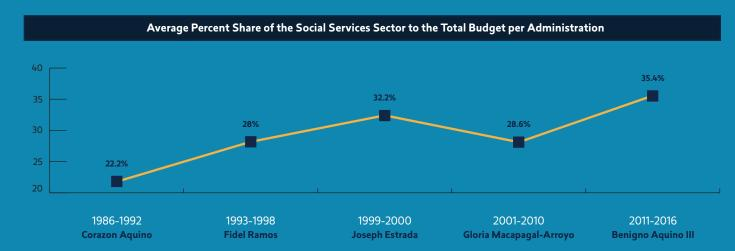
Third, the 4Ps was linked to a multi-agency effort that provides health and nutrition interventions for infants and their mothers. The initiative, called the First 1000 Days Program, is hinged on the 2014 Human Development Report, which stated, "[w]hen investments in life capabilities occur earlier, future prospects are better." The program will provide the 4Ps beneficiary-families immunization and nutritional supplementation for infants, as well as livelihood opportunities for mothers.

Eight years after its launch, the 4Ps is now at par with its international counterparts. But while it proved to be a successful initiative in linking together the government's basic education, poverty reduction, and universal healthcare programs, one challenge to sustaining the gains lies in the integration of other areas of social protection into a single, converging blueprint. Livelihood programs offered by other agencies, for instance, could be closely linked with DSWD's SLP, which relies on the NHTS for target beneficiaries, for better targeting and greater impact.

DBM Director Cristina Clasara pointed out that housing presents another opportunity for collaboration. To improve occupancy rates in housing communities and ensure access of these communities to health centers and classrooms as well as job opportunities, the Human Development Cluster is drafting a resolution mandating that no proposal for housing projects will be approved without the sign-off of the agencies, such as DepEd and DOH, and National Electrification Authority. "This strategy ensures we get to build complete communities," Dir. Clasara said.

73

The Millennium Development Goals ended last year with the Philippines still falling short of meeting some of its key benchmarks. As the world moves toward the attainment of the newly-crafted Sustainable Development Goals, the government should sustain and improve the 4Ps as an anchor program to improve access of Filipinos to health, education, and other social services.



Source: Fiscal Statistics Handbook and Budget of Expenditures and Sources of Financing

Finding gold in green: How the widows of Liguasan started over

Conflict takes root from poverty. It thrives in places like the Liguasan Marsh.

Along the 288,000-hectare stretch of wetlands lives Sarika Pendatu, a widow. Driven by hunger and the community's collective desire for self-determination, her husband joined the Moro Islamic Liberation Front (MILF), and became a commander. Her husband did not die in combat, but her neighbors' husbands did, and were gone too soon (Calengo, 2014)

A known stronghold of MILF forces, Liguasan Marsh remained unutilized in spite of oil reserves said to be lying beneath it (Yacat, 2007). Due to the incessant strife in the area, people like Sarika grappled with the constant threat of displacement, hunger, and death. Scores of women have lost their husbands, who are usually the family breadwinners, due to infighting.

The 2012 Full Year Poverty Statistics supports the long-held view that poverty and conflict are interrelated (NSCB, 2013). Ten of the 16 provinces in the poorest cluster, including the provinces that straddle the Liguasan Marsh, are in Mindanao.

This is a case in contradiction, since the southern regions boast of stretches of fertile soil, mineral-rich mountains, and bountiful seas. But then again, generations of social unrest have prevented the people from making the most out of these resources.

Likewise, other provinces in the poorest cluster have been mired in decades of internal strife. The New People's Army (NPA) exists strongly in parts of Masbate, Northern and Eastern Samar, and Negros Oriental. The Cordillera people in Ifugao and Apayao have been embroiled in decades of struggle for their rights to ancestral domain and self-determination. As a result, development in these conflict areas have always fell by the wayside. People had to constantly flee. Roads, schools, and other public structures were at constant risk of ruin, if not already in shambles. Investors were wary of doing business.

The Aquino administration recognized that peace does not spring from taking up arms, but from putting food on the table, investing in education, and creating opportunities to earn a decent living. It invested heavily in pursuing anti-poverty measures as a complementary track to achieve peace. Two of

these initiatives are the Payapa at Masaganang Pamayanan (PAMANA) and the Sajahatra Bangsamoro programs.

The PAMANA has assisted communities within or near the bases of the NPA, the Revolutionary Proletariat Army, Cordillera People's Army, and the Moro National Liberation Front. In partnership with concerned agencies, the program has provided livelihood assistance, water systems, post-harvest facilities, roads and electrification, to convert guerilla zones into communities that stamp out poverty and attract investments. While the PAMANA is nationwide in scope, the Sajahatra Bangsamoro sought to "accelerate the transition of MILF communities steeped in armed conflict" to a citizenry that actively takes part in and benefits from the government's inclusive development agenda (Aquino, 2013a).

Through a livelihood grant from the PAMANA, Sarika and her fellow widows found gold in green.

Sarika was watching TV one day when she saw a feature on creating bags out of water hyacinths. It sparked an idea: why don't she and fellow widows turn these nuisance plants, which cause flooding during the rainy season, into useful crafts?

With a P500,000 capital, they purchased sewing machines, hyacinth flatteners, and sole cutters to make bags, and footwear. Their products gradually gained attention in trade fairs. "Through God's grace, we were able to sell all our products in fairs," she said (Calengo, 2014).

While the PAMANA and Sajahatra Bangsamoro programs were being implemented, social protection programs, such as 4Ps and PhilHealth insurance subsidies, were also provided in conflict-ridden areas where poverty also exists in a large scale.

The unimaginable happened to Myra Sanday Pendat. A tricycle driver's wife, Pendat delivered her first two children at home. Doing so in a hospital was a luxury. But she gave birth to her third child at a district hospital in Parang, Maguindanao. Her PhilHealth card spared her from out-of-pocket expenses (OPAPP, 2015).

So far, the government's alternative track to build peace and justice are yielding results. The PAMANA program was able to yield 15,230 ongoing and finished projects, transforming communities and the lives of people like Sarika and Myra. The PAMANA investments substantially rose to P12.8 billion in 2016 to continue the development interventions in conflict-ridden areas. The Sajahatra Bangsamoro served 9,311 PhilHealth beneficiaries, 639 students availed of college scholarships, and 5,654 and 557 internally displaced people and rebel returnees were identified for Cash for Work and technical-vocational training, respectively (WB, 2014).

At the same time, greater investments in Mindanao should help sustain peace and development efforts. In particular, infrastructure: DPWH set aside 31 percent (P101 billion) of its budget for Mindanao for 2016 from just about 14 billion in 2011 (OP, 2015). Likewise, the ARMM regional government's budget nearly tripled to P29 billion in 2016 from P10 billion in 2010.

Innovation to Save Lives from Disasters of Biblical Proportions

Biblical accounts say that Noah, as instructed by the Lord, constructed a giant wooden vessel that spared him, his family, and a remnant of all animals in the world from a deluge that turned the earth into one big swamp.

Centuries after, in the Philippines, a project aptly named NOAH saved an entire city from deaths and massive damage to property.

In 2012, Marikina City served as a pilot area of the Department of Science and Technology's Project NOAH or National Operational Assessment of Hazards. The city is a catch basin of rainwater from high-lying towns and cities of Quezon City,

Antipolo City, Rodriguez, and San Mateo. Whenever typhoons batter the city, Marikina River swells, affecting up to 10,000 residents of communities closest to the river and its channels.

In 2009, the city recorded 35 casualties from Typhoon Ondoy. With a real-time and interactive warning system in place through NOAH, the city was spared from any casualty when Habagat (torrential rains) struck Metro Manila in August 2012 (DOST, 2014).

Project NOAH makes use of cutting-edge technology to map out and monitor flood-prone areas, particularly those that lie

along the 18 major river basins across the country including Marikina, and make rainfall and flooding data available online for both emergency responders and the general public to aid in first response, road rerouting, and evacuation. In effect, NOAH transforms these data into actionable information.

NOAH was built in response to the administration's goal of effectively responding to the new normal in weather conditions, which has left millions dead or displaced, and has accounted for billions of pesos in economic damage.

As demonstrated by the case of communities devastated by Supertyphoon Yolanda in November 2012, the degrading state of the environment is felt mostly by the poor, especially communities that live along bodies of water and those others that largely depend on coastal and other natural resources for a living.

Starting 2012, the government began pursuing climate budgeting to align climate spending with the National Climate Change Action Plan (NCCAP) for 2011 to 2028 crafted by the Climate Change Commission (CCC).

The government through the CCC and DBM began with a Climate Public Expenditure and Institutional Review (CPEIR) conducted in 2013 through the support of the World Bank. Subsequently, DBM, in 2014, introduced the tagging of climate expenditures in the Budget according to eight priority areas under the NCCAP: food security, water sufficiency, human security, forest protection, climate-smart industries, sustainable energy, climate finance, and knowledge and capacity development.

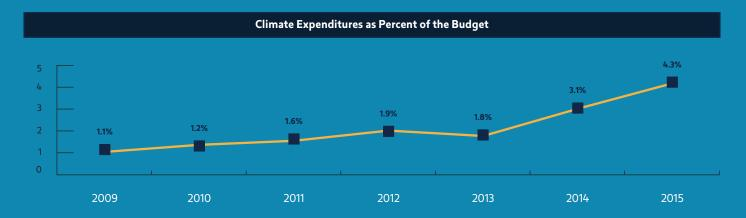
As a result of consciously accounting for all climate-related expenditures, the budget for climate change adaptation and mitigation increased from 0.8 percent of the National Budget in 2008 to 5 percent in 2015. The 2013 CPEIR report entitled "Getting A Grip On Climate Change in the Philippines," expenditures for water sufficiency, sustainable energy, and environmental stability, had made demonstrable gains between 2008 and 2013. The three are also among those with the biggest allocations for 2016 at P70 billion, P33.9 billion, and P10.7 billion, respectively (WB, 2013).

While CPEIR allowed the government to get a firm grasp of priority areas in building resilience to climate change, it also demonstrated two challenges.

First, some priority areas and sectors receive way less funding than needed. While the PDP has emphasized the need to build crop and farmer resilience against climate change, the budget for food security for 2015 made up only 3 percent of climate expenditures.

Second, the government has yet to fully utilize the concept of synergy for its climate resiliency program the way it successfully did with Tourism and Social Protection. For instance, the World Bank report (2013) said "the NCCAP and the PDP are only partially aligned." The same thing goes with NCCAP and the Administration's Budget Priorities Framework.

Hopefully, the introduction of budget reforms, such as the Unified Accounts Code Structure (UACS) and the Program Expenditure Classification (PREXC), coupled with an increasing awareness on adapting to and mitigating the effects of climate change, can increase climate-related spending in the medium term and spare more communities from disasters of biblical proportions.



Source: World Bank

INSIGHT FROM A DBM JUNIOR LEADER

How DBM Supported K to 12

As a budget and management specialist, I have been handling the budget of the Department of Education (DepEd) since 2009. Back then, shortages and gaps in basic education inputs like classrooms, teachers, seats, and textbooks were the major setbacks of the DepEd. These problems mainly originated from the limited funding needed to address these gaps. That the biggest chunk of the annual Budget goes to education that is not even making a dent in addressing the problems on shortages and gaps is to me an irony.

But things changed in 2011, specifically during the preparation of the 2012 National Budget. I remember vividly what transpired when we presented DepEd's budget to DBM's senior officials at the Executive Review Board (ERB) that year. I remember. We were recommending that the agency's budget include the requirements for basic education inputs based on more or less the average amount given each year due to the limited budget ceiling. In the past, pre-ERB, the government usually provided annual budgets, on the average, for the creation of 10,000 teacher positions and construction of less than 5,000 classrooms, among others.

After presenting DepEd's budget proposal that year, Secretary Abad commented, "I don't like to see the usual budget provided for DepEd. [What we need to identify is] how much they really need to address the shortages and gaps. And then we provide the budget for it." According to him, the perennial problem in education would never be addressed if the government continued to provide less than what it truly needed. Likewise, the ERB pointed out that the implementation of the K to 12 Program, which was still a bill at that time, would be hampered by these problems.

Relative to the new marching order from the DBM in 2011, closing the gaps in the basic education inputs was included among the priority programs/projects in the annual Budget Priorities Framework (BPF). Together with DepEd, we, in the

By Benjieleth M. Zuñiga¹

DBM, started to reshape the budget for basic education. We adopted the parameters and standards shown in the Medium Term Expenditure Plan (MTEP), as crafted by Chat Manasan of Philippine Institute of Development Studies (PIDS). The MTEP provides that the budget for basic education must be based on current enrollment data using the Basic Education Information System (BEIS), the service standards (i.e., Teacher – Student Ratio), and the standard cost for delivering basic education inputs. In addition, we also utilized the long-overdue Boncodin Formula in the computation of Maintenance and Other Operating Expenses (MOOE) requirements of Schools, Division Offices, and Regional Offices. Through the help of these new systems, the budget of DepEd is now more logical and rational, and addresses the real needs of the education sector.

With the sincere desire and perseverance of the DBM management to support the K to 12 Program and the newly adopted budgeting systems for basic education, DepEd's budget has increased from P 175 billion in 2010 to P 437 billion in 2016—a 14 percent increase in six years.

Time and again, this administration kept on iterating the agenda of "spending on the right priorities," and DBM has stayed true to this principle through such programs as the K to 12 Program. Funding the K to 12 Program is still a work in progress—it will go through many changes along the way. There will still be lingering problems, such as shortages and gaps in classrooms or teachers as enrollment increases. Though such problems may appear in a small scale, the government will pursue effective solutions to make the youth's learning experience easier and more valuable.

77

¹ As of this publication, Zuñiga is a Supervising Budget and Management Specialist of the Budget Management Bureau for Human Development Sector.

INSIGHT FROM A DBM JUNIOR LEADER

How We Hiked the Numbers for Infrastructure

AIA-1 rated world's worst airport. LRT-1 downgrades operations due to technical problems. MRT suffers signaling problem anew and its operations limited.

You must have heard or read these horror stories about our major transportation systems. Probably, you have asked why these issues have persisted and what the government has done to address them. This article tries to provide you with some answers, but only on how the DBM takes part in addressing our transport problems.

The transport infrastructure has been put in the list of priority programs of the Aquino administration. Spending on infrastructure has cumulatively grown by 245.4 percent from 2010 to 2015. Infrastructure outlays for 2015 represent 4 percent of GDP. For 2016, the government has budgeted 5 percent of the GDP to boost infrastructure.

The DOTC is the lead agency mandated to develop and implement integrated transport infrastructure projects. The agency has delivered the following: Laguindingan International Airport, which opened in 2013; the full operationalization of the Ninoy Aquino International Airport (NAIA) Terminal 3 in 2014; the rehabilitation of the NAIA Terminal 1, completed in 2015; and the implementation of the Contactless Automatic Fare Collection System or the use of "Beep" cards in LRT Lines 1 and 2 and MRT Line 3 in 2015.

The DOTC is working on the Puerto Princesa International Airport Development Project; the New Bohol (Panglao) International Airport Development Project; the LRT Line 1 South Extension Project to Bacoor, Cavite; the LRT Line 2 East Extension to Masinag, Antipolo; and the MRT 3 Rehabilitation and Capacity Expansion, among others.

From 2012 to 2016, the national budget for transport infrastructure increased, from P13.9 billion to P29.3 billion, respectively, with a dramatic increase in 2014 at P33.1 billion and again in 2015 at P34.3 billion.

By Evita E. Daquioag¹

How did the DBM arrive at these amounts? Arriving at these budget figures took major considerations, and lot of analytical thinking, too, to be able to recommend a budgetary level for a specific program or project, especially for infrastructure.

The process starts from an evaluation done by a DBM budget analyst. As one, I evaluate the budgetary requirements of the agency's proposed programs and projects in the preparation of the annual national budget. In the evaluation, we consider the absorptive capacity or the agency's ability to utilize the budget. We look at the required approvals and clearances from other government agencies, such as the NEDA, for a project's viability and feasibility. The most critical matter that we consider is the country's limited fiscal resources, which therefore requires prioritization of projects, among others.

We prioritize ongoing or existing projects in order to support their completion. Funding for new projects are accommodated against the fiscal space—the remaining funds after all ongoing and existing programs and projects have been considered, as we also look at what can still be accommodated considering the projects of other agencies. Our task at the DBM does not end at the allocation of funds—we also monitor their utilization. We need to know in detail what the DOTC, for example, has accomplished using the funds allocated as input to the DBM's budget review and assessment of the agency's performance.

The DOTC faces the ultimate challenge of delivering the targeted outcomes. It is easy for the public to know when infrastructure projects are being delivered by the agency: they just have to look with their own eyes.

INSIGHT FROM A DBM JUNIOR LEADER

How we Revamped the DA Budget through Paggugol na Matuwid

Did you know that, despite a 61-percent increase in 2014 from its P46.080-billion budget in 2011, the rate at which the DA used up its budget increased by only four percentage points (71 percent in 2011 to 75 percent)?

In line with "Paggugol ng Matuwid," our team has been reforming the DA budget since 2012—fleshing out lump sums, restructuring major programs, releasing the budget directly to the implementing units—especially the projects under the National Irrigation Agency (NIA), in an effort to shield the budget from politics, and to ensure farmers and fisherfolk benefit from its banner projects. At one point, we frontloaded the 2012 DA budget to support their "100 percent Rice Self-Sufficiency Program." But the program made little progress. Secretary Abad tried to salvage the situation by recommending a massive restructuring. His pronouncement led me to the biggest task I've handled as a budget analyst. The secretary's tall order for our team was to assess not only the Rice Program, but also the entire DA budget; and for all we know, the DA is such a complex agency, with several major projects to carry out and a score of offices to manage.

The DA would accept our recommendations, save for one thing: it still allocated much of its budget to the Rice Program despite its underperformance.

Using ZBB, we reviewed the DA's 2015 proposal down to the provincial level, hinging our assessment on parameters and assumptions we crafted in collaboration with the NEDA. Guided by Usec. Laura Pascua, we assessed the 2015 budget and fine-tuned the agencies' priorities based on the Agricultural Development Framework crafted by DBM and NEDA: consistency with the government's goals on reducing poverty and creating jobs; and alignment with the sectoral outcomes as spelled out in the Updated PDP, such as increasing yields of farmers and fisherfolk, creating additional forward linkages to Industry and Services sector, and increasing farmers' resilience to climate risks.

We crafted our prescriptions for major programs with two things in mind: geographical prioritization and sub-sectoral performance.

By Karen H. Madrigal¹

We ranked all provinces based on the 2000 to 2013 crop production data from the Philippine Statistics Authority. We hinged the number of priority provinces on the sectoral goals set in the PDP. Hence, we had to include all provinces for the National Programs on High Value Crops and Fisheries; and, for the National Rice Program, focus on the top 44 rice-producing provinces.

Besides PDP, we referred to the Budget Priorities Framework to further help us identify the right interventions for DA. Our strategies include the following:

- (1) Providing initial funding support only to priority provinces and giving additional funding to only to provinces with clear strategies to increase yields for the next year;
- (2) Strengthening the linkages between the agriculture and fisheries sector to the industry and services sector to scale up the value of farmers' yields; and
- (3) Lodging agricultural infrastructure such as irrigation and farm to market roads to agencies with better capacity for rollout, such as NIA and the DPWH, respectively.

Formulating the 2015 DA budget gave me the hardest time. We had countless sleepless nights. We spent a whole week in the office at the expense of quality time for our families.

All the tears, sore muscles, and worn-out minds paid off when we heard Secretary Abad's compliments during one Executive Review Board hearing: "Galing nyo, parang kayo na ang gumawa ng budget ng DA (You're so good, you practically did the DA's budget)." However, the more challenging part of our task is seeking the DA's buy-in. The agency reacted violently. We understood, especially since we were introducing something new. But we were able to strike a compromise.

The challenge now is to change the culture that has got in the way of proper prioritization. By reducing as much legislative influence over the Agriculture budget as they did with other agencies such as DPWH, DA would be able to rid the budget from parochial interests and hence best serve the interests of our farmers and fisherfolk.

¹ As of this publication, Madrigal is a Senior Budget and Management Specialist of the Budget and Management Bureau for Food Security, Ecological Protection, and Climate Change Management Sector

79

¹ As of this publication, Daquioag is a Senior Budget and Management Specialist of the Budget and Management Bureau for Economic Development Sector.

INSIGHT FROM A DBM JUNIOR LEADER

RSBSA: How We Finally Put Our Farmers and Fisherfolk on the Map

former Department of Agriculture (DA) Secretary once said, "We must look at the farmers first. After all, more than the doctor, more than the lawyer, we need the farmer. Because we need a doctor or lawyer only a few times in our life, but we need a farmer three times a day."

Despite their crucial role in producing our daily food, farmers and fisherfolk are the most underrated members of our workforce. In an agricultural country like the Philippines, they remain among the poorest of the population and endure the consequences of our agricultural sector's sluggish growth. Moreover, the weak adoption of innovative farming practices and the lack of access to credit and insurance for farmers and fisherfolk have hampered their development. To address various challenges in the sector, the Aquino administration identified a critical starting point—to find out exactly who and how many farmers and fisherfolk there are, and where they live.

Hence in 2011, DBM led an inter-agency effort to create the Registry System for Basic Sectors in Agriculture (RSBSA): an electronic compilation of basic information on farmers, farm laborers, and fishermen. The RSBSA was piloted in 20 provinces, but by November 2012 it had covered an additional 55. Only staff of national government agencies could access the main database, upon the endorsement of the head of the agency or any authorized representative to protect the identity of the beneficiaries. As we implemented the registry, we asked a group of its direct users from the DA for feedback on its usefulness and impact. One user told us that "When the RSBSA was introduced, particularly when [it was] included in the special provisions under the budget of the implementing agencies, the rate of availing loans and insurance increased because identified target beneficiaries increased. It is effective in providing direct and immediate assistance to the poor. Moreover, it minimizes the possibility of leakages in the number of beneficiaries."

By Jezelle Neth R. Amante¹

Like any program, RSBSA had its share of challenges, such as the accessibility of agency-owned databases that were not part of the Registry. Also, LGUs worried that beneficiaries would only include farmers who were allied with incumbent leaders. Hence, DBM updated the database to ensure the completeness and integrity of the Registry, known as RSBSA 1.1. Until today, government planners and policy makers use it as a guide to formulate new policies for agricultural development.

As a budget analyst handling the DA, which directly receives feedback on this reform, I am confident in the usefulness of RSBSA in preparing a more informed budget proposal. It fleshes out the "kuwento sa likod ng kuwenta" or the story behind the figures. RSBSA likewise strengthens the integrity of the data on the agencies' target beneficiaries. Since the registry identifies farmers and fisherfolk that the agriculture sector serves, it minimizes duplication and improves the suitability of programs to these beneficiaries. While it still may have a few loopholes, the positive comments received so far should motivate the next administration to retain and strengthen the registry. To improve RSBSA, the government should update it regularly and link it with existing databases such as those of the DA, rather than defer its use due to a lack of other information needed.

Through RSBSA, the government can now directly look after the hands that feed us. By leading the creation of the registry, DBM has concretely shown that investing in the right people and spending on the right priorities are at the core of its reform agenda. More importantly, by systematically identifying farmers and fisherfolk, we recognize their indispensable value to our agricultural sector.

THE END OF PORK AS WE KNOW IT

"Akala po ng iba, pera nila ang PDAF, na puwedeng gastusin kung paano nila gusto. Pero mali po ito: pera ng bayan ang pinag-uusapan dito, at sa bayan dapat—at hindi sa ilang gahaman lamang—ang pakinabang nito."

President Benigno S. Aquino III

Statement on the Abolition of PDAF (2013)

On August 23, 2013, primetime soap operas came to a temporary halt with a message from President Benigno Aquino III.

His message marked a critical point at a real-life drama unfolding at that time. About a month before, six whistleblowers exposed a scam that involved the systematic pocketing of the Priority Development Assistance Fund (PDAF) by dubious foundations and non-government organizations (NGOs). A government audit (COA, 2013) covering the last three years under the previous administration confirmed the brazen practice. The turn of events infuriated the public, and they took their outrage to the streets.

While President Aquino recognized the noble intentions behind the PDAF—that is, to empower the legislators to identify key projects that local government units could not fund—he acknowledged the susceptibility of the fund to abuse. Moreover, the pork barrel system had been used by the previous presidency to transact deals with legislators in order to stay in power. He also saw the need to replace the PDAF with a new system that allocates resources more rationally, according to the needs of the citizens and in the most transparent manner.

On national television, President Aquino boldly announced: "Panahon na po upang i-abolish ang PDAF (2013)."²

Three months later, on November 19, the Supreme Court struck the 2013 PDAF as unconstitutional. The Court said that this fund broke constitutional bounds as it allowed solons to intervene in the implementation of the Budget. Also declared unconstitutional were Congressional Insertions, specific provisions of the Malampaya Fund and the President's Social Fund (PSF), which allowed legislators to intervene in the implementation of the Budget.



¹ As of this publication, Amante is a Budget and Management Specialist II of the Budget and Management Bureau for Food Security, Ecological Protection, and Climate Change Management Sector.

Empowering Citizens • Internal Control

"Post-Enactment" Intervention is Unconstitutional

"The Court renders this Decision to rectify an error which has persisted in the chronicles of our history. In the final analysis, the Court must strike down the Pork Barrel System as unconstitutional in view of the inherent defects in the rules within which it operates."

Supreme Court of the Philippines

IN BELGICA VS. EXECUTIVE SECRETARY (2013)

Loosely defined, pork barrel is a fund or budget item over which a legislator has discretion over its allocation and use.³ For the High Court, the PDAF and its previous incarnations were steeped in a tradition of misuse: a fact that was recognized by the government itself, through the COA Report and even the reforms introduced by the Executive to bring more rationality in the use of the fund (COA, 2013).

Moreover, the Court found that the PDAF and its previous forms were unconstitutional as these violated the separation of powers, i.e., the power to execute the Budget rests solely on the Executive.

The PDAF, Congressional Insertions, and other fund sources and practices, which allowed legislators to identify programs and realign funds after the GAA had been passed, breached the Constitutional limits assigned to Congress. For one, as the PDAF was lump sum in nature, and the details of which were to be identified by the legislators during the implementation phase, it enabled legislators "to wield, in varying gradations, non-oversight, post-enactment authority in key areas of budget execution (Supreme Court of the Philippines, 2013)."

The lump-sum PDAF also created a system wherein specific budget items were not "textualized" into the Budget law. By breaching the "prescribed procedure of presentment", i.e., that appropriations were detailed as line items in the Budget—the PDAF deprived the President of his power to veto specific budget items. Through the PDAF and other forms of pork, Congress also unduly delegated its authority—to collectively authorize the expenditure of public funds—to individual legislators "by giving them personal, discretionary funds (Supreme Court of the Philippines, 2013)."

These same features, according to the High Court, diluted the Congress' oversight function. "The fact that...legislators are given post-enactment roles in the implementation of the Budget makes it difficult for them to become disinterested observers when scrutinizing, investigating, or monitoring the implementation of the appropriation law (Supreme Court of the Philippines, 2013)."

The High Court also emphasized that the "inherent defect in the system" of the PDAF and other forms of pork perpetrated inequity (2013).

Back in 1994, the High Court had argued that pork, then in the form of the Countrywide Development Fund (CDF), "attempted to make the unequal equal (Supreme Court of the Philippines, 1994)." However, in its 2013 decision, it noted that the parameters under which the CDF was distributed among legislators were definitely not based on economic or geographic factors. To illustrate: under the GAA, the conflict-ridden and resource-constrained province of Basilan would get just the same CDF allocation as the revenue-rich city of Makati (Chua, Coronel, Cruz and Rimban, 2004). Similarly, the High Court (2013) also said that the PDAF "subverted genuine local autonomy" because it authorized legislators—who are national officers—to intervene in local affairs: the exclusive arena of the local government units (LGUs).

Pork Perpetrates Inequity

Because its defects, the pork barrel breeds inequity in the distribution of the Budget.

Noda (2011) defined two "mutually conflicting characteristics" of the pork barrel system that bring about economic inefficiencies. The first is universalism, when resources are distributed uniformly across districts. In this case, legislators engage in the so-called "mutual back-scratching" in order to receive equal slices of the pie, "whether such level of funding is truly necessary in their districts." The second, particularism, is when representatives lobby with the central government to try to secure more resources. The result is differences in funding across the regions—not only because a locality has greater needs than another, but more so due to their "closeness," so to speak, to the center.

In emphasizing that pork barrel is not a mere fund in the Budget but "a series of dynamic processes" of political interaction between the President and local politicians, Noda (2011) identified the following forms or "stages" of pork barrel politics. These forms, in a way, draw parallels with the unconstitutional acts that the High Court had declared.

Lump sums. The quintessential example of such form of pork is the PDAF, which equally distributed resources for the pet projects of legislators, both district representatives and nationally elected solons (i.e., senators and party-list representatives). Noda observed that while the PDAF and its earlier forms "had an ample policy rationale, the fund turned into a mere cash dispenser for the legislators (2011)." In the case of the PDAF, funds were only broken down and released after the legislators submit a list of projects to be funded by their respective allocations: a situation that, the High Court had emphasized, violated many constitutional bounds between Congress and the Executive. This practice of identifying projects post-enactment also hampered the timely and efficient use of funds for local development: the PDAF and other lump-sum funds required DBM to issue special allotment release orders (SARO) prior to release.

Congressional Insertions. Besides the PDAF, the legislators lobbied for a share of the budgets of crucial line agencies, to expand the amount of allocations at their disposal. Noda (2011) said that the legislators lobbied for such insertions by seeking to reallocate some budgetary amounts, as proposed by the President, on other programs or projects. It is also an open secret that well-positioned legislators—those who had leadership positions, those allied with the majority, as well as those who were more veteran or senior—were able to secure more insertions than the others. However, the long-standing practice of Congressional Insertions took a more perverse form: the manipulation of automatically appropriated allocations for debt service. By tweaking foreign exchange assumptions to artificially reduce the debt service pot, legislators created more room for their insertions (Noda, 2011).

Disbursement Specification or Impoundment

Pork barrel politics had not only come from the allocation of a pot of resources per legislator or the insertion of their pet projects in the Budget. As Noda (2011) pointed out, it also rested on the power and practice of the President to release—or withhold the release—of such allocations as a way of securing greater political influence. As noted earlier, the release of the PDAF required the processing of the SAROs. Secretary Abad (2014) had said then that the SARO "had gained notoriety as the document that signified the completion of a clientilistic exchange between the executive and the legislators." Noda, as well as the Supreme Court, identified the existence of the "Presidential pork barrel," from where additional allocations for legislator-initiated

projects were sourced—if the President so chose to fund such projects. These included the Malampaya Fund and the PSF, as discussed earlier; as alleged by Noda (2011), Special Purpose Funds (SPFs) and the use of savings (see Budget Integrity and Accountability).

Initial Allocation

Political intervention may occur while the various government agencies drafted their respective budget proposals. Ideally, such proposals are formulated based on realistic projections on the agencies' day-to-day operations as well as the requirements of programs and projects vis-a-vis the development goals that these seek to attain (see Linking Planning and Budgeting). Noda (2011) flagged the possibility that legislators might have taken advantage of the budget preparation stage to clinch additional allocations for their districts, however, "there is an inherent difficulty in observing the existence of pork-barrel politics at such an initial stage of budget formulation." It may also be argued that legislative intervention in budget formulation was not clearly invalidated by the Supreme Court decision in 2013, though a possible counter-argument is that the budget preparation phase, like budget execution, is the sole responsibility of the Executive.

A Scandal Erupting from a History of Misuse

The pork barrel had skewed the rational process of allocating resources to meet the country's development needs. Historically, it had opened avenues for pillaging the Budget. The Supreme Court decision, after all, came at the heels of a public scandal, which underscored the propensity of the pork barrel to become a magnet of greed.

Sometime in the middle of 2013, a series of journalistic exposés revealed a mafia-esque conspiracy. The accomplices involved the legislators and their conduits—most notoriously, a certain Janet Lim Napoles—who used dubious Non-Government Organizations (NGOs) as fronts to siphon money off the state coffers. As affidavits of the six whistle-blowers claimed, Napoles "swindled billions of pesos from the public coffers [of the] government using no fewer than 20 NGOs for an entire decade (COA, 2013)." It would later be revealed that senators and congressmen who funded Napoles' ghost projects with their PDAF allegedly received billions in kickbacks.

Empowering Citizens • Internal Control

The COA Special Audit of PDAF (2013) affirmed such questionable scheme and revealed the systemic defects that enabled such syndicates to thrive. Released in August 16 of that year, the special audit probed into the use of the PDAF and Various Infrastructures including Local Projects (VILP)—a lump-sum fund in the DPWH budget—between 2007 and 2009. Among the discomfiting findings, the following were the most disturbing:

A Sampling of Key Findings of the COA Special Audit

- Amounts released to some legislators exceeded their respective allocations;
- A number of legislators endorsed 772 projects for implementation by 82 NGOs with non-existent permits and addresses, and where their
 relatives or they themselves sit as incorporators;
- "Projects" were constructed in private lots;
- The funds were transferred to NGOs without authorization from an appropriation law or ordinance; and
- Procurement for the supposed projects also "were not compliant with law."

Abad (2014) had said that while the abuse of the PDAF and its predecessors was nothing new, the PDAF Scam of 2007 to 2009 "plumbed new depths and showed an uglier dimension of 'pork barrel' abuses." Abuses in the past (see box) entailed percentage commissions or markups on actual yet substandard projects. In contrast, the recent "innovation" entailed the transfer of entire amounts between conspiring parties, with nary a benefit to supposed beneficiaries—farmers, fisherfolk, and other poorest sectors.

A Brief History of Philippine Pork

Legislators and the beneficiaries of their pet projects had argued that not all of pork barrel funds had gone straight to the politicians' pockets (Chua, Coronel, Cruz and Rimban, 2004). However, the long history of misuse by some legislators had gained infamy for the pork barrel. The source of corruption through the years had been the same discretionary nature under which PDAF and its predecessors operated.

Product of American Colonization. The use of the term "pork barrel" could be traced to the Pre-Civil War Era in the United States, when black slaves received barrels of salt-cured pork from their masters. Eventually, it was used "to compare the actions of American legislators in trying to direct federal budgets in favor of their districts... [through] political bills that 'bring home the bacon' to a legislator's district and constituents (Supreme Court of the Philippines, 2013)."

The concept of pork barrel in the Philippines was undeniably a product of American colonization. On paper, it sought to ensure that development reached the countryside. Unfortunately, like its American origin, pork barrel became a tool for patronage.

Pork barrel, in its primordial form, was borne out of the Public Works Act of 1922. The construction of national roads and bridges, national buildings, beacons, lighthouses, and similar projects fell under the jurisdiction of the Director for Public Works. However, projects, such as police barracks, local roads, artesian wells, wharves and piers, and telegraph and telephone lines, were under the jurisdiction of the legislators. The use and distribution of funds for the said types of projects required the post-enactment approval of both chambers of Congress. This latter menu of Public Works allocations became known as the forerunner of the infamous pork barrel (Supreme Court of the Philippines, 2013).

Pork in the Time of Martial Rule. The Public Works Fund went on uninterrupted for 50 years, save for the outbreak of World War II in 1942 and a Congressional stalemate in the late 1960s. However, upon declaring Martial Law in 1972, former President Marcos effectively clinched sole control over the legislature, including the Congressional power of the purse. This juncture also meant pulling the plug on pork, but not for long.

In 1982, the Batasang Pambansa introduced a lump-sum item in the GAA called Support for Local Development Projects (SLDP). Chua and Coronel (in Chua, Coronel, Cruz, and Rimban, 2004) the SLDP worked much like pork. The assemblymen would submit a list of preferred projects to the then Ministry of the Budget, which Marcos authorized to approve projects. The ministry would then release notices of allocation to the Ministry of Local Governments, which issued checks to the city or municipality treasurers to pay the suppliers for the projects.

Countrywide Development Fund. The SLDP ended with the ouster of Marcos in 1986. Three years after, however, the administration of President Corazon C. Aquino introduced the Mindanao and Visayas Development Funds to bankroll development efforts in the said regions.

When the senators and the district representatives in Luzon complained about not receiving a similar funding, the government decided to create a Countrywide Development Fund (CDF) for "small local infrastructure and other priority community projects" nationwide. With an initial allocation of P2.3 billion, the initial batch of CDF was released in 1990.

In 1996, Marikina City Representative Romeo Candazo— an anonymous source that time⁴—blew the lid off an anomalous practice wherein huge sums of public funds went to some legislators' pockets in form of "kickbacks." The kickbacks would consume up to more than half of a project's budget, leaving little money for the actual implementation. The Philippine Daily Inquirer ran a story on congressional kickbacks based on his exposé ("Congress kickbacks: how much for whom," Aug. 13, 1996).

Rep. Candazo's revelations would be supported by tales of corruption.

In agencies such as DepEd, congressmen received kickbacks not from textbooks but from supplementary materials, such as maps and charts. Journalist Yvonne Chua (in Coronel, 2000) reported that publishers could only get 35 percent of the total cost of producing these materials since the rest would go to kickbacks. Of the 65 percent that went to pay-offs, lawmakers would get as much as 40 percent.

As if it Never Said Goodbye. When movie star-turned-politician Joseph Estrada won the Presidency in 1998, he declared he would put an end to the pork barrel. However, not more than a year since he assumed his post, the public saw the return of the pork barrel.

These took the form of the Food Security Program Fund (P1.52 billion), the Rural/Urban Development Infrastructure Fund (P5.46 billion), and the Lingap Para sa Mahirap program (P2.5 billion) under the 1999 GAA. The third fund—an ambitious program seeking to provide the poor with food, shelter, and livelihood—fell victim to ineffective targeting and patronage politics. The congressmen lobbied for a share of the said fund supposedly for their indigent constituents. As a result, about 68 percent of the fund ended up under the control of the members of Congress. The selection of beneficiaries had become politicized, as it was hugely contingent upon the local politicians (Galang, 2001). The project's poor design, according to a World Bank assessment "effectively vests control on allocation of the lion's share of the funds based on political (patronage) considerations (2001)."

In 2000, the pork would officially take a new name: the PDAF.

Just like how most former presidents used prior forms of pork, former President Arroyo used the PDAF reportedly to gain the support of Congress. The former president also allegedly misused her "presidential pork"—including the Malampaya Fund and the PSF, which the Supreme Court reformed in 2013—to secure the loyalty of solons, local officials, the military, business cronies, and even church officials. Such strategy shielded her from threats against her presidency (Hutchcroft, 2008; Abad, 2013). In turn, legislators used their pork to gain the support of their constituents and the local powerbrokers.

Such practices confirmed how the illicit use of pork barrel had become deeply embedded in the country's political praxis that it perpetrated a cycle of subservience to traditional overlords of political power.

Attempts to Rationalize Pork Until its Abolition

Before the unprecedented abolition of the PDAF in 2013, the administration of President Benigno S. Aquino III had endeavored to rationalize the controversial fund.

First, the administration sought to make the allocation more transparent. For one, the allocations per legislator—P70 million per representative and P200 million per senator—were only based on a "gentlemen's agreement" in the past and, thus, enabled certain legislators to get more funding than the others. The Special Provisions of the PDAF under the GAA since 2010 had clearly specified these allocations. Moreover, as the "pork" was previously divided into two—the PDAF for "soft" projects, such as medical assistance and scholarships, and the DPWH-VILP for "hard" or infrastructure projects—the

administration consolidated all of these under the PDAF for greater clarity.

To ensure that the PDAF projects only catered to social development, the government rationalized the menu of projects from which legislators could spend their allocations. Allowable soft projects included scholarships, training-for-work programs, purchase of rescue and patrol vehicles, and support for the One Town, One Product initiative. Infrastructure projects chargeable against the PDAF included roads, farm-to-market roads, public markets, housing units, irrigation for farmers, and flood control structures. Apart from rationalizing the PDAF menu, the government also introduced safeguards to ensure that the fund was used for worthwhile projects. For one, it introduced a provision

Empowering Citizens • Internal Control

that required legislators to prioritize constituents from their poorest localities in allocating their PDAF. It also required infrastructure projects to follow technical standards: for instance, farm-to-market roads must be aligned with the DA's Farm-to-Market Road Network Plan.

The government leveraged technology to improve the system in releasing the PDAF and to enable citizens to monitor releases. In 2011, DBM launched the Electronic Transparency and Accountability Initiative for Lump Sums (eTAILS) to digitize the process of releasing the SAROs for the PDAF: a process that was manually done in the past and which was susceptible to errors and fraud (see Fast and Efficient Budget Execution). The system also allowed DBM to automatically post information on releases online through a portal in its website (pdaf.gov.ph). Through this online site, the citizens could track the status of PDAF-funded projects, and give feedback on the progress of the projects by posting comments or uploading photos (see Fiscal Transparency). The disclosure portal on the PDAF releases was still available online even after the abolition of the fund.

At the same time, the administration had already been moving to rationalize the so-called "Presidential Pork Barrel." First, it used the Malampaya Fund (see Budget Integrity and Accountability) only for energy development-related projects. The President also became more stringent in the use of the PSF. Since 2010, the government had also worked to reduce lump-sum funds and the SPFs in the Budget (see Budget Integrity and Accountability): this policy, among others, enabled the introduction of the GAA-as-Release Document and other reforms to streamline budget execution (see Fast and Efficient Budget Execution). As for the savings, the government leveraged these to address the spate of underspending that began in 2011; however, the implementation of the Disbursement Acceleration Program generated its own controversy (see The Aftermath of DAP).

The revelation of the 2007-2009 PDAF Scam, however, compelled the administration to shift gears: from trying to rationalize pork to outright ending it.

In his August 2013 speech, in which he announced the abolition of the PDAF, President Aquino also instructed the prosecution of perpetrators of past abuses, and the withholding of the unreleased PDAF for the fiscal year pending the Supreme Court's decision. He also announced parameters and measures "to create a new mechanism to

address the needs of [legislators'] constituents and sectors, in a manner that is transparent, methodical, and rational, and not susceptible to abuse or corruption (Aquino, 2013)."

Under the new mechanism, the legislators may identify and suggest projects for their districts, but under the following conditions: that these projects would have to go through the budget legislation process; that these would be spelled out and enacted as line items in the Budget; and that there would be set standards for such projects—including the posting of bids and notices online, as well as barring the NGOs and certain GOCCs from receiving such funds. Related to the latter, the government, through the GCG, eventually abolished the GOCCs that had been involved in PDAF-related abuses.

The development of such new mechanism, however, was preempted by two landmark events: the November 2013 decision of the Supreme Court to render the PDAF unconstitutional; and weeks before that, the onslaught of Supertyphoon Yolanda, which required additional funding for reconstruction and rehabilitation.

The Congress and the Executive heeded the writing on the wall. First, as the High Court ordered some P14.6 billion in unutilized PDAF under the 2013 GAA to be returned to the Treasury, Congress passed a supplemental appropriations law⁵ that reallocated the amount to rehabilitation and reconstruction. Second, through a joint resolution,⁶ Congress suspended the one-year validity of appropriations in the 2013 GAA in order to allow the expenditure of P14.6 billion and other calamity response funds into 2014. Third, on the P25.2 billion originally earmarked for the PDAF in the 2014 Proposed Budget, the Executive and Congress worked together to reallocate the said amount to the Calamity Fund and to the regular social and economic development programs of key departments.

How the 2014 PDAF was Reallocated

- P1 billion for the Calamity Fund
- P4.12 billion to CHED for scholarship assistance to students
- P3.25 billion to DOH for hospitalization and medical assistance
- P1.02 billion to DOLE for its special program for the employment of students
- P1.03 billion to TESDA for training-for-work scholarships
- P4.09 billion to DSWD for burial, transportation, and food assistance
- P7.26 billion for local infrastructure projects, spelled out in detail
- P3.17 billion of the original PDAF allocation was removed from the GAA7

The Birth of a New Pork, or a New Relationship of Accountability?

"The Supreme Court's decision enforces the collective and individual boundaries of government institutions around the budget process: the executive proposes and implements the Budget; Congress approves the Budget and exercises oversight. The real challenge, however, is implementation."

DBM Secretary Florencio B. Abad

ON THE CUSP OF BUDGET TRANSFORMATION (2014)

The abolition of the PDAF and other forms of pork barrel in 2013 paved the way for a new milieu in the Philippines' budget process. The period also saw the introduction of bold PFM reforms, which "rebalance power around the budget process—away from elite interests that have dominated it, and toward the empowerment of citizens (Abad, 2014)." These reforms have so far introduced greater transparency and accountability, and established mechanisms to ensure that development reaches the communities that are most in need.

However, are these reforms enough safeguards to shield the budget process from arbitrary and parochial politics?

The public needs to be assured that interactions between Congress and the Executive remain within the bounds of the Constitution. It must also be acknowledged that the legislators—as elected representatives of their districts or sectors—are expected by their respective constituents to champion their needs in the allocation and use of public funds. Still, there are existing mechanisms, as well as new ones, that can be potentially leveraged to meet these seemingly conflicting imperatives.

First: venues that most legislators have underutilized are the local development councils (LDCs) and the regional development councils (RDCs). The Local Government Code of 19918 authorizes district congressmen to attend or send a representative to the LDCs, especially in formulating the Local Development Plan (LDP) of their respective localities. The LDP serves as a blueprint of social and economic goals of an LGU, which forms the basis of local budgets. These LDPs also feed into the RDC's process of formulating regional development plans. By engaging the LDC and the RDC, legislators can ensure that their constituents' needs are considered in these plans. Through their involvement, the legislators are put in a better position to scrutinize the National Budget in line with the needs of their respective localities and regions.

Certainly, the local budgets could only fund so much: not all the LGUs have hefty coffers to make the necessary investments in infrastructure and social protection. However, it must be noted that the Aquino administration introduced reforms, such as the BuB and the integration of the planning and budgeting processes of RDCs in the national budget process: these potentially provided legitimate venues for the legislators to input their local needs in the preparation of the National Budget. Anecdotal reports had it that some legislators had begun to actively participate in the RDCs after the PDAF was abolished.⁹

Internal Control • Empowering Citizens • Internal Control

The Supreme Court decision on the PDAF was silent on the involvement of the legislature in budget preparation. Such phase of the budget process, it could be argued, is exclusive to the Executive. However, international standards, such as the Open Budget Survey (OBS) (see Fiscal Transparency), also consider the Executive's consultation of Congress in the determination of budget priorities as a best practice.¹⁰

Second, the Congress may champion their constituents' needs by exercising their budget oversight function.

After Martial Law ended, Congress regained its "power of the purse"—at least on paper. This constitutional authority pertains not only to the power to approve expenditures, but also to hold the Executive and its agencies accountable for the results of the use of such funds. However, through the years, Congress had not been able to build the institutional capacity required to review the Proposed Budget. Like in the case of some countries, it lacked the "expertise to keep up with the growing sophistication and complexity of modern budgets (Posner and Chenq-Keung, 2007)."

Still, there are strategies that the Executive could take—and are being taken at present—to help Congress exercise its oversight function. For one, the government under the Aquino administration has been submitting the Proposed Budget to Congress a working day after the President's State of the Nation Address (see Fast and Efficient Budget Execution). This new tradition not only ensured that the annual GAA was enacted on time but also gave Congress a longer lead time to review the Proposed Budget.

"We should create a policy preventing any legislator from directly intervening in the actual implementation of programs, a function within the ambit of the Executive in the first place. If such a policy is in place, then the discretionary powers of legislators in implementing projects will be removed."

Assistant Director Elena Regina S. Brillantes
DBM BMB FOR GOOD GOVERNANCE SECTOR

A 2007 study conducted by the Organization for Economic Cooperation and Development (OECD) emphasized that the sharing of information between the Executive and Congress helps make budgeting a collaborative exercise between the two branches (Poster and Cheng-Keun, 2007), potentially in place of relations of patronage based on the pork barrel.

Reforms, such as the Performance-Informed Budget (see Linking Budgeting and Results), have given legislators access to new information that they can use to scrutinize budget proposals against the performance targets of the agencies. Similarly, the disaggregation of lump-sum funds (see Budget Integrity and Accountability) according to region and locality has allowed legislators to review which among their constituencies have received much-needed funding. In addition, DBM has published new documents, alongside the Proposed Budget, to give the legislators narrative explanations of the proposals. For example, the Technical Notes on the Proposed Budget presents in-depth discussions on the policy underpinnings and priorities of the Budget; and the People's Proposed Budget provides layman-friendly explanations of the spending plan (see Fiscal Transparency).

The OECD study also recommended two other measures to foster such a collaborative environment: enhancing institutional processes to exercise greater discipline in setting fiscal targets as well as improving the capacity of Congress to digest and process complex budgetary information to facilitate scrutiny as guided by policy and socioeconomic assumptions. Ultimately, the study said that Congressional oversight could be best exercised when the legislators have sufficient expertise in the different aspects and priority programs of the Budget "to compete with, and when necessary, challenge executive officials" in the way they formulate their annual budgets (Posner and Cheng-Keun, 2007).

The proposed Public Financial Accountability Act (see Proposed Philippine Public Financial Accountability Act) is envisioned to help Congress strengthen its oversight power and capacity. However, similar to the passage of the said bill, it is up to Congress to seriously consider the need to strengthen its institutional and technical capacity to scrutinize budgets and performance.

NOTES

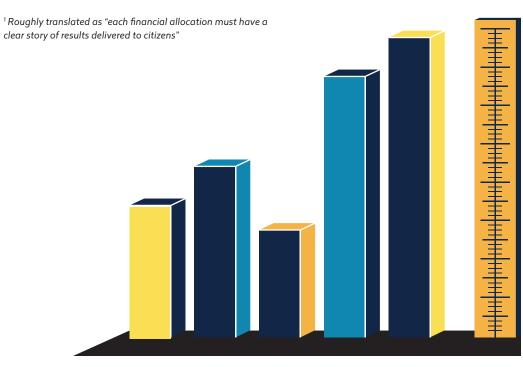
- ¹Official translation: "There are those who treat PDAF as their own private fund, to use as they please. This is clearly wrong: what is involved here is the people's money; it should be used for the benefit of the people, and not for the benefit of a few greedy individuals."
- ² Official translation: "It is time to abolish PDAF."
- ³ As Noda (2011) noted, the definition of pork barrel has been unclear and has depended heavily on the user of the term. In this context, he posited that defining pork barrel as a fund is simplistic; rather, it is "an outcome of mutual interactions between the local politicians and the President."

The Supreme Court also weighed in on the issue of defining pork. While it said that the term "pork barrel" has been associated with lump-sum and discretionary funds of legislators, "the term's usage has expanded to include certain funds of the President such as the Malampaya Funds and the Presidential Social Fund (2013)." Overall, pork barrel "refers to an appropriation of government spending meant for localized projects and secured solely or primarily to bring money to a representative's district (2013)."

- ⁴ Rep. Candazo's identity was only revealed on August 20—a day after he passed away due to a heart attack, and, serendipitously, three days before President Aguino abolished the PDAF.
- ⁵ Joint Resolution No. 1, approved on Dec. 26, 2013
- ⁶ Republic Act 10634, approved Dec. 26, 2013
- ⁷ This resulted in the reduction of the total Budget program for 2014 from P2.268 trillion as proposed by the Executive to P2.265 trillion as enacted by Congress.
- ⁸ R.A. No. 7160, Title VI, Sections 106 and 107
- ⁹ This include House Committee on Appropriations Chairman and Davao City Rep. Isidro Ungab, who has hosted some RDC meetings in the House of Representatives. DBM officials have been invited to these RDC meetings, as well as in other RDC meetings which district representatives attended.
- ¹⁰ Item number 105 of the 2015 OBS inquires if the executive holds consultations with members of the legislature as part of its process of determining budget priorities. The OBS sets the ideal that the executives holds consultations "with a wide range of legislators" in an open, inclusive, and institutionalized manner. While the 2015 OBS noted the practice of legislators' attendance in RDCs, it also emphasized that RDCs have no legal obligation to seek the attendance of legislators.

Delivering Measurable Results

Dapat may kuwento ng resulta sa bawat kuwenta¹. Each peso must be spent efficiently and directly translate to services to citizens. In 2010, the Aquino administration pursued bold reforms to streamline budget execution processes, strengthen the bureaucracy's ability to deliver services, and clearly link spending and performance. It also began integrating the fragmented PFM system of the country by leveraging technology and capacitating public servants. These reforms helped put the country back on the track of reducing poverty and expanding the economy.

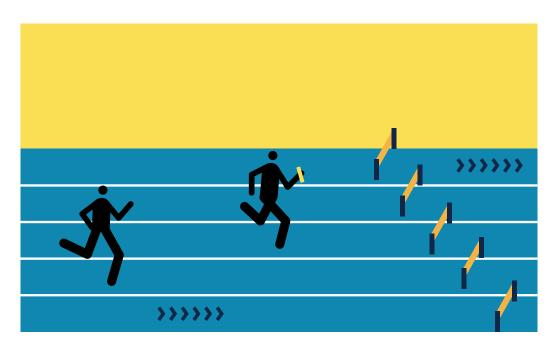


FAST AND EFFICIENT BUDGET EXECUTION

How Spending is Sped Up to Deliver Results

IN A NUTSHELL

- Public funds must be spend in a timely and predictable manner in order to bring greater benefit to the people.
- *In the past*, the combination of fiscal constraints, excessive spending controls, and weak agency capacity had prevented the government from efficiently utilizing the Budget:
- Frequent reenactment of the Budget at the expense of timely rollout of projects
- Complex and unpredictable system of releasing budgets to the agencies
- Persistent lack of capability among the agencies to use up their budgets
- Since 2010, the administration has implemented bold reforms to ensure that resources are released fast and the agencies spend their budgets as planned:
- The administration has passed the Budget on time for straight six years
- Lump-sum funds for projects with clear locations and beneficiaries have been disaggregated
- The GAA-as-Release Document, the Comprehensive NCA Release, and other related reforms have eliminated duplications and streamlined the process of fund release
- Full-time Delivery Units and other mechanisms enhanced the efforts to strengthen the agencies' capacity to implement programs and projects
- Moving forward, reforms have allowed the government to streamline the budget execution process, but the fundamental problem of absorptive capacity should be addressed
- Pass a PFM law and roll out ICT-based systems to bind the streamlined process
- Strengthen the agencies through sufficient and capacitated manpower



To bring tangible benefits to its citizens, a government should not only carefully plan its Budget, but also implement it in the most prudent, efficient, and timely manner.

A government must strike the right balance between establishing appropriate controls to curb wasteful spending and easing the process to speed up spending and enable the government to adjust to changes in the economic environment. The Asian Development Bank (Schavio-Campo and Tomassi, 1999) identified the following characteristics of effective budget execution: government expenditures are within what the enacted Budget allows; enough flexibilities are in place to enable the government to adapt to macroeconomic changes (e.g., if an economic slowdown causes shortfalls in revenue collections); mechanisms exist to immediately resolve institutional, procedural, and other problems that arise during budget execution; and the purchase and use of goods and services are efficient and effective. Correspondingly, the PEFA framework underscores the need to ensure that the budget is rolled out "in an orderly and predictable manner" through mechanisms that control and monitor the use of public funds.

How the Government Releases and Spends the Budget:

- Budget Program the government prepares the budget program
 based on the appropriations approved by Congress and the
 agencies' plans, financial and physical targets, and schedule for
 the year. In effect, the budget execution phase begins in the final
 months of the year prior to the subject fiscal year.
- Allotment Release the DBM releases allotments to authorize
 the agencies to enter into obligations against their respective
 budgets. Allotment release documents include the General
 Allotment Release Orders (GARO) and Special Allotment Release
 Orders (SARO).
- 3. Obligation an agency enters into binding commitments to pay for the goods and services that it needs to purchase in order to carry out its projects and daily operations. An agency undertakes Procurement and other processes before it "obligates" funds.
- Cash Allocation the DBM releases Notices of Cash Allocations (NCAs) and other disbursement authorities to allow the agencies to pay for their obligations.
- <u>5. Disbursement the DBM pays out monies from the Treasury to</u> the agencies to settle their obligations.

Complex as it is, the Philippine's budget execution process (see box) has built-in controls to ensure that public funds are spent properly. For instance, obligational authorities, such as the ABMs and the SAROs, ensure that every expenditure tallies with the amount and corresponds to the purpose stated in the GAA. Moreover, these controls should not impede the speedy implementation of programs and projects: funds must be available to the implementing agencies through a simple and predictable process.

SITUATION BEFORE 2010

An Abundance of Controls and Spending Inefficiencies

Poor revenue performance and soaring debt levels compelled the previous administration to control expenditures. However, the excessive use of spending controls also gave it much discretion in allocating public funds. The combination of insufficient resources, excessive controls, and executive discretion ultimately made the availability of funds to the agencies unpredictable, thereby hindering the timely and efficient delivery of programs and projects.

In the peak of the fiscal crisis in 2004, the previous administration resorted to constricting expendiutures in order to contain the fiscal deficit. With debt obligations ballooning and revenue collections falling short, it prioritized debt servicing over social and economic services (see Linking Planning and Budgeting). Moreover, the combination of poor revenue collection and disbursements that exceed the programmed spending (see Table 1) drove the past administration to resort to further borrowings to cover the deficit.

Delivering Measurable Results • Fast and Efficient Budget Execution • Delivering Measurable Results

Table 1. An Overview of the Country's Fiscal Standing, 2000 to 2009 (in P billions)

Year	Revenues	Disbursement	Deficit	Outstanding Debt
2000	515	649	134	2,167
2001	567	715	147	2,385
2002	578	789	211	2,815
2003	640	840	200	3,335
2004	707	894	187	3,812
2005	816	963	147	3,888
2006	980	1044	65	3,852
2007	1137	1149	12	3,712
2008	1203	1271	68	4,220
2009	1123	1422	299	4,397

Source for Revenues, Disbursements and Deficit: DBM Fiscal Statistics Handbook (1994-2003; 2004-2013); Data on Outstanding Debt from Bureau of the Treasury (http://www.treasury.gov.ph/statdata/yearly/yr_outstandingdebt.pdf)

Frequent reenactments: Complicating an already complex process

In addition to the fiscal constraints, the frequent failure in enacting the GAA on time hampered timely budget execution. No new Budgets were approved in 2001, 2004, and 2006, which had the previous administration resorting to reenacting the previous year's Budget in full. In other years, the new GAA had been delayed, thus requiring the partial reenactment of the previous year's Budget (see Table 1).

When the Budget is re-enacted, the government uses the prior year's GAA as basis for releasing and disbursing funds in order to sustain government operations at least until a new Budget is passed. Albeit a necessary safety, the frequent reenactment of the Budget posed two fundamental problems. First, it delayed the implementation of programs of projects and, together with the complex budget execution system, made the availability of funds to the agencies unpredictable. While Congress had been responsible for failing to pass a new Budget on time, the previous administration had also consistently submitted its proposed Budget to Congress at the tail end of the Constitutional deadline, depriving the latter of sufficient time to examine the proposed expenditure program.

Second, the reenactment of the Budget gave the previous administration much discretion in reallocating funds for programs and projects that had been completed in the previous year or were already unnecessary in the subject year. Apart from using "savings" that resulted from the Budget reenactment, withholding the release of appropriations likewise had "forced" savings. In all, due to the consequences of Budget reenactments and other issues that gave the President much discretion in the use of public funds, "the extent to which the government adjusts budget allocation during the year is difficult to establish firmly (WB, 2010)."

The double jeopardy of fund release: Complexity and unpredictability

To contain the deficit, the government through the DBM resorted to controlling the release of funds to the agencies by withholding the release of allotments (ABMs and SAROs) and cash allocations (NCAs). In particular, the ABMs¹—prepared after the enactment of the GAA, but their release usually delayed due to the tedious process of detailing the specific items to be funded—typically indicated that only about 75 percent of the agencies' appropriations were comprehensively released to them.

In other words, at least 25 percent of the agencies' budgets were withheld until these were released through the SAROs. Among those commonly withheld from comprehensive release were lump-sum funds: items of appropriation that were not yet detailed at the time the Budget was passed. The agencies needed to submit special budget requests that indicate the full particulars of the activities and projects to be funded before the SAROs were released. The prevalence of lump-sum funds did not only delay budget execution but also gave the previous administration much discretion over how such funds should be disbursed.

As a result, the agencies experienced delays and other difficulties in securing obligation and disbursement authorities, especially during the times when revenue targets were not reached (WB, 2010). The lack of a pre-established schedule for the release of the ABMs and the SAROs also created uncertainty as to when the funds were available. This unpredictability affected the release of allotments for capital outlays (CO) and maintenance and other operating expenses (MOOE), especially those that were not detailed in the Budget.

The release of cash to pay for obligations was likewise unpredictable: apart from the limited supply of cash in the Treasury during that time, the NCAs also did not follow a preestablished schedule for release. Moreover, the NCAs released were only valid for a month: in other words, if the agencies failed to disburse funds within the prescribed month, the cash would be returned to the Treasury. This rule created additional red tape: delays in the processing of payments to the following month, for instance, would require the agencies to repeat the request for the NCA.

The ability of the agencies to spend for and carry out programs and projects suffered from both little predictability and an unreasonable complexity of the budget release system. The PEFA assessment undertaken in 2007 (WB, 2010) cited the case of the Department of Education (DepEd) whose operations were severely constrained: "In 2005, for example, the ABM for DepEd was signed by the Secretary of DBM in July, almost three months after the promulgation of the GAA." In other words, more than half the year had elapsed before the department could commence with the implementation of new programs and projects—particularly the hiring of teachers and the construction of classrooms.

An aggravating factor: Poor capacity of the agencies to deliver services

The so-called weak "absorptive capacity" of the agencies—or their inability to utilize resources made available to them—had been a perennial issue. With tight controls in place during the fiscal crisis, the agencies had to deal with the sparse and unpredictable release of funds and the resulting delays in carrying out crucial projects. In time, most of the agencies' absorptive capacities further diminished.

Additionally, the agencies had to contend with structural issues that affected their absorptive capacity. For example, in procurement: the necessary yet tedious process of competitive bidding, the poor capacity of the key agencies to prepare project specifications and other bid documents, and other factors hampered the timely delivery of goods and services. Moreover, as the appropriations for the MOOE and the CO had a validity of two years, the agencies were allowed to postpone the implementation of programs and projects until the following year. This condition did not only betray their poor capacity to spend their appropriations within the year, but it also created a situation in which they managed budgets for at least two fiscal years in a given year, creating yet another cycle of programs and projects being deferred to the following year.

The government likewise implemented a Rationalization Program that reengineered the organizational structure and staffing of the agencies according to their technical needs and delivery mandates. Moreover, the program sought to help contain the fiscal crisis by reducing expenditures for redundant staff and administrative staff. The program, however, in some way restricted the agencies' abilities to hire or even retain technical staff—from civil engineers to scientists—who were vital in implementing programs and projects, especially in infrastructure.

The poor capacity of the agencies to absorb resources and implement programs and projects stemmed from the poor quality of budget preparation and program and project planning. These problems included poorly prepared forward estimates of the cost of ongoing programs and projects; the inability to design implementation-ready programs and projects, evidenced, among others, by the proliferation of lump-sum funds; procurement hampered by the lack of viable project specifications; and most of all, expenditures not tightly linked to development objectives and performance targets (see Linking Budgeting and Performance).

Past and Efficient Budget Execution • Delivering Measurable Results • Fast and Efficient Budget Execution

KEY REFORM INITIATIVES AND ACCOMPLISHMENTS

Dismantling Roadblocks for Faster Budget Execution and Service Delivery

"We owe it to our people to further speed up public spending, deliver services in a responsive manner, and boost economic growth... Beyond streamlining budget execution processes, we are now decisively addressing deeplyingrained institutional weaknesses that hamper the capability of our agencies to deliver services with impact."

President Benigno S. Aquino III

President's Budget Message 2011

Upon entry into office, the Aquino administration pursued bold reforms to reduce inefficiencies in spending systems, improve the fiscal situation, and focus scarce resources on the government's priorities. The government used such tools as the ZBB to eliminate programs and projects that had been susceptible to leakages. The agencies, such as the Department of Public Works and Highways (DPWH), also revamped their project standards, cost structures, and procurement practices. As the administration inherited a huge fiscal deficit, it had to resort to constraining expenditures. Eventually, as revenue collections and debt management improved, the deficit has been contained below 2 percent of GDP since 2013 (see Fiscal Management). Moreover, in designing the annual Budget beginning 2012, the government focused the expenditures on the five key result areas of the Aquino Social Contract (see Linking Planning and Budgeting).

While the administration gave greater focus on curbing leakages and restructuring the Budget especially during the early part of its term, the administration also pursued various reforms to streamline budget execution processes. Perhaps the most important of these efforts was to pass the Budget on time. This reform not only ended the abuses caused by the frequent reenactment of the Budget but also ensured that a fresh Budget was available at the start of the year to facilitate the prompt implementation of programs and projects. With the support of Congress, the government has passed the GAA on time for six years in a row: a feat never before achieved in post-EDSA history.

The reforms to curb leakages and the chronically weak absorptive capacity of the agencies resulted in spending outturns that continued to fall short of target. As a response, the administration took bold steps in the latter part of its term to streamline budget execution processes, reform procurement processes and practices (see Procurement Reform), and strengthen the capacity of the agencies to deliver services.

The new normal: Timely preparation and submission of the Budget

To support the early enactment of the GAA, the government adjusted its budget preparation schedule so that it could submit the Budget a working day after the opening of the regular session of Congress. This new budget preparation schedule—in which the Budget Call was released in January, rather than in April or May in the past—gave the government a longer lead time to prepare the budget proposal: in the last five years, the government had an average of 201 days to prepare the National Expenditure Program (NEP). This change gave the agencies more time to detail the lump-sum funds, ensure that proposals were implementation-ready, synergize the proposals of the agencies that contribute to

common development goals, and consult with civil society organizations, Regional Development Councils, and other stakeholders. Likewise, this new timeframe in a way buffered the bureaucracy from the overwhelming amount and scope of the PFM reforms introduced.

Moreover, by submitting the proposed Budget to Congress early, the government gave the legislators an additional month before the start of the new fiscal year to scrutinize it and ensure that it was approved on time. In addition to the overwhelming support of Congress and its alignment with the President's budget thrust, which mitigated the protracted deliberations in Congress in the past, the administration never saw the need to reenact the previous year's Budget, whether partially or in full.

A Recurring Battle: Tackling Major Episodes of Sluggish Spending

Apart from the chronically weak absorptive capacity of the agencies, efforts to curb inefficient spending contributed to the spate of sluggish spending experienced in the first three quarters of 2011. After disbursements fell short of target by a whopping 16.1 percent, the government introduced in the same year the Disbursement Acceleration Program (DAP): a mechanism that leveraged the President's constitutional power to use savings in order to augment funds for fast-moving and high-impact programs and projects. The introduction of the DAP boosted public spending: the gap between target and actual spending narrowed to 9 percent by end-2011, 3.4 percent in 2012, and 5.2 percent in 2013. In addition, the DAP gave the government an entry point to introduce reforms that hastened budget execution, most notably the GAA-as-Release Document (GAARD) policy, which are discussed in subsequent portions of this article.

However, the controversy generated by the DAP (see The Aftermath of DAP) triggered the need to help agencies catch up on their spending, when disbursements fell below program by 13.3 percent in 2014. While the alleged "chilling effect" of the DAP controversy cannot be discounted, two key factors led to this second episode of slow spending. First, the perennial problem of weak absorptive capacity continued to affect overall budgetary performance of the government well into the Aquino presidency. A second factor, which should be regarded otherwise as a welcome improvement, worsened this problem: revenue collections improved dramatically—averaging 12 percent annually from 2011 to 2015, compared to the 9-percent average from 2001 to 2010—enabling the government to expand its Budget. However, with their state of affairs, the agencies could not keep up with the increased expectations in using up their as much of their budgets as possible to deliver services.

A study conducted by the Fiscal Planning and Reforms Bureau of the DBM revealed that of the P302.7-billion spending shortfall against target in 2014, structural weaknesses of nine agencies—DPWH, DepEd, Department of Social Welfare and Development (DSWD), Department of the Interior and Local Government (DILG), DA, Department of Health (DOH), Department of Transportation and Communications (DOTC), Department of Agrarian Reform (DAR), and Department of Environment and Natural Resources (DENR)—accounted for 46 percent of the unspent amount. These weaknesses included poorly prepared programs and projects; inability to implement programs and projects as scheduled, including delayed billings of contractors and suppliers; and difficulties in procurement; among others (see Figure 1). Another 30 percent of sluggish spending was likewise due to the lower-than-programmed spending of all other agencies as well as reasons for the slow pace of spending that could not be identified by DepEd and DOH. Notably, only 1 percent was due to unutilized funds resulting from the Supreme Court decisions on the DAP as well as the Priority Development Assistance Fund (see The End of Pork As We Know It).

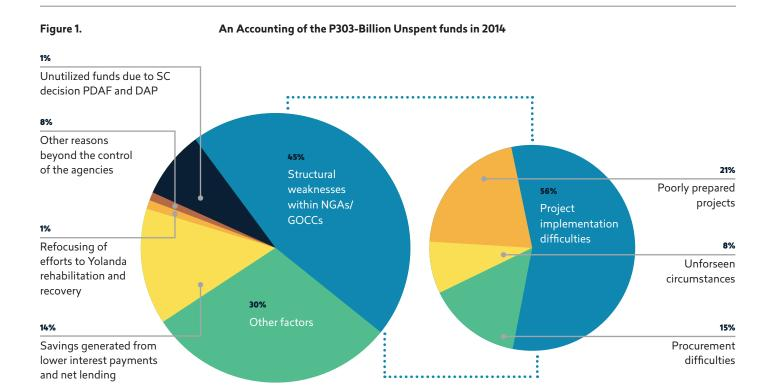


Table 2.	Disbursements at Year-end, 2011 to 2015

Year	Disbursements (in billion pesos)	Disbursement rate*	Surplus/Deficit	Year-on-Year Growth of Actual Disbursement
2010	1,522.40	103.4	3.4	7.1
2011	1,557.70	91	-9	2.3
2012	1,777.80	96.7	-3.4	14.1
2013	1,880.20	94.8	-5.2	5.8
2014	1981.6	86.7	-13.3	5.4
2015	2,230.60	87.2	-12.8	12.6

*Ratio of funds spent to funds released

Fleshing out for transparency: Disaggregation of the Budget

The Aquino administration inherited a Budget with an abundance of lump-sum funds: for one, 13 different Special Purpose Funds (SPFs) existed in the 2010 GAA. Certain items under the budgets of the agencies were also lump sum in nature, i.e., not disaggregated into activities and projects, such as FMRs and school buildings. The administration saw the vulnerability of these funds to corruption, given the limited transparency in the way they were used; as well as their being a glaring symptom of poor planning. As the specific projects and their implementing agencies were identified only during the fiscal year, lump sum funds ultimately hampered timely budget execution.

Hence, one of the President's earliest marching orders was to disaggregate most lump sum items into projects with specific purposes, recipients, and locations. As a result, the number of SPFs was reduced to six after abolishing some and transferring others under the budgets of the implementing agencies. Only those that were necessarily lump sum in nature, such as the Calamity Fund and the Contingent Fund, remained as such (see Fiscal Transparency).

The disaggregation of lump-sum funds likewise included those that had been prone to corruption, such as FMRs and irrigation projects. For those that remained lump sum in nature, Special Provisions were included in the Budget to clarify the rules for their release. For instance, in the case of FMRs, the Special Provisions under the 2011 Budget required the DA to submit network plans and construction designs.

Untangling the "spaghetti bowl": Streamlining fund release

Throughout its six-year term, the Aquino administration progressively streamlined the process in releasing allotments to the agencies. In all, the magnitude of allotment release documents was reduced from as much as 50,055 in 2012, to 25,013 in 2015 (see Table). The reduction of lump-sum funds, in particular, was crucial to reducing the number of SAROs that needed to be processed and released. It is noteworthy as well that the abolition of PDAF (see End of Pork As We Know It) helped reduce the number of SAROs to be processed. The DBM also improved its ICT systems in order to consolidate the releasing functions under one system (see Integrated PFM System) as well as eliminate manually prepared SAROs (i.e., using the typewriter), which had been prone to errors in the past.

Table 3.	Trend of Release Documents Issued, 2010 – 2015						
	2010	2011	2012	2013	2014	2015	
ABM	6,111	6,419	6,841	7,189	-	-	
SARO	36,339	42,218	43,214	29,467	27,839	25,013	
• e-Budget	27,343	34,251	35,143	25,109	27,825	25,013	
FAPs System (for foreign-assisted projects)	118	126	66	35	11	-	
• eTails (for PDAF projects)	-	5,488	6,568	2,985	-	-	
Manually-prepared SAROs (includes PDAF in 2010)	8,878	2,353	1,437	1,338	3	-	
Total	42,450	48,637	50,055	36,656	27,839	25,013	

Delivering Measurable Results • Fast and Efficient Budget Execution • Delivering Measurable Results

In addition to reducing the number of SAROs, the government eliminated the duplicative and time-consuming process of preparing and releasing allotments. Through the GAA-as-Release-Document (GAARD), the enacted Budget itself served as the allotment release for most budget items. Hence, the GAA began to serve as proof of fund availability for every expenditure item and the authority for the agencies to enter into contracts and award bids as soon as the first working day of the fiscal year. Only remaining lump-sum funds and other items in the Negative List³ necessitated the processing and the release of SAROs.

The GAARD addressed the redundancy of the ABM as an obligational authority. Starting in 2014, the agencies no longer needed to issue an ABM as pertinent issuances⁴ have listed down the items of appropriation that could be released comprehensively upon the passage of the GAA, as well as those that still require further approval (negative list). Although the agencies could still request for the ABMs for their reference according to the Budget Technical Bureau, the GAARD already stripped the potential of the budget matrix to delay procurement.

Through the GAARD and the comprehensive release of allotments for the first semester,⁵ about 90 percent of the appropriations of the agencies in the 2016 Budget had been released as early as January. Of the total obligation program (i.e., including SPFs and other fund sources), 82 percent of the 2016 Budget had been released to the agencies in March 2016, compared only to 51 percent in March 2011.

Table 4. Allotments Released as of January and as of end of First Quarter (2009 to 2016)

Year	As of January		As of March		Notes: Reforms in Place	
	Amount (in P billion)	% of Disbursement Program	Amount (in billion pesos)	% of Disbursement Program	Reforms in Flace	
2011	278.1	17	843.2	51	-	
2012	917.4	51	1223.8	67	CNCA*	
2013	1,304.20	65	1417	71	CNCA	
2014	1,473.10	65	1,552.2	68	CNCA, GAARD	
2015	-	-	2,128.40	82	CNCA, GAARD	
2016	-	-	2,473.40	82	CNCA, GAARD	

*Comprehensive Notice of Cash Allotments

The GAARD works in tandem with the policy introduced in 2010 to allow the agencies to undertake procurement activities and bid out their projects, short of award, before the new GAA is enacted. Through this early procurement policy, the agencies could enter into contracts and begin rolling out projects as early as the first quarter or month of the fiscal year (see Procurement Reform).

To support the GAARD, the government rationalized the process of releasing cash to the agencies through the Comprehensive NCAs, which provide for their first semester's cash requirements. These comprehensive NCAs are released based on the financial and physical plans and monthly cash requirements of the agencies.⁶ Moreover, the additional NCAs released to the agencies now have a lapse period of three months, until the end of the quarter: this curbed the redundant request-and-release process that previously characterized the monthly lapsing of the NCAs. These reforms accelerated budget release even before the GAARD was introduced and gave the agencies more predictability in the availability of cash resources to pay for their obligations.

Moreover, as mandated by National Budget Circular (NBC) No. 556, DBM has started to operate under a policy of directly releasing NCAs to the agencies' units in charge of implementing specific projects and programs. The direct releases included monies corresponding to the operating unit's share in or allocation from the lump-sum funds and centrally managed items⁷ within the agency-specific budget as detailed during budget execution. This policy ensured that the availability of funds was predictable, down to the agencies' operating units and regional offices.

How Agencies Report Budget Execution Data

Under the general provisions of the GAA and the annual Budget Execution Guidelines released by the DBM via the NBCs, the agencies must prepare Budget Execution Documents (BEDs)—the Financial Plan (FP), Physical Plan (PP), and Monthly Disbursement Program (MDP)—based on the NEP levels before the start of each fiscal year. Upon the passage of the GAA, the agencies, in coordination with the DBM, submit the BEDs duly revised according to the changes reflected in the GAA.

The FP, which details the estimated quarterly obligation program for the upcoming budget year, vis-a-vis the current year's obligation (at the time of the preparation), is considered in preparing the release documents. The FPs and the PPs, which breakdown the agencies' annual physical targets per quarter, and the current year's accomplishment (at the time of the preparation),⁸ serve as the yardstick for DBM to assess the agencies' performance in accomplishing programs and projects lined up for the year. The use of these budget execution documents work side by side with the reforms that speed up agency spending and simplify government transactions.

A step up for efficiency: The shift to checkless and cashless payments

To facilitate the pace of agency spending, the DBM in 2013 expanded the Modified Direct Payment Scheme (MDPS):⁹ a system in which agencies settle the payment of goods and services they procured through bank-to-bank transactions¹⁰ in lieu of checks and cash advances. As a result, 80 percent of government transactions has become checkless since 2014.

Under this system, the agencies make checkless payments by issuing a document called the List of Due and Demandable Accounts Payables with Advice to Debit Account (LDDAP-ADA) to their respective government servicing banks. As a rule, the list must contain only completed projects, delivered

supplies, rendered services, and other accounts payables. The ADA¹¹ authorizes the government servicing banks to credit payments directly to the account of the agencies' suppliers, consultants, and other clients not later than 48 hours after the ADA is issued.

The regime of checkless payments helped balance efficiency with transparency for three reasons. First, it aided the timely reporting of disbursements: government servicing banks should submit summaries of payment instructions they received to the Treasury, and furnish the DBM with monthly reports on the NCAs credited. Second, it instilled additional predictability in government financial transactions as it addressed the problem with settling overdue payments.

Delivering Measurable Results • Fast and Efficient Budget Execution • Delivering Measurable Results

Third, it could likewise shield suppliers from paying kickbacks to unscrupulous officials, as they do not anymore need to pick up checks from the agency.

In addition to the expanded MDPS, the government introduced the Cashless Purchase Cards (CPC) in 2014:¹² a system that injected more efficiency and transparency in small-value transactions of government agencies, which used to be made through abuse-prone cash advances. Piloted in DBM and the Armed Forces of the Philippines, the purchase cards—similar to credit cards—were used in paying for medical supplies, meals, transportation of official documents, airline tickets, and construction supplies for minor repair projects, and others.

"Cashless and checkless payments are a sigh of relief for government retirees. Now, they are spared from the hassle of going to their respective agencies just to pick up and enchash their checks."

Assistant Director Rudylia C. Parell DBM REGIONAL OFFICE X

Robust controls ensure that these cardholders remain faithful to the CPC's intended use. Penalties are imposed on the personal or negligent use of the cards. The items that can be purchased through these cards are limited to those that are not available through the standard Procurement Service. Further, users are mandated to submit charge slips or receipts issued by accredited merchants. An advisory committee composed of representatives from the participating agencies (i.e., DBM and Department of National Defense (DND)) decide over key issues on policy and objectives, controls, and procedures related to the use of the CPC, such as purchase and amount limits.

Better when hands-on: Intervention to improve agency performance

The episode of underspending in 2011, which delayed the delivery of public goods and services and stunted economic growth, prompted the introduction of the DAP (see The Aftermath of the DAP). The DAP gave the government an entry point to introduce measures as a means to tighten the monitoring of the agencies' performance and enable them to catch up on their spending targets.

One such measure was the Account Management Teams (AMTs) established by the DBM in nine agencies¹³ that aimed

to help them closely monitor their financial and physical performance. The AMTs comprised of representatives from the planning and finance units of the said agencies. The DBM would meet the AMTs twice a month to draw up strategies to speed up the implementation of programs, and hence reach their spending targets. In these meetings, they would unclog bottlenecks in program execution, such as procurement delays, unrealistic cash programming, and lack of coordination among units in the submission of cash programs and accountability reports.

Between 2012 and 2013, the nine participating agencies in the AMTs relied on this mechanism to address challenges in carrying out and spending for their projects. Numerous reforms to facilitate budget execution had yet to be institutionalized. The orientation then was to address the concerns on a per-agency, case-to-case basis. The DBM for its part accommodated requests of the agencies to intervene directly in implementing their budgets. For instance, in order to meet targets, the agencies would request for the realignment of their budgets from slow-moving projects to faster-moving ones.

After the second spate of sluggish spending in 2014, the government, through the A.O. No. 46, directed, among others, the agencies to create Full-Time Delivery Units (FDUs). To some extent scaling up and institutionalizing the work of the AMTs, the FDUs of each agency were headed by a full-time responsible officer—in departments, not lower than an undersecretary—and personnel who must regularly monitor the delivery of services, outputs, and outcomes according to their respective financial and physical plans. Similar to the AMTs, the FDUs served as the "trouble-shooters" of each agency as these were required to devise catch-up plans and strategies to improve service delivery after identifying programs and projects with historical trends of low disbursement rates as well as those with anticipated delays.

The DBM complemented this measure by assigning counterpart officials and staff to coordinate closely with the FDUs. They would meet once a month to formulate measures, and identify program or project indicators (e.g., bidding schedule, project implementation plans) to help the agencies in meeting their monthly and quarterly disbursement targets. The measures developed were communicated to the central and regional offices of each department. The regional FDUs of the DBM would conduct similar activities for the regional offices of their covered departments: from monitoring and

reporting on performance to proposing measures to improve their performance.

In relation to these measures, the A.O. No. 46 mandated the agencies to complete the disaggregation of their project listings as well as the documentary requirements—such as network plans, geo-tagged photos, implementation guidelines, among others—to cause the release of funds marked for later release (i.e., under the Negative List of the GAARD, for release through SAROs). The administrative order also required the agencies to submit Budget and Financial Accountability Reports to the DBM and the Office of the Cabinet Secretary at the end of each quarter, including the catch-up plans and delivery strategies developed by the FDUs.

Moreover, to hasten the procurement process, the A.O. No. 46 mandated the agencies to assign full-time support staff to their Bids and Awards Committees (BACs) in place of the previous system that had technical staff in the BACs on an ad-hoc basis. The measure likewise allowed key departments, especially the largest underspending ones, to increase the number of BACs in order to fast-track procurement activities (see Procurement Reform). The agencies were also directed to work closely with the DBM to ensure that they immediately acquired additional personnel and resources.

Tailor-fitting interventions to the agencies' needs

The government allowed agencies confronted with underspending issues to hire additional manpower.

Besides supporting the hiring of full-time staff to assist in procurement within the agencies, the National Budget has also allowed the agencies to hire personnel who are crucial in meeting their targets.

"In many ways, DPWH was able to curb corruption and improve its processes. It adopted multi-year planning and implementation for projects that cannot be rolled out within a year. It also delegated planning to the regions to facilitate the programming of infrastructure."

Director Carmencita P. Mahinay
DBM BMB FOR ECONOMIC DEVELOPMENT SECTOR

For example, the DepEd has been given P13.66 billion to hire 40,320 teachers to teach incoming Senior High School students under the K-12 Program. Likewise for 2016, DPWH is provided with P675.54 million to hire 1,396 engineers to boost the agency's capability to accomplish its road and other infrastructure targets. During the Technical Budget Hearings in 2015, DBM approved DSWD's proposal to spend P227 million for debit cards for its Conditional Cash Transfer (CCT) program to help the latter tackle its payment backlogs. The DSWD proposed the use of cash cards specifically to cover for the absence of conduits to pay out to the CCT beneficiaries in Geographically Isolated and Disadvantaged Areas.

The initial gains: How reforms improved disbursement outturns

While overall public spending remained below target by 12.8 percent as of end-2015, disbursement trends of key departments demonstrate the impact of reforms so far. Throughout 2012 and 2013, disbursements of most of the nine monitored agencies made progress, with DepEd, DSWD, and DPWH, displaying noticeable gains (see Table 5).

Soon after the A.O. 46 measures were implemented, the current rate at which agencies use their respective budgets recorded a 13.2-percent uptick from the 2014 downswing. Disbursement performance between January and November 2015 increased by P16.7 billion year-on year (P143.8 billion vs. P127.1 billion in the same period of 2014) on the back of a more vigorous infrastructure spending (P20.4 billion vs. P14.8 billion). Looking at the rate at which government agencies spent their allocations, overall spending in 2015 increased by three percent from the previous year, with DSWD and DPWH displaying double-digit growth. A closer inspection of patterns in agency spending (also using the Budget Utilization Rate) in select months of 2015 further revealed a marked improvement in disbursements of select agencies (see Table 8).

Past and Efficient Budget Execution • Delivering Measurable Results

*ratio of funds spent to funds released

Table 5.	Actual Disbursen	nents of AMT-Gui	ided Agencies by	Year-End (in P mi	llion)	
Department	2009	2010	2011	2012	2013	2014*
DA	452	1,497	582	2,454	2,277	1,779
DAR	496	548	689	731	613	948
DENR	551	590	766	1,073	1,177	2,365
DOH	887	1,255	1,367	1,686	1,368	2,428
DepEd	11,268	15,346	12,883	14,125	16,591	18,131
DSWD	313	732	3,229	4,286	12,601	9,104
DPWH	7,056	13,928	3,880	1,148	6,961	9,133
DOTC	588	606	1,073	995	828	2,242
Department of Energy (DOE)	36	38	26	37	39	76

Table 6.	First Quarter Disbu 2011 to 2014	ursements of Departments	s Guided by Account Mana	gement Teams (AMTs),			
Agency	Disbursements						
	2011	2012	2013	2014			
Departments	169,362	191,336	250,120	281,743			
Of which:				'			
• DA	4,551	10,096	9,745	14,495			
• DEPED	43,383	46,195	53,145	59,059			
• DOH	6,702	6,071	6,336	8,459			
• DND	28,689	26,394	32,393	38,164			
• DPWH	11,262	20,026	47,728	44,993			
• DOTC	4,405	3,790	3,190	5,969			
Government Corporations	7,074	5,744	4,585	1,825			
Local Government Units	75,504	71,334	81,270	85,602			
Total	253,381	268,414	335,975	369,170			

Table 7.	Annual D	isbursement Ra	tes* of Departme	ents guided by	AMTs (2011-201)	3) and FDUs (20	15)
Department	2009	2010	2011	2012	2013	2014	2015
DA	98	83	78	91	88	75	86
DepED	99	98	96	98	97	93	96
SUCs	94	99	99	98	97	96	93
DENR	94	97	88	86	87	91	93
DOH	94	78	90	87	89	71	86
DPWH	97	99	77	80	78	78	97
DSWD	92	76	85	94	85	76	92
DOTC	84	94	91	88	87	80	79

Table 8.	Disbursement Rates of Select Agencies (2015)					
	January	March	June	September		
Government Agencies, Overall	77	93	94	94		
Of which:						
• DA	37	83	84	84		
• DOE	42	65	56	58		
• DENR	33	91	94	91		
• DOH	43	73	77	82		
• DILG	85	97	98	97		
• DND	93	97	98	98		
• DPWH	51	91	94	96		
Department of Science and Technology (DOST)	23	71	68	68		
Department of Tourism (DOT)	43	71	72	78		

CHALLENGES AND NEXT STEP:

Locking-In Reforms: A Prescription to Strengthen Agency Capacity

The slew of reforms launched between 2010 and 2016 streamlined the release system and improved the predictability of funds available to the agencies. Most notably, the draft 2016 PEFA Assessment took notice of the administration's effort to submit the Proposed Budget early and enact it on time for the past six years—a practice that may be sustained in the coming years, as it had dramatically improved the predictability of funds available to the agencies. Compared to the results of the 2010 PEFA report, the Philippines' performance in the indicator on the predictability in the availability of funds (PI-16) improved from D+ to A, owing to such reforms as the GAA-as-Release Document policy and the comprehensive release of the NCAs for the semester's cash requirements. The Treasury Single Account (TSA), an initiative by the BTr, was also cited in the report for aligning "greater financial management and control of its cash resources" by consolidating government bank accounts.

"GAARD made our jobs easier. I can say that for the entire bureaucracy. Agencies have one less document to request for allotments, and we've got one less document to prepare. That gives us more time to focus on the monitoring and management aspects of budgeting."

Undersecretary Luz M. Cantor DBM BUDGET PREPARATION AND EXECUTION GROUP

However, at this point that budget execution systems are more efficient than before, an underlying problem that impeded the faster rollout of projects—that is, the ability of the agencies to absorb funds and deliver services—has become increasingly pronounced. The government, nonetheless, has begun to address this fundamental problem. It has capacitated the key agencies through additional technical staff while at the same time addressing structural issues, such as the procurement system (see Procurement Reform) and the structure of the Budget itself. It has leveraged alternative modes of delivery through greater local devolution (see Meaningful Devolution) as well as PPPs (see Fiscal Management). Lastly, at the front end, it has improved planning and budgeting so that high-impact and implementation-ready programs and projects are given priority in resource allocation.

The DBM-Fiscal Planning and Reforms Bureau study, previously discussed in this chapter, underscored the need to intensify efforts to strengthen the capacity of the agencies. In view of the increasing public demand for better and faster service delivery, efforts to strengthen institutions may be intensified by the incoming administration: from capacitating the agencies through additional manpower and technology to expanding the devolution of key services to the LGUs. In addition, policies that were beginning to show results—from the GAA-as-Release Document policy to early procurement—may also be supplemented by robust ICT systems.

Locking-in the streamlined Budget Execution Process

A concern voiced out by the stakeholders within and outside the bureaucracy was whether the beneficial reforms in budget execution and other stages pursued under the Aquino administration would last beyond the changing of guards. In response, the government proposed a Public Financial Accountability Act (see Proposed Philippine Public Financial Accountability Act) that, among others, would provide a permanent policy basis for key reforms, such as the GAARD and the shift to one-year appropriations; as well as address structural defects, such as the proliferation of funds and accounts that compromise the One-Fund Concept and, thus, the clear implementation of the Budget.

However, the permanency of these reforms rests not on having a PFM Law alone. For one, the new, streamlined budget execution process should be supported by systems technology. Thus, the rollout of the Budget and Treasury Management System—which would consolidate the budget execution systems of the DBM (e-Budget) and the Treasury (TSA)—should be completed. Eventually, these systems should be scaled into an Integrated Financial Management Information System that would connect the agencies' oversight systems to the implementing agencies' individual modules (see Integrated PFM System).

Moreover, budget execution can only be effective with the predictable availability of funds: this hinges on a healthy fiscal environment. Hence, the government must sustain efforts to expand revenue collections and reduce the debt burden on the Budget (see Fiscal Management). Otherwise, the government might revert to excessive expenditure controls to contain a runaway deficit, and again complicate the budget release system.

Beyond technology: The need to strengthen institutions and manpower

The A.O. No. 46, as earlier discussed, has addressed a number of fundamental setbacks in service delivery. Beyond the provision of technical assistance, however, the government must explore various other means to strengthen the capability of the agencies to implement programs and projects. One way is by enhancing productivity and service delivery through institutional strengthening measures, consistent with Section 84 of the General Provisions of the FY 2015 GAA. Specifically, the said Section provides that the agencies concerned shall undertake three (3) actions: (1) conduct a comprehensive review of their respective mandates, missions, objectives and functions, systems and procedures, programs, activities, and projects; (2) identify areas where improvements are necessary; and (3) implement corresponding structural, functional and operational adjustments that will result in streamlined organization and operations and improved performance and productivity. The new administration could take off from this policy and consider a more frequent review of the organizational setup across the agencies to, among other reasons, assess whether or not the current structure of key government agencies as well as their staffing could meet current service delivery demands.

In addition, efforts must be taken to strengthen the technical capacity of the government workforce. The new salary structure introduced in 2016 would institutionalize performance-based pay and bring compensation in the government closer or even at par with the private sector levels (see Compensation Reform): a necessary factor to retaining and incentivizing performers in the bureaucracy as well as attracting new blood from the private sector. Furthermore, training and capacity-building efforts should be scaled especially to the key areas of the PFM: from planning and budgeting to project and procurement management (see Integrated PFM System).

NOTES

- ¹The ABM segregates items into those that do not require the approval of pertinent authority ("for comprehensive release" or FCR) and those which require clearance ("for later release" or FLR) through SAROs.
- ² Anecdotally, agencies became much more conservative in spending their budgets and implementing their projects; and the Commission on Audit became more aggressive in disallowing expenditures.
- ³ Those in the negative list include the following:
- a) Lump-sum Funds within agency budget whose details have not been submitted prior to the promulgation of the GAA;
- b) Special Purpose Funds, including Budgetary Support to Government Corporations:
- c) Other items subject to compliance with the conditions/requirements specified under the General and/or Special Provisions and Budget Affirmation/Veto Message in the GAA; and
- d) All automatically appropriated items, including Special Accounts in the General Fund
- ⁴ Another obligational authority called the General Allotment Release Order is in use to cover automatic appropriation common to most agencies—particularly the payment of Retirement and Life Insurance Premiums (RLIP)—without need of a special clearance from DBM or another competent authority.
- ⁵ The DBM clarified the segregation of items for comprehensive and later release through National Budget Circulars Nos. 551 and 551-A at the beginning of FY 2014.
- ⁶ As reflected in the Monthly Disbursement Program and other Budget Execution Documents that agencies must prepare and submit to the DBM before the start of the fiscal year (see sidebar).
- ⁷ Centrally-managed items refer to lum sum funds under an agency's approved budget.
- ⁸ including estimates for the last quarter
- ⁹ Through Circular Letter No. 2013-16 issued on December 23, 2013
- ¹⁰ The MDPS was introduced in 2004 but only for six departments and their attached agencies: DPWH, DepEd, DOH, CHED, SUCs, and DOLE-TESDA.
- ¹¹ The ADA is also used to transfer Internal Revenue Allotments (IRA) and other funds for local government units (LGUs) directly to the accounts of LGUs.
- ¹² Through Joint Memorandum Circular (JMC) No. 2014-1 issued in January 2014.
- ¹³ The nine agencies are: Departments of Agriculture, Agrarian Reform, Environment and Natural Resources, Health, Education, Social Welfare and Development, Public Works and Highways, Transportation and Communications, and Energy.

HOW WE SPED UP SPENDING TO DELIVER RESULTS

Various reform initiatives since 2010 had changed the pace and predictability of budget release. With the Budget being passed on time and released early in the fiscal year, the government scaled up the agencies' capacity to spend and perform efficiently. Other reforms improved the expenditure performance of government agencies.

1 Program Design

Good program design leads to seamless budget execution. Through various reforms, the government prioritized programs and projects that were implementation-ready and met development objectives. It also *rationalized lump-sum items* in the Budget into detailed

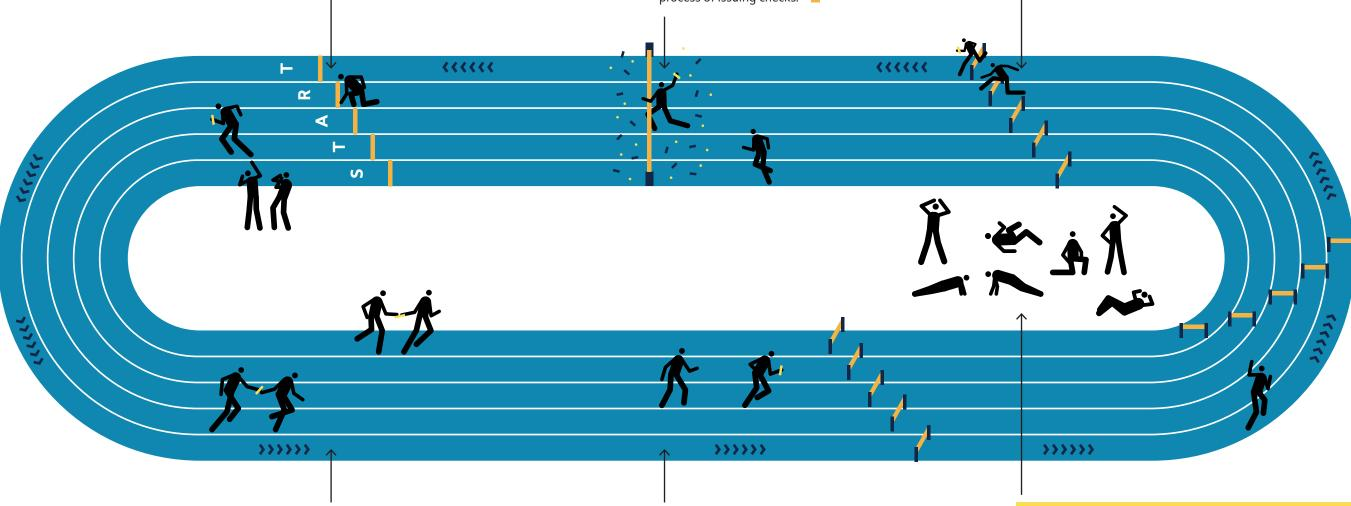
programs with clear beneficiaries and outcomes.

5 Cash Management

In the past, agencies had to request for funds repeatedly since Notices of Cash Allocations (NCAs) were issued quarterly or monthly and with a short lifespan. The release of comprehensive NCAs now covered all agencies' cash requirements for the first half of the year, thus speeding up budget execution. Cashless and checkless payments through bank-to-bank transfers, meanwhile, spared agencies and their suppliers from leakage-prone cash payments or the tedious process of issuing checks.

4 Obligation and Procurement

Once allotments were released, agencies could enter into obligations, or legal commitments to pay suppliers and other providers of goods and services. By allowing them to bid out their projects, short of award and before the new Budget was enacted, agencies could award contracts by the first day of the new fiscal year (see Procurement Reform).



2 Early Passage or Enactment of the Budget

For six years in a row, the *Budget had been submitted and passed* on time with the help of Congress. Agencies could now implement projects at the beginning of the year (*see number* 4) and roll them out in better weather conditions, avoiding delays and cost overruns. This reform also ended the old practice of frequent budget re-enactments, which not only delayed the execution of the budget but also made it prone to abuse.

3 Immediate Release of the Budget

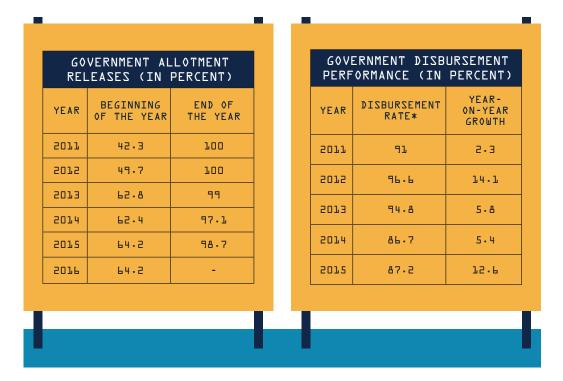
Because lump sums were reduced and more programs and projects were detailed in the General Appropriations Act (GAA), the government dramatically streamlined the release of budgets to agencies. Through the GAA-as-Release Document (GAARD) policy regime, the government greatly reduced the need for Special Allotment Release Orders and made the Budget implementable on the first day of the fiscal year.

Strengthening Agency Capacity

Faster release of public funds will be worthless if agencies cannot spend their budgets and implement projects effectively and on time. Hence, additional Bids and Awards Committees now ease up procurement (related to number 4), full-time delivery units (FDUs) tracked project progress and troubleshoot delays, and key agencies hired additional technical staff (e.g., 1, 391 more civil engineers for DPWH) to boost their capability to carry out projects.

HIGHLIGHTS OF SPENDING PERFORMANCE: WHAT THE NUMBERS TELL US

These figures tell of numerous reforms since 2010 that had fast-tracked the release of the Budget and the delivery of public goods and services. In particular, the implementation of the GAARD and other reforms midway into the administration improved the process of releasing allotments and made funds available to agencies sooner.



*Disbursement rate measures how fast the agencies have used funds released to them by DBM through Notices of Cash Allocation.

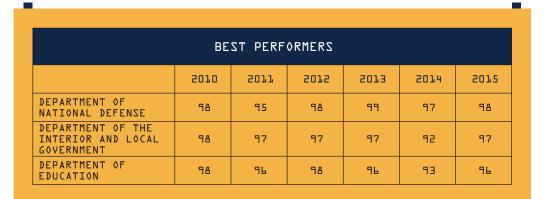
Government spending fell short of target in 2011 due to early reforms that plugged leakages and improved the design of programs. Through the Disbursement Acceleration Program (DAP) and other efforts, the government sped up spending and helped boost economic growth. The DAP, however, had only lasted until 2013.

Another spate of spending below target occurred in 2014. In response, the government implemented reforms to strengthen the capacity of agencies to deliver services (see number 5, previous page). For instance, the introduction of Account Management Teams in 2012 increased public spending by 5.6 percent compared to 2011. Meanwhile, Full-time Delivery Units (FDUs), launched in 2015, increased public spending to 87.2 percent during the year, slightly arresting the declining trend of disbursement performance from 96.6 percent in 2012 to 86.7 percent in 2014.

The data in this page and the next only shows that while the spending performance has somehow improved, further reforms are needed. In particular, reforms that strengthen the capacity of agencies to plan and implement their programs and projects need to be intensified.

DISBURSEMENT RATES OF AGENCIES (IN PERCENT)

Agencies that used to spend below target improved their ability to disburse public funds (measured by NCA utilization rates), as FDUs identified and addressed bottlenecks in spending, thereby improving their capacity to deliver services.



	TZOM	[MPROVE]	AGENCI	ES		
	5070	5077	5075	5073	2014	2015
DEPARTMENT OF PUBLIC WORKS AND HIGHWAYS	99	77	AO	7 8	7B	97
DEPARTMENT OF SOCIAL WELFARE AND DEVELOPMENT	76	85	94	98	83	94
DEPARTMENT OF HEALTH	78	90	87	89	71	86
DEPARTMENT OF AGRICULTURE	83	78	91	8.8	75	86

	WORST P	ERFORMI	NG AGEN	CIEZ		
	5070	5077	5075	5073	2014	201
DEPARTMENT OF TRANSPORTATION AND COMMUNICATIONS	94	91	88	87	80	79
DEPARTMENT OF SCIENCE AND TECHNOLOGY	88	93	90	88	85	73
DEPARTMENT OF AGRARIAN REFORM	99	700	83	88	P5	63
DEPARTMENT OF ENERGY	81	73	63	95	83	54

Source: Reports on Disbursements from government servicing banks

INSIGHT FROM A DBM JUNIOR LEADER

The Birth Pains of the GAA-as-Release Document

irth is an opportunity to transcend. To rise above what we are accustomed to, reach deeper inside ourselves than we are familiar with," wrote author Marcie Macari². I agree, but in another sense. While we were rolling out the GAA-as-Release Document (GAARD) in December 2013, I realized that simplifying a complex process was like human birthing, as Macari had described it: I rose above what I was not used to and accessed from within myself, allowing me to fulfil the pressing task at hand.

During the first stages of implementing the GAARD, my team at the Standards and Policy Division of the Budget Technical Service was to create a process to consolidate data coming from the different Budget and Management Bureaus. This process would churn out the data needed to group the funds into two: either under the "For Comprehensive Release (FCR)" or the "For Later Release (FLR)" categories. At first, I was apprehensive not only about the process we were to create, but also about how this reform would actually be implemented. Nobody knew because it was never executed before, as far as we were concerned.

Nevertheless, we moved fast to get it done. I created an Excel worksheet to consolidate the data needed for the FCR and FLR (also known as the "Negative List"). The FCR and FLR, both in Excel format, were eventually used as Annexes to the Guidelines on the Release of Funds for the inaugural implementation of the GAARD in 2014. But on the last working day of that year, December 27, we discovered that DBM's e-Budget System was not ready for the GAARD, even as the Annexes were already designed. The Unified Accounts Code Structure (UACS) code and amount of each program, activity, and project (P/A/P) under the Negative List in the e-Budget System still had to be encoded for the IT system to recognize the remaining balance of each agency's appropriations.

Technical Bureau).

By Loremee L. Pereda¹

Consumed by pressure, my thoughts were on two things: the management needed to release the FY 2014 National Budget Circular for Fund Release but I needed to file a leave of absence so I could prepare for my January 4, 2014 wedding, which was just a week away.

Nevertheless, my quick response was to solicit help from the IT staff. They encoded the UACS code of each P/A/P that was in the Negative List and backed up the data in the e-Budget System. It was midnight when we finished encoding, while also checking the appropriations of each agency and making sure that the figures matched the combined amounts of the comprehensive release and the amount included in the Negative List.

Not enough words could describe the hurdles we went through to help make the GAARD possible. This reform has brought us to where we are now: dramatically increased percentage in allotment releases, as well as more time spent on analytical work such as evaluating agency performance and identifying bottlenecks in implementing certain programs and projects.

Albeit all the challenges that evening of December 27, 2013, my January 4, 2014 wedding happily pulled through and I am now joyfully married and have experienced the true human birthing process through my twin boys.

¹ As of this publication, Pereda is a Supervising Budget and Management Specialist of the Budget and Management Bureau for Economic Development Woman's Guidebook for an Ar Sector, but was formerly with the Budget Technical Service (now the Budget

INSIGHT FROM A DBM JUNIOR LEADER

GAA-as-Release Document: A Luxury Car that Requires a Good Driver

A luxury vehicle needs a wise driver.

The GAA-as-Release Document (GAARD) policy could be likened to a luxury vehicle, equipped with the DBM guidelines, steered by wise agency drivers to navigate the transparency and accountability road and reach the final destination of an improved economy.

The GAARD's journey, however, is still wanting of that ideal navigation: poor planning that result in a significant number of project modifications, low budget utilization, and ignorance or defiance of budget guidelines. Transparency and accountability in this sense requires that the agencies submit specific programs, activities, projects and projects (PAPs) that need to be funded as well as indicate the corresponding implementing unit to which the funds should be released.

However, some project-based agencies have had a difficult time finalizing their priority projects during the budget preparation and planning stage, which result in a significant number of project modifications when budget execution comes. Project modifications lead to low budget utilization rates, thereby affecting the GAARD's primary objective of increasing government spending. As a result, the agencies find shortcuts or alternative ways to implement the projects even as budget guidelines are not followed.

These guidelines ensure that the implementation of the GAARD is in accordance with the country's existing laws, rules, regulations, and jurisprudence. While some of the guidelines brought confusion to the agencies—for example, the changes that had to be made to certain guidelines after the Supreme Court decision on the DAP, or the policy on "Comprehensive Release" that the issuance of SARO was still needed for some items before the budget could be

By Trisha M. Baraan¹

obligated—they are bound by law to adhere to the guidelines. Certainly, working outside of these guidelines to utilize fully their approved budgets is not justifiable.

The GAARD is a very powerful tool in achieving an improved economy for the country. Though it is recognized that some of the guidelines that govern it need to be revisited, the success of the GAARD depends mainly on the agencies as its driver. So long as the agencies manifest the characteristics of a 'reckless driver' and continue to practice poor planning, the GAARD as a vehicle would take a longer time to reach the end of its journey—an improved economy.

The GAARD will need sensible drivers who will live up to its objectives of increased government spending on the right programs and projects, matured, focused on its goals, and efficient especially in budget planning, which is a crucial factor in budget execution.

113

² Macari is a natural childbirth advocate and author of She Births: A Modern Woman's Guidebook for an Ancient Rite of Passage.

¹ As of this publication, Baraan is a Senior Budget and Management Specialist of the Budget and Management Bureau for Economic Development Sector.

INSIGHT FROM A DBM JUNIOR LEADER

Going Checkless and Cashless

The Modified Disbursement Payment System (MDPS) had gained substantial benefits since it was piloted in 2004 in select agencies, specifically reducing the volume of outstanding checks and addressing cash programming concerns. Seeing these benefits, the DBM broadened the system into the Expanded MDPS. Through Circular Letter No. 2013-16 dated 23 December 2013, the DBM required all the national government agencies and their operating units to implement the expanded system.

Before these two systems came into force, all disbursement transactions were done through the MDS checks, a process that was both cumbersome and risky. A lot of checks would have to be made each day and their safekeeping required a lot of effort. Further, this process was circuitous because payees would have to claim their checks personally at the Cash Division counter. Moreover, petty cash disbursements were done only by the cashier, a process that was prone to misappropriation, thus requiring tighter security measures.

One could already notice the positive effect of the Expanded MDPS at the onset. For example, disbursements were directly credited to the accounts of the suppliers, thus eliminating the need for a personal appearance of a liaison in the Cash Division. Also, payments were made in batches, thus reducing transaction time and bank-related costs.

On the other hand, we also encountered some difficulties. We were forced to create our own internal processes for a smooth implementation of the system, without deviating much from our current systems: an ICTSS-developed software was devised to generate the List of Due and Demandable Accounts Payables-Advice to Debit Account (LDDAP-ADA) form automatically; Disbursement Vouchers were left unsigned until the corresponding LDDAP-ADA was issued so as to avoid the same papers being approved by the Finance Director twice; among others. Basically, the new system proved to be a long cut of a previously concise payment procedure.

By Jeffrey DM. Galarpe¹

The Cashless Purchase Cards (CPC) also has its own pros and cons. Control of the fund is centralized and all disbursements required authority from a special disbursing officer. The liquidation of funds is efficient, because there was no cash involved. However, some issues rendered the CPC an inconvenient purchasing alternative. All petty disbursements for purchase of items for the department were made through the credit card: this eliminated small suppliers as options in the canvassing process because they do not accept credit card payments. This issue somehow limits the market and runs counter to the "lowest bid price available" provision in the procurement law. Further, because these disbursements would still be subject to auditing rules, a lot of processes and documentation are required in one payment transaction, thus resulting in penalty charges imposed onoverdue payments.

The DBM's BTB, in cooperation with the COA and the DOF-BTr, is crafting the proposed amendments to the circular to address these issues. Signatories to the forms will be determined to streamline the approval process; the use of the ADA and Checks Issued and Cancelled (ACIC) form will be used for both MDS checks and ADAs for uniformity; the inclusion of minimum supplier information to the LDDAP-ADA will make it conform to the COA's requirements as evidence of receipt of payment, etc.—all of will hopefully increase its efficiency and effectiveness inaddressing corruption issues and refining the disbursement structures.

The Expanded MDPS and the CPC systems are significant reforms in the government's payment systems. However, the implementation should be reviewed and revisions to the guidelines should be made in order to correct the unintended and unforeseen effects of these reforms. The acceptance and support of the implementing agencies should be secured in order for the systems to be sustained even in the next administration. The combination of strong support by the people using the systems and the improvements in the processes, the Expanded MDPS and the CPC will prove to be very good innovations in the government's payment schemes.

INSIGHT FROM A DBM JUNIOR LEADER

FDUs: A Closer Eye to Speed-Up Spending

any of us believe that it is a good habit to save for the future. In contrast, the government must spend because it must deliver basic services. If it deferred spending, public transport could be in disrepair, health facilities underequipped, classrooms insufficient, jobs scarce, among many other consequences of underspending.

The counterpart Full-Time Delivery Units (FDUs) established by the DBM helped put the spending of the agencies back on track: by closely monitoring the implementation of the agencies' programs and projects.

Working with the agencies allows us to help them lay down their action plans via their Monthly Disbursement Programs (MDPs), while looking at the prevailing assumptions behind the MDPs as well. We likewise help to identify chokepoints in program implementation, and address them by making catch up plans that include strategies on how to solve delays.

For example, the particular FDU that worked with the Department of Agrarian Reform (DAR) learned why the agency could not spend its budget as planned—the late submission of project proposals by its regional and provincial offices, the lack of eligible service providers, bidding failures, among others.

We found out that the agency had problems in aquiring the remaining landholdings that needed to be distributed under the Comprehensive Agrarian Reform Program (CARP). These landholdings are mostly private-owned agricultural lands subject to compulsory acquisition. In contrast, the lands that the DAR had acquired and distributed under the past administrations were mostly government-owned. Working on the remaining landholdings would take more than merely dividing the number of hectares by the remaining five-year schedule.

With this, we compelled the agency to commit to more doable and realistic targets based on more reliable forecasting methods and assumptions, and identify measures to address bottlenecks and fast-track disbursements.

¹ As of this publication, Belaro is a Senior Budget and Management Specialist of the Budget and Management Bureau for Food Security, Ecological Protection, and Climate Change Management Sector.

By Ma. Danive C. Belaro¹

First, target the landholdings that were workable, i.e., not marred by technical and legal issues, large enough to be divided among beneficiaries, and with a Notice of Coverage served and published. Consequently, the agency would monitor the accomplishment of its field offices based on the landholdings rather than the number of hectares delivered.

Second, the agency had required its provincial offices to submit the proposals to their regional offices at least two months before the start of any activity to provide ample for procurement.

Third, the FDU had helped the agency perform quarterly monitoring of the impact of various strategies and interventions made to resolve the bottlenecks in every stage of the project. According to our counterparts at the DAR, the flash performance monitoring report enabled them to synchronize the target, the budget, and the fund utilization.

Fourth, the agency understood better the weaknesses that led to its underperformance. For example, an agency can only maximize early procurement through well-structured and effective BACs. We likewise learned about the absence of consolidated reports submitted to the Central Office: without them, the evaluation of the agency's performance vis-àvis plans and targets cannot be undertaken. The spending performance of DAR is also contingent upon internal processes, which should be reviewed: for example, the private lands covered by agrarian reform undergo various stages before awarding to beneficiaries. The DBM FDU likewise should understand how these problems contribute to delays so it could to help draw up effective interventions.

While the disbursement of the agencies has grown, government underspending remains a challenge. A more aggressive effort should be undertaken to speed up public disbursement: and from it seems, it should begin from realistic plans and cash programs.

Much needs to be done, but we hope our next leaders would have the zeal to consider and strengthen the groundwork we have laid down through the FDU.

As of this publication, Galarpe is an Accountant IV of the Finance Service.

Delivering Measurable Results • The Aftermath of the DAP The Aftermath of the DAP • Delivering Measurable Results

The Aftermath of the DAP

"[I]t has been adequately shown as to be beyond debate that the implementation of the DAP yielded undeniably positive results that enhanced the economic welfare of the country."

Supreme Court of the Philippines

IN ARAULLO, ET AL. VS. AQUINO, ET AL., JULY 1, 2014

The Disbursement Acceleration Program (DAP) was introduced in the second half of 2011 when government disbursements severely fell short of target. It was a reform intervention to speed up public spending and boost economic growth. In contrast to the PDAF, which was a Special Purpose Fund in the Budget, the DAP was a mechanism that was hinged on the President's power to use savings to augment resources for high impact and priority programs and projects. The DAP also made use of the Unprogrammed Fund to deploy windfall revenues for additional spending (see Budget Integrity and Accountability).

The DAP drew controversy nonetheless.

In 2013, at the height of the public outcry over the abuse of the Priority Development Assistance Fund (PDAF) in the past (see The End of Pork As We Know It), legislators who were implicated in the scandal shifted the spotlight to the DAP by tagging it as a mechanism similar to the PDAF. With a public deeply angered by the PDAF controversy, and despite the government's defense, such allegation gained momentum and motivated several petitions for the Supreme Court to declare the DAP unconstitutional.

On February 3, 2015, modifying its decision on July 1, 2014, the Supreme Court ruled with finality that, while the DAP indeed delivered on its intended result to boost economic growth, three acts under the DAP were invalid.

Why the Need for the DAP?

"DAP is different from PDAF... It's clear that with DAP, the people's money was never stolen—the funds were used for the benefit of Filipinos. And not for later, not soon; but—now: Programs that could be implemented immediately were implemented immediately."

President Benigno S. Aquino III

STATEMENT ON THE SUPREME COURT'S 2014 RULING ON THE DAP

The Aquino administration's efforts to plug spending leakages early in its term, coupled by the chronic inability of the agencies to deploy resources promptly, had the unfortunate impact of slowing down spending. From January to September 2011, national government disbursements contracted year-on-year by 7.3 percent and fell below target by a whopping 16.1 percent. As a result, GDP growth slowed down to 3.6 percent in the first three quarters of 2011, from 7.6 percent in the same period of 2010 (DBM, n.d.).

October 2011. The measure made use of the President's power over savings as well as the unprogrammed appropriations: two authorities that past administrations had used. The administration sharpened the use of these authorities by prioritizing programs and projects that were fast moving or quick disbursing, urgent or priority in terms of social and economic development objectives, and performing well and could deliver more services with additional funds (DBM, n.d.).

Together with efforts to push the agencies to catch up on

After the DAP was implemented, disbursements in

their spending, the government introduced the DAP in

the fourth quarter expanded by 32.5 percent year-on-year. As a result, disbursements for the whole of 2011 grew by 2.3 percent, though the government still spent below program by 9.0 percent. A World Bank report said the DAP "was partially successful and contributed 1.3 percentage points to GDP growth in [the fourth quarter]" and pushed GDP growth to 3.6 for the full year of 2011 though it was still below the target of 5 percent (2012).

A Launch Pad For Reforms

At the same time as it implemented the DAP, the government implemented a host of reforms to improve the speed of budget execution and, in the first place, the implementationreadiness of programs and projects. These reforms included the disaggregation of lump-sum funds into detailed programs and projects (see Linking Planning and Budgeting); and the deployment of Account Management Teams and the introduction of the GAA-as-Release Document policy (see Faster and Efficient Budget Execution).

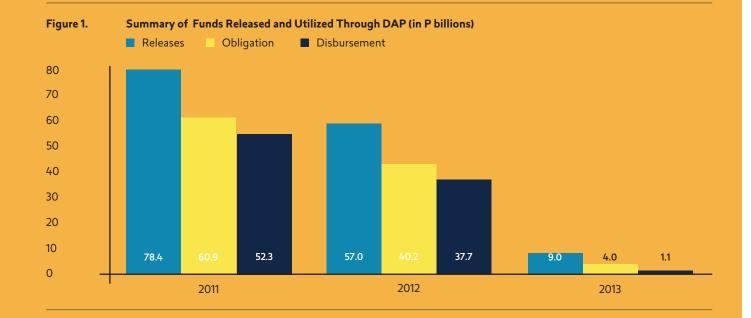
The DAP continued to be implemented in 2012 and 2013 alongside these reform measures, although to a lesser magnitude than in 2011 (see Figure 1). The total allotments released for projects identified through the DAP reached P144.3 billion, or 2.6 percent of total releases from 2011 to 2013. More than half or P80.6 billion went to infrastructure projects and other capital outlays, including the rehabilitation of LRT Lines 1 and 2 and the construction of tourism roads. Among the 116 projects that were supported by DAP included the DOE's

Sitio Electrification Program, TESDA's Training-for-Work Scholarship Program, and the DOST's groundbreaking Project NOAH (DBM, n.d.-a).

In 2012 and 2013, the government's disbursements increased year-on-year by 14.1 percent and 5.8 percent, respectively; and the gap between actual spending and program narrowed further to 3.4 percent and 5.5 percent, respectively. Infrastructure and other capital outlays grew by a whopping 57.7 percent and 42.2 percent for those two years. Such improved performance contributed to boosting GDP growth, which reached 6.8 percent in 2012 and 7.2 percent in 2013.

The Supreme Court Ruling on the DAP

The final decision of the Supreme Court on February 3, 2015, after acting on the motion for consideration filed by the government, did not declare the whole of the DAP as unconstitutional. Rather, it ruled that two acts under the DAP on the use of savings were unconstitutional: the declaration of unutilized appropriations—in the form of unobligated allotments and unreleased appropriations—as savings; and the transfer of savings from the Executive branch to augment the appropriations of offices outside the Executive. It also declared void the use of unprogrammed funds without a Treasury certification of windfall revenue collections (see box in the next page).



The Decision on DAP on February 3, 2014

Araullo, et al. vs. Aquino, et al. (SC, 2015)

"WHEREFORE, the Court PARTIALLY GRANTS the petitions for certioral and prohibition; and DECLARES the following acts and practices under the Disbursement Acceleration Program, National Budget Circular No. 541 and related issuances UNCONSTITUTIONAL for being in violation of Section 25(5), Article VI of the 1987 Constitution and the doctrine of separation of powers, namely:

(a) The withdrawal of unobligated allotments from the implementing agencies, and the declaration of the withdrawn unobligated allotments and unreleased appropriations as savings prior to the end of the fiscal year without complying with the statutory definition of savings contained in the General Appropriations Act; and

(b) The cross-border transfer of the savings of the Executive to augment the appropriations of other offices otside the Executive.

The Court further DECLARES VOID the use of unprogrammed appropriations despite the absence of a certification by the National Treasurer that the revenue collections exceeded the revenue targets for non-compliance with the conditions provided in the relevant General Appropriations Acts."

Moreover, the Court applied the doctrine of operative fact, acknowledging the beneficial result of the DAP even as it ruled that certain acts under it may be legally infirm: "Not to apply the doctrine of operative fact to the DAP could literally cause the physical undoing of such results by destruction, and would result in most undesirable wastefulness (Supreme Court of the Philippines, 2014)." In its final decision, the Court extended the benefit of the doctrine of operative fact to the proponents and implementors of the DAP; and likewise affirmed that "the authors, proponents and implementors of the DAP, being public officers, further enjoy the presumption of regularity in the performance of their functions (Supreme Court of the Philippines, 2015)."

An Opportunity for Further Reform

Even if the DAP generated controversy, the terminated measure nonetheless provided the government with an opportunity to pursue further budget and management reforms: specifically, those that ensure that Congress' power of the purse is upheld, while giving the Executive limited but reasonable flexibilities.

For one, in line with the Supreme Court decision, the government clarified the definition of savings and the parameters for their use, as well as the provisions that govern the use of the Unprogrammed Fund, starting with the 2015 GAA (see Budget Integrity and Accountability). The clarification of the policies on savings and augmentation, as well as the rationalization

of unprogrammed appropriations, were also included in the proposed Public Financial Accountability Act.

Furthermore, key PFM reforms were implemented to ensure that the government implements the Budget promptly in a manner that adheres faithfully to Congress' approved Budget. The Unified Accounts Code Structure, the unified accountability reports, and the development of ICT-based systems should enable the government to accurately account for and report how each item of appropriation was implemented (see Integrated PFM). The continued application of the GAA-as-Release Document, meanwhile, is being supported by efforts to strengthen the capacity of the agencies to implement programs and projects. The controversy was also one of the motivations for the proposed Public Financial Accountability Act: a landmark measure that modernizes the Philippines' legal framework on PFM.

"We must inculcate in the minds of our finance people the importance of planning and linking it to budgeting. Careful planning results in an efficient budget execution. With this process, we can avoid what happened with DAP. Likewise, the validity of appropriations should be one year as continuing appropriations distorts target-setting under the Performance-Informed Budgeting regime."


Undersecretary Luz M. Cantor

DBM BUDGET PREPARATION AND EXECUTION GROUP

PROCUREMENT REFORM

IN A NUTSHELL

- A good procurement system is vital to effective public expenditure management and to the delivery of services to citizens on time, at the most reasonable cost, and with the best quality.
- More than a decade ago, the Government Procurement Reform Act (GPRA) was enacted:
- It was a landmark measure that consolidated all fragmented laws and policies on public procurement and established open, transparent, and competitive bidding as the standard.
- However, public procurement was still beset with problems—from corruption issues to delays in service delivery—due to varying interpretations of the law and the weak capacity of the agencies to undertake the procurement process.
- In the last six years, the government introduced several measures to reform procurement:
- Implemented the Early Procurement Policy to expedite the process
- Began the revision of the Implementing Rules and Regulations of the GPRA to ease the processes and encourage more suppliers to participate in government projects
- Maximized the bulk-buying powers of the Procurement Service (PS) to save on costs
- Adopted the Agency Procurement Compliance and Performance Indicators (APCPI) to assess the procurement practices of the agencies
- Modernized the Philippine Government Electronic Procurement System (PhilGEPS) to expand its functionalities and to, eventually, enable e-bidding
- Further improvements to procurement will require a shift in the mindset of the agencies—from mere compliance to performance and results. Measures to consider include:
- Introduce measures to shorten the average procurement turnaround
- Complete, widely disseminate, and implement the revised IRR of the GPRA
- Further strengthen the PS, including a possible corporatization
- Strengthen the capacity of the agencies for procurement, beginning with better planning
- Complete the modernization of the PhilGEPS



Delivering Measurable Results • Procurement Reform

At the heart of public expenditure management is procurement: the process by which the government acquires goods and services at the most economical means, provides opportunities for businesses, and reduces leakages in the use of public funds.

From 2008 to 2012, an average of P318 billion of the Philippine Budget was spent for public procurement requirements. The said amount accounts for an average of 21 percent of the national budget and 3.7 percent of the GDP (ADB, 2013a).

The Asian Development Bank (ADB) highlighted the importance of having a sound public procurement system. "Sound public procurement policies and practices are among the essential elements of good governance. Good practices in procurement reduce costs and produce timely results; poor practices lead to waste and delays (ADB, 2002)."

The Organization for Economic Cooperation and Development¹ (2015), meanwhile, laid down the elements of a sound procurement system: 1) procurement rules and procedures are simple, clear and secure access to procurement opportunities; 2) effective institutions to conduct procedures and conclude, manage, and monitor public contracts; 3) sustainable human resources to plan and carry out the procurement processes; 4) appropriate electronic tools to facilitate the process and; 5) competent contract management.

EARLY EFFORTS FOR PROCUREMENT REFORM AND DIGITIZATION

Landmark Law Crucial But Insufficient

"The passage of a landmark procurement reform law has been a major achievement in the context of Philippine politics. But the war is far from finished. Enforcement has always been the Achilles heel of Philippine legislation."

J. Edgardo Campos and Jose Luis Syquia

MANAGING THE POLITICS OF REFORM: OVERHAULING THE LEGAL INFRASTRUCTURE OF PUBLIC PROCUREMENT IN THE PHILIPPINES, 2006

The passage of the Government Procurement Reform Act² (GPRA) of 2003 during the Arroyo administration was vastly celebrated. It was, after all, a crucial reform measure to cure the old system of outdated and fragmented laws and multiplicity of uncoordinated issuances that led to confusion; slow procurement action due to difficulty in enforcing such fragmented rules; and the procurement system's overall vulnerability to corruption.

Aside from unifying all procurement-related laws and issuances, the GPRA established a governing body for all public procurement: the Government Procurement Policy Board (GPPB). Such body was tasked by the law to, among others: formulate procurement policies, rules, and procedures; ensure the dissemination of such rules to implementing agencies; monitor and evaluate compliance to procurement rules; provide tools to attain efficiency and accountability; and push for the professionalization of procurement staff through capacity-building opportunities. The GPPB is supported by a Technical Support Office (TSO) for the technical and administrative work required for procurement regulation.

The GPRA espoused transparency, competitiveness, and accountability in procurement, as well as the streamlining of procurement processes and monitoring of government procurement activities. Prior to the enactment of the GPRA, the government began the pilot of an electronic system for public procurement in 2000 with the assistance of the Canadian International Development Agency.

The GPRA eventually mandated the further development and wide use of such electronic system: the Philippine Government Electronic Procurement System³ (PhilGEPS). The PhilGEPS project was lodged under the Procurement Service (PS), the central buyer of the government, which was established during the Marcos administration⁴ to leverage the bulk-buying powers of the government.

To further induce transparency in the procurement system, the agencies were mandated to invite third party observers, such as representatives from the civil society and the private sector during the various stages of the procurement process. Despite the passage of the GPRA, procurement was still beset with problems characterized by procurement-related corruption scandals as well as delays which hampered the efficient delivery of services.

The Country Procurement Assessment Report⁵ (CPAR), a tool designed to diagnose the existing public procurement of a country, released in 2008 identified the reasons causing the problems in the procurement system of the country. Among others, the CPAR cited some issues on the Procurement Law, such as the varying interpretation and lack of knowledge of the stakeholders on the law itself and its implementation and enforcement as challenges against the effective and efficient implementation of the procurement process.

Added to the issues on the GPRA itself is the weak capacity of the agencies, especially the procurement personnel in carrying out procurement activities: procurement is largely considered as an ad-hoc function of the members of the Bids and Awards Committee (BAC), who have their respective primary responsibilities. Moreover, the PhilGEPS at that time had limited features and capacity to handle large number of concurrent users.

GIVING FLESH AND BONE TO THE GPRA

How the government improved the procurement system

"Truly, I dare say that we are better off with the GPRA than without it. But I also dare say that we still have a lot of work to do to make public procurement more efficient, responsive and accountable."

DBM Secretary Florencio B. Abad

SPEECH DURING THE GOOD GOVERNANCE SUMMIT 2014

In line with its platform for good governance, the Aquino administration pursued procurement reforms aiming to clarify the existing polices, remove loopholes, streamline the processes, and maximize technological innovations.

A Head Start in the Procurement Process

The DBM reiterated the implementation of the Early Procurement Policy through Circular Letter 2010-9.7 Through the policy, the agencies are allowed to proceed with their procurement activities upon the President's approval of the NEP, short of award. The awarding of the contract to the winning bidder will take place upon the enactment of the

GAA or at the start of the fiscal year. The reform enabled the agencies, such as DPWH, to implement infrastructure projects earlier, and in the process avoiding the rainy season that usually causes delay in the course of project implementation (see Fast and Efficient Budget Execution and Insight of a Junior Leader on Early Procurement).

Revised the Implementing Rules of GPRA

The GPPB-TSO initiated a second review and revision of the Implementing Rules and Regulations (IRR) in January 2015.8 The objective of the IRR review is to further streamline, standardize and clarify the rules and procedures to address prevalent procurement issues in government. A Special Technical Working Group, the IRR Review Committee, was created to undertake the activities required for the review and revision. The IRR Review Committee conducted focused group discussions and IRR review workshops with relevant stakeholders, such as representatives from government agencies, observers, and bidders.

The revised IRR seeks to streamline the procurement process, motivate the procuring agencies to plan their procurement activities better, and encourage more participation from the business sector. Among others, the revised IRR clarifies the concept of an indicative Annual Procurement Plan (APP), which the agencies must prepare and submit as an input to the Proposed Budget. Normally, the agencies prepare their respective APPs only after the GAA has been enacted: a practice that oftentimes delays the implementation of programs and projects and also reveals the tendency of agencies to define the specifications of the goods and services that they procure only after the Budget is enacted, when these should have been accomplished during budget preparation and proposal.

The revised IRR likewise simplifies the submission of eligibility documents by the bidders. For one, the PhilGEPS certificate of registration suffices for the other documents that bidders used to submit. Other eligibility documents include the statement of the single largest completed contract and the statement of net financial contracting capacity or credit line commitment as proof of a bidder's financial capacity. The reduced number of documents should not only encourage more bidders to participate in public procurement but also lessen opportunities for the agencies to disqualify bidders during the eligibility stage.

Procurement Reform • Delivering Measurable Results • Procurement Reform

The revised IRR also seeks to reduce the cost incurred by the agencies in advertising bid opportunities in newspapers. In particular, it increases the threshold amounts for the procurement activities that must be advertised: for goods, from above P2 million to P10 million; for infrastructure, from P5 million to P15 million; and for consulting services, from P1 million to P5 million. Other key features of the revised IRR include the consolidation of all rules on the alternative modes of procurement in one set of guidelines, compared to the present situation in which these rules are fleshed out in several GPPB issuances.

In May 2016, the draft of the revised IRR was approved in principle by GPPB; after which, GPPB-TSO proceeded to refine said draft. In particular, development partners, including the WB and the ADB, are currently reviewing the IRR as well as the harmonized bidding documents. Once approved by the GPPB, the GPPB-TSO plans to disseminate the revised IRR together with the generic procurement manuals and the Philippine standard bidding documents. The GPPB-TSO likewise plans to roll out a series of intensive briefing and capacity building sessions for the oversight and implementing agencies, as well as for civil society organizations (CSOs).

Maximized the Procurement Service

The government issued A.O. No. 17 in 2011, which directed the agencies to use the PS in purchasing common-use supplies: from paper and pens to general cleaning materials. Such directive was also reiterated by the General Provisions of the annual GAA beginning 2012.

According to PS Executive Director Jose Tomas C. Syquia, the directive created a more conscious effort among procuring agencies to utilize the PS and maximize its bulk buying capacity as a fiscal management tool. The PS is now being tapped to procure for non-commonly used supplies such as information and communication technology (ICT) packages and software licenses. In 2016, the PS-PhilGEPS entered into a General Fare Agreement (GFA) with the Philippine Airlines, which grants the government a discount in procuring airline tickets—the top commonly-required item of government agencies, according to a survey conducted by PS. The GFA with PAL is projected to lead to Php 1.3 billion in savings, as well as facilitate the ease in procuring airline tickets. The utilization of PS led to a savings up to 30 percent for the government (see Table 1).

Table 1.	Savings of the Government from the Utilization of the Procurement Service		
Fiscal Year	Amount		
2010 - 2011	2 billion		
2012 - 2013	4 billion		
2013 - 2014	5 billion		
2014 - 2015	7 billion		

The administration also addressed the status of the personnel of PS. Since its establishment in 1978, all PS personnel were engaged through a job order basis. Not only that the set-up is not favorable for the employees, it also undermines the accountability of the employees towards the institution. In 2016, the Office of the President issued a memorandum creating four permanent senior official positions (Division Chief level) and reclassification of two senior positions, particularly the Executive and Deputy Director positions of the PS. The job order personnel were likewise reclassified to contractual positions.

Strengthened the Capacity of the Agencies to Procure

Source: PS

In 2012, the government adopted the use of the Agency Procurement Compliance and Performance Indicators (APCPI)⁹ system as a standard monitoring, assessment and evaluation tool. Through the APCPI, the strengths and weaknesses in procurement practices of the agencies are determined.

The APCPI is a self-assessment tool; therefore, its results need to be validated in terms of completeness, correctness, consistency, and responsiveness to the requirements of the APCPI assessment. One of the components of the APCPI is the confirmation of the results through tapping of various stakeholders. Once the results are validated and analyzed, the agencies are then expected to formulate an action plan to address the areas of weaknesses revealed by the assessment and adopt measures to sustain the identified strengths.

The episode of slow spending in 2014, the biggest under this administration with a 13.3 percent deviation against program, was mainly caused by structural weaknesses of NGAs and GOCCs. Fifteen percent of these structural weaknesses is attributed to procurement difficulties (see Figure 1, Faster and Efficient Budget Execution). In response, the government issued A.O. No. 46 in 2015, which directs all agency heads to implement measures that could speed up budget execution.

A section of the A.O. directed the adoption of measures to address issues on procurement. One such measure is the assignment of full-time support staff for the BACs. Members of the BAC and Technical Working Groups were also mandated to prioritize procurement assignment over their other duties. The agencies were also mandated to submit their annual procurement plans to the GPPB-TSO before the end of April of each year.

Departments with high volume of procurement activities—such as DPWH, DepEd, DOH, DOTC, and DSWD—were instructed to set up additional BACs. In relation to the additional personnel requirement, A.O. 46 also mandated the agencies to coordinate with DBM to ensure that the needed personnel and resources for organizational adjustments are addressed. The interventions introduced to strengthen the capacity of the agencies to conduct procurement are backed up with the continuous capacity building activities through the National Training Program conducted by the GPPB-TSO.

Expanded and Modernized the PhilGEPS

Along with the utilization of the PS, A.O. No. 17 also mandated the use of the PhilGEPS in all procurement activities of all the agencies. To increase their compliance to the rule to use the PhilGEPS, the government included the posting of bid notices and awards on the system as one of the good governance criteria in granting the performance-based bonuses (see Compensation Reforms). This strategy has been proven effective in getting the compliance of the agencies and is highly manifested in the increase of traffic in the website whenever the deadline of the uploading comes near.¹¹

Table 2.	Average compliance rate of PhilGEPS posting		
Fiscal Year	Amount		
2012	83.4		
2013	91.4		
2014	95.2		

Source: OGP Status Report of Initiatives as of 2016 1st Quarter

Aside from mandating the use of the PhilGEPS, road shows were conducted by the PS-PhilGEPS in order to raise the awareness of the agencies on the advantages of using the system: the wide dissemination of the bids in terms of

prospective bidders and the savings from advertising costs. Posting bid notices in the PhilGEPS cuts down the advertising costs as it eliminated the requirement to post the bid in three major dailies. According to the PS-PhilGEPS, the projected savings from advertising costs from 2001 to 2014 amounted to P818 million. The use of PhilGEPS has likewise increased (see Table 3), in terms of both the amount of bid opportunities posted as well as the number of merchants utilizing the system.

Capitalizing on the vast potential of technology in fostering transparency, accountability, and efficiency in the procurement process, the country included the modernization of the PhilGEPS as one of its commitment in the Open Government Partnership. The government entered into contract with Innove Communications, Inc. in 2013 to modernize the existing software of the PhilGEPS and expand its current functionalities.

Delivering Measurable Results • Procurement Reform

Table 3.

Utilization of the PhilGEPS as of June 2016

	2010	2011	2012	2013	2014	2015	2016
Agencies	10,945	12,804	15,772	18,341	23,650	27,635	28,789
Merchants	19,560	24,025	34,678	48,456	65,497	83,149	91,328
Bid Notices Posted	1,228,834	1,505,407	1,862,581	2,264,836	2,714,044	3,299,054	3,559,355
Total ABC	4.49T	5.13T	6.04 T	6.88 T	7.84 T	9.11 T	9.78T
Bid Awards Posted	228,166	300,445	428,370	609,075	807,032	972,223	1,090,645
Total Contract Amount Posted	324.81B	448.49B	687.29 B	947.78 B	1.33 T	1.79 T	2.27T

Source: PS-PhilGEPS

The modernization aims to enable e-bidding, a method by which the procurement process can be further streamlined and decrease if not totally eliminate human discretion and intervention in various stages of the procurement (see box).

More than tapping and maximizing technology, the modernization of PhilGEPS addresses contract management, one of the weak areas in Philippine procurement, as pointed out by PS Executive Director Jose Tomas Syquia and PhilGEPS Deputy Executive Director Rosa Maria Clemente.

Director Syquia said, "Most of the agencies in the Philippines follow a linear path in procurement. For them, procurement stops after the awarding of the contract to a winning bidder. But that shouldn't be the case. The procurement process should be treated as a cycle; thus the need to extend into contract completion and payment. This is where the contract management comes in."

Phases of the PhilGEPS Modernization

PHASE 1: BASE SYSTEM REQUIREMENTS

Phase 1A

- Pending Task- pending tasks of the users are listed on the first page of the user page
- Central Registration Facility Administrators, Procuring Entities including Bids and Awards Committees, Oversight Agencies, Auditors, Civil Society Organizations and Multilateral Development Banks– facilitates user role management
- Government of the Philippines Official Merchant Registry– central registration facility for suppliers, consultants and merchants, allows the upload of digital copies of eligibility documents
- Site Administration
 – facility for the system
 administrators to manage the system, specifically in
 terms of maintenance of reference files, terms and
 conditions, configure workflow, to name a few

Phase 1B

- Annual Procurement Plan
 – facility for the procuring entities to input their annual procurement plans
- Electronic Bulletin Board
 – facility for the posting of bid
 notices, uploading of bidding documents, including
 plans, drawings and bid supplies, creation of award
 notices and updates on the bid results and allows the
 registered merchants to browse the board
- Integrated Notices Publication
 – facilitates the
 publishing of all bids and awards notices posted
 via PhilGEPS to websites of government agencies
 through the Application Program Interface
- E-bid submission facility for the submission of technical and financial proposal online
- Bid Opening, Bid Evaluation, Post-Qualification– facility for the opening of electronic bids, recording

- of results of bid opening and evaluation and inviting merchant for post-qualification
- E-payment for the E-bid submission- connected with bank/e-payment for the payment of membership in the PhilGEPS, bid documents and posting of bids and performance securities
- Security and Audit Logs

 a feature that guarantees
 that all write events and access to sensitive data
 are captured in the audit trail and facilitates the
 authentication of bidders using the e-signature and
 Digital Signature Certificate (DSC)
- CSO and Auditor Module

 provides a platform for CSOs and COA auditors to monitor all the stages of procurement and submit their observation reports

Phase 1C

- Virtual Store (Common Use Goods)

 allows the order and reserve of common-used goods listed in the E-Catalogue provided by the PS
- Inventory Management System— an end-to-end inventory management system of the PS, connected to the Virtual Store which gives information on the availability of the stocks
- E-payment for Virtual Store
 – connected to the banks
 or e-payment gateway which allows procuring entities
 to pay online
- Virtual Store (Non-Common Use Goods)- allows the direct procurement, without public bidding from suppliers through the PhilGEPS VS for non-commonused goods listed in the E-Catalogue provided by the PS

Procurement Reform • Delivering Measurable Results • Procurement Reform

PHASE 2: MANAGEMENT INFORMATION SYSTEM

- Pre-bid Conference- for the conduct of online pre-bid conferences to respond to queries of prospective bidders
- Procurement Management Information System (MIS) provides a comprehensive set of functionalities that capture all relevant information for procurement management to incorporate performance indicators to match the objectives of public procurement
- Feedback Mechanism– allows the users, e.g., observers and auditors, to provide feedback on the information posted on the website
- · Fiscal MIS- connected to the Inventory Management System for tracking of stock availability
- Mobile App- to display PhilGEPS Electronic Bulletin Board and search facility on mobile (Android and iOS)

PHASE 3: E-CONTRACT MANAGEMENT (CONTRACT IMPLEMENTATION)

- Online Tender Acceptance- facilitates the response of the winning supplier/contactor to the Notice of Award/Notice to Proceed through the electronic signing of the documents, either by e-signature or DSC, if available
- Online Signing of the Contract Agreement
 – facilitates
 the online signing of contracts using the e-signatures/
 DSC of the concerned authority and requires the
 countersignature of the contractor/suppliers
- Contract Management

 targets efficiencies for both agencies and business with the following functionalities:
- Online Contract Template Library contains the template library of contracts with common set of terms and conditions for the reference of the users
- Online Issue of Notice to Proceed
 verifies the
 receipt of electronically signed undertaking from
 the contractor before the release of the Notice to
 Proceed (NTP) and allows the issuance of the NTP
 to contractors online
- Integration with E-bid Submission Module– facilitates the instant availability of information on the contract terms and other details on the contract to the Contract Management module and the processing of contractor payments based on the information made available from the E-bid Submission Module
- Integration with Payment Module Database– facilitates the tracking of earlier payments made or advances by the contractor, cost overruns through the integration with the e-Contract

- Contract Status Tracking
 – tracks contracts which
 are active, closed, and terminated; allows third
 party verification on the information on progress;
 and hosts the uploading of inspection reports, with
 photographs
- Contract Variation provides a workflow based on the approved contract variation and retains all explanations regarding the variation requirement, and generates contract variation letter/e-mail
- Tracking Securities among others, displays the details of the securities of bidders (tender security, performance security, and retention money) along with the date of issue, validity for proper and timely management of such securities, allows the management and tracking of securities and provides auto-alerts to procuring entities
- Tracking Warranties provides for the creation of inventory of warranties of all goods and services, generates the alert on warranty expiry and flags the record that warrants action by the authority
- Disputes or Resolution Management- provides a form to file complaints and tracks the handling process of the complaints as well as resolution status
- Liquidated Damages Management
 – provides a form
 to fill out on the details of liquidated damages, an
 easy tool to calculate the liquidated damage whilst
 tracking the target against the delivery dates
- Contract Analytics captures the information on the project such as accomplishment on the project vis-à-vis the time elapsed, the payments made, etc. in order to generate report

- Automatic Bill Preparation—supports the automatic generation of the bills based on the contract agreement, applies service tax, and also tracks the delays in project implementation and applies penalty clauses accordingly. The facility also tracks the delays in payments to the contractor and applies an interest payment, accordingly.
- Audit Trail- maintains reports and audit trails as required by COA and checks the compliance of

- the contract to relevant provisions of the General Accounting and Auditing Manual
- Contract Administration maintains the central repository of all contract information (e.g., contract status, contracted parties, contract period)

As of date, the PS-PhilGEPS has successfully completed the base system requirements of the modernization project. In 2015, the e-Bidding Parallel Run was implemented in two agencies, PS-PhilGEPS and DPWH. Later on, five pilot agencies were trained for the e-Bidding modules.

SHIFTING THE MINDSET ON PROCUREMENT

From Compliance to Performance and Achieving Results

"It is easy to blame the procurement law, but the real problem is the weak link between planning, budgeting, and acquisition. If the agencies only identify what they need long before they procure, they will be able to prepare the project specifications and other relevant procurement documents. Doing so encourages businesses to participate in procurement: after all, they won't bid if the projects' technical specifications are up in the heavens but their budgets are small.

"We need to capacitate a cadre of procurement professionals who can plan ahead, pin down their project specifications well, and realistically cost these projects. We also need agency heads who are committed to strengthening their agencies' capacity for procurement, and who act expeditiously on procurement matters, such as the award of contracts to winning bidders. We must always remember: public procurement delayed is public service denied."

Executive Director Dennis S. Santiago

GOVERNMENT PROCUREMENT POLICY BOARD - TECHNICAL SUPPORT OFFICE

The procurement system in the Philippines has come a long way. However, despite efforts to strengthen the agencies' capacity to procure, it remains to be the most significant challenge to effective procurement. Among others, the government should further streamline the existing processes and build on what has been put in place in terms of maximizing technological innovations.

Hasten and Enforce Procurement Timelines

The time dedicated to the procurement process has greatly improved from the past: from six months to one year, now it is down to three months, and in some instances to 28 days. However, it is still imperative that the average procurement process be complied with to ensure the timeliness of the delivery of services to the people. Aside from further pushing the agencies to implement the Early Procurement Policy, the government should likewise explore other measures to hasten the process by, among others, ensuring the wide dissemination and implementation of the newly revised IRR.

Disseminate and Implement the Revised IRR

The revision of the IRR is expected to aid in hastening the procurement process while not reducing the embedded accountability controls. The government should be able to widely disseminate the changes effected in the IRR to ensure its effective implementation across all the agencies. Such efforts should include a sound communication strategy and an intensive capacity building program for procurement personnel. The existing bidding documents, templates, and manuals, as well as training modules and reference materials, also need to be updated to reflect the latest revisions of the IRR.

Delivering Measurable Results • Procurement Reform

Provide a Conducive Environment for the PS

Proposals were made during the term of the outgoing administration to convert the PS into a government corporation; however, such moves have not yet borne fruit. The new administration should consider the corporatization of PS to ensure the financial viability and maximize the potential of the government's bulk buyer. At present, PS functions like a GOCC as it doesn't receive funding from the GAA: it provides for its own operating expenditures from the proceeds of its profits. It is important for PS to be corporatized so that it can function independently and make the necessary improvements in its organization and processes. The government may also seek alternative options to improve the organizational performance of PS and the welfare of its employees.

Strengthen the Capacity of Agencies and Professionals to Procure

Agency capacity remains to be the primary challenge to effective procurement. Areas that require intervention would be in the preparation of project specifications and cost estimates, as well as the preparation of the Annual Procurement Plans. Information from the GPPB-TSO show that poor procurement planning accounts for a huge chunk of delays in the procurement process.

"Agencies usually blame procurement for the delays in project implementation, but it is usually caused by poor planning. Biddings fail due to poorly prepared cost estimates and specifications. We in the Philippines usually plan several weeks or months before, in other countries, they plan for five years."

Executive Director Jose Tomas C. Syquia PROCUREMENT SERVICE

The full impact of measures to address the difficulties in the procurement under A.O. No. 46 still remains to be seen. Anecdotal accounts from the agencies suggest that providing additional items to accommodate full-time staff for procurement alone is not sufficient as it had been difficult for them to fill up the positions created: given the highly technical nature of the work, the market for procurement professionals is likewise tight.

The capacity of the BACs, along with their TWGs and full-time secretariats, can likewise be strengthened through continuous capacity development. The professionalization of procurement personnel should thus be given great attention: among the proposed means to help achieve this goal is the proposed establishment of a procurement institute.

More and more, the mindset of the agencies towards procurement needs to be changed. Often, procurement is viewed as an administrative task rather than as an effective tool for fiscal management.

Open and Inclusive Procurement

The GPRA provided a breakthrough for the participation of civil society organizations (CSOs) in the procurement process. However, such space has yet to be fully maximized by the CSOs. A list of the CSOs that can be invited to observe procurement proceedings, and their respective fields of interest, is already present. However, such a roster of CSOs engaged in procurement monitoring should be strengthened through a capacity development program for procurement observers. The establishment of a reporting mechanism for the feedback and reports of the citizens could also help broaden the engagement of citizens in public procurement.

Another untapped mechanism for citizen participation is the confirmation of the APCPI results. Two years after the roll out of the APCPI, in 2014, the confirmation of results was pilot tested.¹² The pilot test revealed that CSOs found the validation a worthy activity and expressed their willingness to be engaged. However, they may require trainings and other capacity development activities. Likewise, they raised a concern on the operational expenses they would incur in the process of engaging the validation process.

Complete the Modernization of the PhilGEPS

The government should undertake the completion of the PhilGEPS modernization project in order to fully enable e-bidding. So far, only Phase 1 of the project has been implemented due to delays on the part of the service provider. Once the three phases are put in place, a complimentary capacity building on the e-bidding module should be rolled



NOTES

- ¹ OECD is an organization supporting governments in reforming their public procurement systems to ensure sustainable and inclusive growth and trust towards the government. The OECD Development Assistance Committee, in partnership with the World Bank, formulated the Methodology for Assessing Procurement Systems (MAPS), the framework by which governments' public procurement systems are being assessed.
- ² R.A. No. 9184
- ³ The PhilGEPS was launched as a replacement to the Electronic Procurement System which was pilot-tested by the government in 2000, patterned to the Merx, the Canadian e-procurement system.
- ⁴ Created through Letter of Instruction No. 755 on October 18, 1978. E.O. No. 285 s. 1987 and E.O. No. 359 s. 1989 reiterated the mandate of the PS and directed its expansion.
- ⁵ To date, the country has five existing CPARs, three major assessments in 2002, 2008 and 2012, and minor updates in 2003 and 2005.
- ⁶ The GPRA mandates each procuring entity to establish a single BAC composed of at least five but not more than seven members. The BAC is chaired by at least a third ranking permanent official which, in the case of departments, is an Assistant Secretary. Based on the IRR of the GPRA, other members of a Department's BAC include the Directors of the legal, administrative, and finance services. The GPRA allows agencies to create separate BACs if the number and complexity of items to be procured warrant the same.
- ⁷ In January 2009, the GPPB, released Circular 01-2009, which first introduced the practice of procurement, short of award upon the approval of the NEP. However, the compliance among the agencies on the said policy was low, thus, the reiteration of the policy in 2010.
- ⁸ The first revision of the IRR of the GPRA was in 2009 and it covers for the application of the bidding documents for foreign-assisted projects.
- ⁹ The APCPI assesses the procurement systems of agencies through four pillars namelyCompliance with the Legislative and Regulatory Framework, Agency Institutional Framework and Management Capacity, Procurement Operations and Market Practices; Integrity and Transparency of the Agency Procurement System, the same pillars used in the CPAR. Procurement practices of agencies are subjected against 16 indicators and 40 sub-indicators.
- Suggested confirmators for the APCPI include representatives from CSOs from the pool of observers maintained by the GPPB or by the procuring entity, the COA auditor of the procuring entity, and private sector organizations such as the Philippine Institutie of Certificed Public Accountants and the chambers of commerce.
- ¹¹ According to an interview with Procurement Service in November 2015
- ¹² Through the support of the Philippines-Australia PFM Program, the DepEd, in partnership with the Ateneo School of Government, pilottested the confirmation of APCPI though the CSOs in eight DepEd divisions across the country.

INSIGHT FROM A DBM JUNIOR LEADER

Early Procurement: Just Do It!

Procurement reforms are one of the hardest reforms to implement. The early procurement policy is no exception.

My journey as a procurement practitioner started in 2009 when I was designated to be part of the technical working group (TWG) of the DBM Bids and Awards Committee (BAC). As a member of this TWG, I would be assigned a specific project to handle its procurement, from preparation of the bidding documents to the issuance of notice to proceed to the winning bidder. It was challenging at first—but you begin to understand the law more when you actually practice it.

In 2009 and 2010, the GPPB and the DBM issued guidelines on the implementation of the early procurement policy: the GPPB Circular 01-2009 dated January 20, 2009 and the DBM Circular Letter 2010-9 dated December 30, 2010. Both guidelines allow the start of the procurement of projects before awarding of contracts, which means the activity can be done even before the annual GAA is passed provided that the President has submitted the NEP to Congress.

At the DBM, these guidelines enabled us to procure, even before the start of the year, the requirements we needed routinely, such as water supply and janitorial and security services. This practice helped the DBM ensure timely supply of goods, as well as prevent the renewal of contracts. Despite these clear advantages, we found out that, anecdotally, only a few agencies had begun to comply with the early procurement policy.

I further learned that the agencies were skeptical about the validity of issuances that allowed procurement prior to availability of appropriations without a corresponding law to back it up. My counterpart operation bureaus in the other agencies relayed to me this anecdotal account when we would talk about underspending and low performance of agencies. I personally did not find a reason for their concern as early procurement was allowed only until before the awarding of contracts, which meant there was no need to provide appropriations yet.

By Atty. Maria Paula B. Domingo¹

The technical working group that worked on the provisions related to budget execution of the Public Financial Accountability Bill, of which I was a part, recommended a provision on early procurement during its conceptualization and drafting. The bill, however, was not passed by Congress.

As a remedy, the DBM Legal Service recommended that the early procurement provision in the PFM Bill be made part of the general provisions of the 2016 GAA. Thus, we now have the general provision on early procurement. Because of this provision, which now serves as the legal basis for the early procurement policy, hopefully more and more agencies implementing projects efficiently and on time.

¹ As of this publication, Domingo is an Attorney V of the Legal Service.

HOW WE
MODERNIZED
THE WAY WE
BUY GOODS AND
SERVICES

Procurement is a crucial stage in the budget execution process. It is the act by which the government taps the most capable suppliers that can provide goods and services with the best quality and at reasonable costs and timeframes. Hinging on the policy thrusts of the Government Procurement Reform Act, the administration aimed to declog procurement, leverage technology, maximize the government's bulk-buying power, and improve the capacity of agencies to procure.

Speed

Procurement is a complex and time-consuming process. It normally takes 3 to 4 months to procure a contractor for an infrastructure project. To hasten the process, the government introduced the *Early Procurement Policy*: upon the submission of the Proposed Budget, agencies could proceed with procurement activities. Hence, agencies may award contracts once the GAA is enacted and begin implementing projects at the start of the fiscal year.

Digitization

The government modernized the *Philippine Government Electronic Procurement System (PhilGEPS):* once a mere bulletin of bid announcements, it now supports a merchant registry, a bid notification feature, an integrated notice creation feature, an Auditor and Civil Society module, and e-Bidding. The PhilGEPS has also been improved to cater to more end-users and to now include a more robust Virtual Store, an Annual Procurement Plan module, and an E-Catalogue of common-use supplies procured in bulk by the government. It also has an electronic payment facility, a procurement management information system, and a contract management system. The government also incentivized agencies through the PBB (see pages 26-27) to comply with the requirement to post announcements of bids and awards through PhilGEPS.

Value for Money

The government leveraged its bulk-buying power to procure goods at the most affordable cost. It mandated agencies to use and maximize the *Procurement Service (PS)*—the government's bulk buyer—to purchase common-use supplies, such as paper and computers. This process resulted in savings of 30 percent at normal market prices. The government also modernized the PS.

Capacity of Agencies

Procurement must be strengthened across the bureaucracy. Thus, the government enabled agencies—especially those with large volume procurement requirements (e.g., DPWH)—to create additional bids and awards committees (BACs) and to assign full-time procurement technical staff to support BAC operations and other procurement activities¹ (see pages 20-21).

Since 2012, the Government Procurement Policy Board (GPPB) has been assessing the procurement performance of agencies through the Agency Procurement Compliance and Performance Indicator (APCPI) framework. Based on these assessments, agencies formulate action plans to improve processes and address problems identified. The technical support office of GPPB has also been providing capacity-building trainings to procurement personnel.



¹Administrative Order No. 46 s. 2015

GOVERNMENT COMPENSATION REFORMS

Competitive Pay to Incentivize Good Performance

IN A NUTSHELL

- Government pay should be hinged on: equal pay for work of equal value; competitiveness with the private sector, performance-based; and financial sustainability.
- In the past, the government sought to implement these principles through the Salary Standardization Law (SSL) of 1989 and its updates, SSL II in 1994 and SSL III in 2009.
 However, key factors had constrained the implementation of these principles:
- Before SSL III, the ballooned fiscal deficit prevented salary hikes. In 2009, SSL III increased basic salary rates in four tranches up to 2012 and rationalized benefits.
- Distortions in pay across government, e.g., excessive bonuses in GOCCs, liberal grant of Magna Carta benefits, and "pabaon" in the military
- Principle of SSL III for performance-based pay not fully implemented
- Since 2010, reforms for just, competitive, and performance-based pay have been pursued:
- After the full implementation of SSL III, introduced SSL 2015 to bring salaries to at least 70 percent of market rates and institutionalize performance-based incentives
- Addressed distortions: rationalized GOCC pay, clarified the provision of *Magna Carta* benefits, pursued military and uniformed pay reforms after ending "pabaon"
- Introduced the Performance-Based Bonus (PBB) to reward performing employees
- Moving forward, the government should continue to address issues that constrain a fair, competitive, performance-based, and sustainable pay system:
- Continue to improve revenue collections to fund increases in salaries under SSL 2015 without eating into productive spending
- Continue to cure pay distortions, e.g., via military and uniformed pension reform
- Cure issues in implementing the PBB to motivate public servants



In the public sector, an ideal compensation system is anchored on four guiding principles: (1) equal pay for work of equal value; (2) competitive pay with counterparts in the private sector; (3) performance-based compensation, in which the employees' and their organization's performance are linked to the pay they receive; and (4) fiscal sustainability, in which personnel services costs are maintained at manageable levels in proportion to total government expenditure! Implementing these principles help attract, retain, and motivate competent and committed public servants.

Ultimately, a fair, competitive, performance-based, and sustainable pay system helps the government deliver timely and quality services to citizens.

Since 1986, the Philippine government has pursued measures to abide by these principles. Foremost of such measures was the Compensation and Position Classification Act of 1989, or the Salary Standardization Law (SSL). The SSL sought to address pay disparities across government agencies by standardizing the compensation of all government employees. The SSL was subsequently amended in 1994 (SSL II) and in 2009 (SSL III). The amendments provided for additional financial benefits in order to adjust pay levels to address rising living costs as well as to standardize the allowances and incentives in government.

"The implementation of all three laws improved government compensation and contributed to the upliftment of the economic status of public servants. The compensation reforms also increased the saleability of working for the government."

Assistant Director Maria Lourdes Aganon

DBM ORGANIZATION, POSITION CLASSIFICATION, AND COMPENSATION BUREAU

SITUATION BEFORE 2010

The SSL III and Persistent Disproportions in Government Compensation

By leveraging salary increases with responsibility and accountability, all three SSLs upheld the basic ethos of "equal pay for work of equal value." Thus, all three SSLs had recognized, although not resulting in a significant monetary adjustment, the differences in duties and responsibility of positions. Moreover, they had raised the salary grades of critical and hard-to-fill positions, as well as the qualification requirements, complexity of functions, and labor market conditions. The SSLs likewise sought to address the overlaps in the salaries of supervisors and subordinates, which had also been a cause of personnel dissatisfaction.

However, key factors had constrained the objectives of the SSL to establish a fair, competitive, performance-based, and sustainable pay. First, fiscal constraints that limited the government from raising salaries to be at par with the private sector, although the SSL III was enacted in 2009 when the deficit eased. Second, there were exemptions from the SSL. Third, bonuses and other additional benefits were not tightly linked to performance.

Before the SSL III: Salary Hikes Hampered by Fiscal Constraints

Before the enactment of the SSL III, the unstable fiscal situation (see Fiscal Management) prevented the government from bringing salaries closer to market rates. After a five-percent pay increase for all government employees in 2001,² salary rates had remained stagnant because of a ballooned fiscal deficit and the increasing personnel services (PS) cost that reached an average of 33.8 percent of total expenditures annually from 2001 to 2005. With the fiscal crisis in 2004, increasing the salary rates would further constrain resources for capital outlays and priority programs.

In response, the previous administration began the Rationalization Program in 2004 in an attempt to curb the high PS costs, while modernizing the bureaucracy as well (see JLD sidebar on the Rationalization Program). When the fiscal deficit eased, the government made across-the-board salary adjustments in 2007 and in 2008.³ While across-the-board increases had provided the much-needed economic relief to employees, the problem, however, was that the salary rates were not benchmarked with the private sector.

Delivering Measurable Results • Government Compensation Reforms

Government Compensation Reforms

The SSL III: An Updated Framework for Competitive and Performance-Based Pay

Eventually, Congress passed Joint Resolution (J.R.) No. 4 in 2009, otherwise known as the SSL III, to bring salaries closer to market rates and enshrine performance in the pay system. The SSL III upgraded the basic salaries in four annual tranches from 2009 to 2012, and in the process addressed distortions in salaries. The SSL III also standardized allowances and benefits, and introduced a performance-based incentive scheme "to reward exemplary civil servants and well-performing institutions.4" The SSL III enforced all these elements through the Total Compensation Framework.

Components of Total Compensation as Rationalized by the SSL III

- 1. Basic Salary Plus Step Increments
- 2. Standard Allowances and Benefits
- Personnel Economic Relief Allowance (PERA) monthly allowance of P2,000
- Clothing Allowance Annually at P5,000 per employee
- Year-end Bonus and Cash Gift the year-end bonus is equivalent to one month basic salary while the cash gift is currently pegged at P5.000
- 3. Specific-Purpose Allowances and Benefits
- Representation and Transportation Allowances (RATA) given monthly to division chiefs and up; RATA rates have increased over the years to keep up with rising costs
- Honoraria token payments for services rendered beyond the normal duties and responsibilities, such as for serving as lecturers in seminars
- Hazard Pay given to government personnel, such as health workers and uniformed personnel who are exposed to dangerous situations
- Subsistence Allowance allowance for meals or sustenance
- 4. Incentives
- Incentives for the employee's loyalty to government service, such as loyalty incentives and anniversary bonuses
- Incentives for the agency's performance in exceeding financial and operational targets, such as the Collective Negotiation Agreement incentive and for the employee's performance, such as the Productivity Enhancement Incentive

Distortions in Government Pay due to Exemptions

Even as the SSL III sought to standardize and rationalize the government compensation system, inequity remained because of exemptions from the SSL. In particular, 27⁵ Government-Owned and Controlled Corporations (GOCCs) and Government Financial Institutions (GFIs) had been exempt from the SSL. Moreover, by virtue of their respective charters, some of the GOCCs and GFIs enjoyed a certain degree of fiscal independence from the national government.

Such exemptions were necessary to make the pay packages of GOCCs and GFIs, especially those with commercial operations, competitive with the market. However, such conditions were abused as excessive allowances and bonuses were granted to their officials and staff. For instance, an investigation conducted by the Senate Committee on Finance in 2010 found that the Metropolitan Waterworks and Sewerage System (MWSS) gave 25 months' worth of bonuses and allowances to its employees in one year (R. Chua, 2010). Moreover, because the compensation of members of the governing boards of GOCCs in the past had been unregulated, various directors or trustees granted themselves excessive and unauthorized bonuses and other compensation "regardless of performance and with poor attendance records (GCG, 2013)." Likewise, certain directors who were appointed to investee corporations had claimed bonuses, profit-sharing, and stock options that should have otherwise accrued to their respective GOCCs (GCG, 2013).

Liberal Interpretation of Well-Meaning Magna Carta Benefits

Prior to the SSL III, Congress initiated provision of allowances under separate laws, such as those benefits stipulated in Magna Carta for specific professions in the government—public health workers⁶, public school teachers⁷, social workers⁸, and science and technology personnel⁹. The socialled Magna Carta benefits aim to alleviate their economic conditions and to encourage skilled personnel to stay in government service.

However, the way these benefits had been implemented created distortions in government pay. First, the "unfairly liberal" interpretation of the Magna Carta laws meant that employees who were not the intended beneficiaries had received such benefits: for example, a bookkeeper working in a public hospital received Magna Carta benefits intended for medical personnel (INCITEGov, 2009a). Similar abuses had occurred in instances in which the full hazard pay were given to employees even if their exposure to health risks had been minimal; subsistence allowance were paid even on days off and non-working days; and, at times, double benefits were paid for the same purpose. Moreover, the Magna Carta laws do not specify the sources of funding; hence, savings were used to pay for these benefits. As the amount of savings varied among public hospitals, for example, workers therein did not receive the same amount of benefits. The same situation was true for health workers in local government units (LGUs), which had varying financial capacities to provide such benefits (Lavado, 2011).

The Illegal "Pabaon" for Generals

Likewise adding to the distortion in the government's compensation system were outright abuses in the management of public funds to pay for unauthorized compensation. The typical example was the "conversion" of "savings" from unfilled military and other uniformed positions. Such savings were used to provide, among others, the notorious "pabaon" or gift for retiring military officials. What had enabled this misapplication to happen was the release of PS funding to the military for both their filled and unfilled positions: an exemption to the general rule in which government offices would only receive funding for their filled positions.

"Pabaon' was a tradition in the military to convert part of their PS savings for other purposes not authorized by DBM or by law. When the chief of staff retires from the military, he gets an amount—sort a of gratuity of what he should be receiving as part of the services he rendered to the military. There were anecdotal instances that the 'pabaon' can go as high as hundreds of millions."

Assistant Secretary Tina Rose Marie L. Canda
DBM BUDGET PREPARATION AND EXECUTION GROUP

The illegal "pabaon" was being given in addition to the legally mandated pensions and other retirement benefits for the military and other uniformed personnel (MUPs). Adding to the inequity is that the retirement benefits of MUPs are paid by the government from the National Budget and not from a pension fund, such as the Government Service Insurance System (GSIS) to which civilian personnel contribute. The DBM has nonetheless tried to rationalize military pensions by keeping, starting 2009, a database of all military and uniformed personnel who retired as of this date.

Compensation Not Linked to Performance

The implementation of a performance-based incentive scheme "which integrates personnel and organizational performance" was not entirely true to the spirit of the SSL III. For instance, the Productivity Enhancement Incentive (PEI) provided each government employee between P5,000 to P10,000 yearly, regardless of their level of productivity or performance.

The SSL III, through JR No. 4, also institutionalized the grant of the Collective Negotiation Agreement (CNA) Incentive for "both management and rank-and-file employees of agencies with approved and successfully implemented CNAs in recognition of their efforts in accomplishing performance targets at lesser cost, in attaining more efficient and viable operations through cost-cutting measures and systems improvement." Introduced by the previous administration through Administrative Order (A.O.) No. 135 in 2005, the CNA Incentive required that the management and the employees' union must identify in their CNA cost-cutting and systems improvement measures that they would jointly undertake.

The CNA Incentive, paid yearly, was sourced from the savings generated from these cost-saving measures: usually from key items under the Maintenance and Other Operating Expenses (MOOE) of an agency, such as electricity and paper. However, the CNA Incentive had been prone to abuse. Some agencies "forced" the creation of savings by intentionally underspending at the expense of key programs. Others bloated their budgets for MOOE to generate higher "savings" in order to fund higher CNA incentives. As a result, some agencies had provided huge CNA incentives even if they failed to deliver services effectively.

KEY REFORM INITIATIVES AND ACCOMPLISHMENTS

How the SSL was Updated and Enforced Toward Competitive and Performance-Based Pay

The Aquino administration pursued reforms to ensure that public servants receive competitive and just pay. These reforms began with efforts to curb abuses in granting financial incentives to government officials and employees. The administration likewise sought to better link government pay and actual employee performance, as part of broader reforms to deepen the link between budgeting and performance (see Linking Budgeting and Results). In culminating these reforms, the administration reviewed the compensation scheme and proposed adjustments to bring government pay closer to or even at par with those in the private sector.

Delivering Measurable Results • Government Compensation Reforms

Government Compensation Reforms

"To succeed in our quest for change, we must strengthen and incentivize our public servants as promoters of reform and measurable results.¹⁰"

President Benigno S. Aquino IIIPresident's Budget Message 2011

Fully Implementing the SSL III and Review of its Impact

A government needs good leadership and competent staff to deliver public services effectively. Thus, the administration first fully implemented the SSL III until 2012. Despite the huge fiscal deficit that it inherited in 2010 (see Fiscal Management), the administration ensured that the requirements for the SSL III—P144.8 billion in total from 2009 to 2012 (see Table 1)—were fully funded. As it improved the fiscal health of the government, the administration not only fully funded the remaining three tranches of the SSL III: it also generated sufficient resources to implement its third (2011) and the fourth (2012) tranches by a month earlier to June, from the original schedule of July as stated in J.R. No. 4.¹¹

Table 1. Breakdown of Implementation Cost of the SSL III

Year	2009	2010	2011	2012	Total
Amount	22.8	42.6	38.7	40.7	144.8

Three years after the last tranche of the SSL III in 2012, the administration proposed another round of salary increases to narrow the pay gap between the public and the private sectors.

In line with J.R. No. 4 s. 2009, which provided for a periodic review of the government's Compensation and Position Classification System every three years, DBM initiated a compensation study in 2015, through a private consulting firm¹², to determine the competitiveness of government pay in relation to that in the private sector and craft a compensation strategy to bring government pay closer to market rates.

The Compensation and Benefits Study for the Public Sector, which covered actual pay rates in 2014, revealed that the government pay was, on the average¹³, 45 percent below market. The salaries of sub-professional staff (SGs 1-10), such as administrative assistants and drivers, were found to be competitive. In contrast, professionals (SGs 11-24) were found to receive as low as 41 percent of market rates; while middle managers and executives (SGs 25-28) only about a third of the pay of their counterparts in the private sector (see Table 2). These findings gave urgency to propose another round of adjustments in the government compensation system, in addition to the decreased purchasing power of government employees by as much as 12.2 percent due to inflation from 2012 to 2015.¹⁴

A New Round of Hikes to Make Government Pay Competitive

The government developed a new compensation adjustment strategy for 2016 to 2019. Guided by the principles of the J.R. No. 4 and the findings of the compensation study, the government adopted the following parameters (see Parameters for the SSL 2015) in designing the proposed SSL 2015. The proposal builds on reforms that had been implemented since 2010 to curb the abuses that led to inequities in the compensation system, as well as to link pay with performance.

As a result, the proposed SSL 2015 scales up the basic salaries by a weighted average of 27 percent. It likewise introduces a new benefit—the mid-year bonus—as well as enhances the existing Performance-Based Bonus (PBB) (see Figure 1). The Mid-Year Bonus or 14th Month Pay is equivalent to onemonth basic salary, in addition to the 13th Month Pay. The enhanced PBB, which will be given starting in 2017, will be an additional bonus contingent on performance, which is equivalent to one to two months' basic salary. In total, the basic salary increase, the mid-year bonus, and the enhanced PBB will raise the compensation for all salary grades by an average of 45 percent (see Table 2).

The SSL 2015 would cost P225.8 billion, to be paid out in four tranches from 2016 to 2019. The government could afford such increase given the improving revenue collections and

Table 2. Competitiveness of SSL 3 and SSL 2015 Rates Compared to Market

Job Category	Sample Positions		Market Position of Government Pay SSLIII	Market Position of Government Pay SSL2015
Sub-Professional (SGs 1 to 10)	Utility Worker Driver Messenger	Clerk Administrative Assistant	126% to 79% of market	154% to 88% of market
Professional (SGs 11 to 24)	Economist Agriculturist Accountant	• Engineer • Lawyer	76% to 41% of market	86% to 70% of market
Middle Manager (SGs 25 to 28)	Director I Director IV Executive Director		39% to 34% of market	70% of market
Executive (SGs 29 to 33)	Assistant Secretary Undersecretary Secretary	SenatorVice-PresidentPresident	32% to 23% of market	70% of market

Parameters for the SSL 2015

- Raise the minimum salary (SG 1) from P9,000 to P11,068 a month;
- To attract and retain talent, bring the compensation of government personnel to at least 70 percent of the market median for all salary grades;
- Correct salary overlaps in order to recognize differences in duties and responsibilities;
- Strengthen the link between pay and performance, especially for those in higher ranks;
- Temper the cost of benefits (i.e., GSIS premiums and PhilHealth contributions) and allow for higher take-home pay, especially for those in the lower salary grades.

the containment of the country's fiscal deficit. Moreover, the compensation adjustment would not impede development spending. The total PS cost as a percentage of the total Budget would continue to decline as projected: from 29 percent in 2015 to less than 25 percent in 2018. Capital expenditures, including infrastructure outlays, would continue to increase to 30 percent by 2018 as projected.

The proposed compensation adjustment, however, was not passed into law before Congress went on recess in February

Figure 1. Compensation Strategy under the SSL 2015



	2016	2017	2018	2019	
Cost	57.906 B	54.393 B	65.976 B	47.544 B	Total 225.819 B

2016 due to a deadlock on the issue of increases in pension of the military and uniformed personnel. Thus, President Aquino III issued E.O. No. 201 on February 19, 2016¹⁷ to effect the new compensation strategy. The E.O. increases the basic salaries of civilian personnel, and provides for the grant of the Mid-Year Bonus and the PEI amounting to P5,000 for all government

Delivering Measurable Results • Government Compensation Reforms

Government Compensation Reforms

employees. The PBB amount, meanwhile, will be based on the monthly salary rates starting in 2017. The E.O. also provides for the increase of hazard pay and the grant of a substantial Provisional Allowance and Officers' Allowance, in lieu of base pay increase, for active military and uniformed personnel.

Rationalized benefits in GOCCs

In 2010, the government imposed a moratorium in the grant of incentives in the GOCCs, pending a review by the Cabinet-level task force on the compensation system of GOCCs. 18 Consequently, President Aquino issued E.O. No. 24 in 2011 to prescribe the rules governing the compensation of members of the Board of Directors or Trustees of GOCCs and government financial institutions. The E.O. set the maximum allowable compensation for members of the Board of Directors or Trustees based on the assets and revenues of the GOCC, as well as the maximum rates for per diem in board and committee meetings.

"The Aquino administration standardized and rationalized the per diems of the Board of Directors of GOCCs that were subject of abuse before. It also initiated the drafting of the bill on the GOCC Compensation System, which was eventually passed by Congress as the GOCC Governance Act of 2011."

Asec. Myrna S. Chua

DBM ORGANIZATION AND SYSTEMS IMPROVEMENT GROUP

Subsequently, the Governance Commission on GOCCs (GCG), created through the GOCC Governance Act of 2011 (see Fiscal Management), determined the compensation and position classification system of the GOCCs, especially those that were SSL-exempt, based on their commercial operations and financial sustainability. The government adopted the Performance Evaluation System for GOCCs in 2013 to tie in incentives with performance. The GOCCs then started to use a performance scorecard as basis for granting performance-based incentives.

In 2016, President Aquino issued E.O. No. 203 to establish a Compensation and Position Classification System (CPCS) and a General Index of Occupational Services (IOS) Framework for the GOCC Sector, which were developed by the GCG after a compensation study. The CPCS, in particular, limited the total compensation of GOCC officers and employees to basic salaries, standard allowances and benefits, specific-purpose allowances and benefits, and variable pay.¹⁹

Clearer Parameters for Magna Carta Benefits

The administration likewise called for the re-evaluation of the funding and guidelines for Magna Carta benefits, particularly for health workers, in accordance with J.R. No. 4. The review resulted in issuances that clarify the grant of such benefits to health workers and science and technology workers.

One issuance was the DBM-DOH Joint Circular (J.C.) No. 1. s. 2012 that rationalized the guidelines on the grant of hazard pay, subsistence allowance, and longevity pay so that only deserving employees were paid those benefits. It prescribed the rules and regulations in providing said benefits, such as the hazard pay for public health workers at SG 19 and below. Their hazard pay should be based on the degree of exposure to high risk and low risk hazards, as well as on the number of workdays of actual exposure, but at rates not to exceed 25 percent of the monthly basic salary. However, in 2015, the Supreme Court ruled that the provisions of the DBM-DOH Joint Circular were unenforceable insofar as it lowers the hazard pay at rates below the minimum. A revised Joint Circular on Hazard Pay is currently being drafted by the DBM and the DOH. The said J.C., which will be issued in 2016, will prescribe the rules on the payment and rates of the hazard pay for public health workers.

Another joint circular, J.C. No. 1, s. 2013, was issued by the DBM and the DOST to provide for the rules and regulations on the grant of compensation-related Magna Carta benefits to scientists, engineers, researchers, and other science and technology personnel. Similar to the DBM-DOH circular, the DBM-DOST joint circular provided for the inclusion of the funding requirements of the Magna Carta benefits for government employees in the annual Budget. It also rationalized the guidelines for honoraria, per diem, hazard pay, subsistence allowance, and longevity pay.

Another joint circular, J.C. No. 1, s. 2013, was issued by the DBM and the DOST to provide for the rules and regulations on the grant of compensation-related Magna Carta benefits to scientists, engineers, researchers, and other science and technology personnel. Similar to the DBM-DOH circular, the DBM-DOST joint circular provided for the inclusion of the funding requirements of the Magna Carta benefits for

government employees in the annual Budget. It also rationalized the guidelines for honoraria, per diem, hazard pay, subsistence allowance, and longevity pay.

The End of Pabaon: An Opportunity to Implement Reforms

The government pursued reforms to curb leakages in the incentives given to military and other uniformed personnel (MUPs). Dovetailing the revelation of the "pabaon" scheme, the government through the DBM withheld the release of budgets for unfilled MUP personnel to the Armed Forces of the Philippines (AFP) and the Philippine National Police (PNP) until these institutions submitted to the DBM validated rosters of active personnel. These lists of personnel, as validated, were further verified against other personnel databases, such as actual payroll; records of the Employees Compensation Commission (ECC) to which all employees of the national government, whether uniformed or civilian, contribute; and the government servicing banks that handle the payment to soldiers and the compensation of MUPs.

Similarly, the DBM, the AFP, and the PNP agreed that the rosters of MUPs be rid of so-called "ghost" personnel and retirees. The administration likewise took the opportunity to implement other reform initiatives in the MUP sector, including the use of automated teller machine (ATM) cards with biometric data in releasing pensions to retirees. The "pabaon" issue also motivated the introduction of Cashless Purchase Cards (see Faster and Efficient Budget Execution) to curb abuses related to cash advances and the "conversion" of PS expenses to others.

"We also went after the pension leakages because we received anecdotal information that pensions were being received even by those who already died. We limited the number of pensioners who could receive their pension via checks; and we required the periodic updating of the pension list. We also requested the military and PVAO, agencies in charge of pension, to ask all pensioners to re-register using the ATM.

"Of course, it was not easy. They complained. They went to social media, to the media, to anyone who would listen. But because of this process of cleansing the pension roster, we were able to give back to the national government, in forward estimates, P1 billion each year for three years."

Asec. Tina Rose Marie L. Canda
DBM BUDGET PREPARATION AND EXECUTION GROUP

Linking compensation and performance: PBB and CNA

In 2011, President Aquino issued A.O. No. 25²⁰ that created a task force to develop a mechanism to link the compensation of personnel to their individual and their respective agency's measurable performance, which gave rise to the Performance-Based Incentive System (PBIS) in 2012.²¹

The PBIS provided for two incentives for qualified government employees: the PEI, which was a P5,000 incentive given across the board; and the PBB, a maximum P35,000 incentive (see Table 3) granted to employees based on their contributions in attaining their organization's goals and targets.²² For the employees to be entitled to the PBB, an agency must meet all the conditions of good governance set annually by the A.O. 25 Task Force (see box); achieve at least 90 percent of each of Congress' approved targets specified

in the GAA; and achieve at least 90 percent of the agency's priority commitments to the President as stated in their Secretary's Performance Contract.

Good Governance Conditions for FY 2015

- Maintain/update agency Transparency Seal (Sec. 91 of 2015 GAA)
 The agency's Transparency Seal must include posting of its system of ranking delivery units and individuals, Quality Management Certificate from an international certifying body or the agency's Operations Manual, whichever is applicable.
- Maintain/update PhilGeps posting
- Maintain/update Citizen's Charter or its equivalent

Delivering Measurable Results • Government Compensation Reforms

Government Compensation Reforms

The PBB featured a rationalized distribution of incentives based on the performance of bureaus and individuals. It likewise provided a system of forced ranking for PBB eligible office and employees.

Based on performance, 10 percent of the delivery units were ranked by the department secretary as "Best Bureaus;" while 25 percent were ranked as "Better Bureaus." The remaining 65 percent fell under the 'Good Bureau' category. Within each "bureau" or service delivery unit, employees were similarly ranked as "best," "better," or "good" based on their individual performance. The SSL 2015 institutionalizes the PBB, which will be equivalent to one to two months' basic salary depending on the ranking of the delivery unit starting in 2017.

Table 3.	PBB Rates of Incentives, 2016					
Group Performance Category	Individual Performance Category					
	Best Performer	Better Performer	Good Performer			
Best Bureau	35,000 (20%)	20,000 (35%)	10,000 (45%)			
Better Bureau	25,000 (15%)	13,500 (30%)	7,000 (55%)			
Good Bureau	15,000 (10%)	10,000 (25%)	5,000 (65%)			

Note: Bureau refers to the delivery unit. The rates were also used in 2012 to 2014; in 2015 and beginning in 2017, the rates were pegged against the monthly basic salary of the individual employees.

Table 4.

Source: Executive Order No. 80, s. 2012

In the process, the PBB enabled the public servants to understand better their individual roles vis-á-vis the service delivery commitments of their agencies, as well as promote better teamwork and improve transparency and accountability. A World Bank study presented to the DBM (Hasnain and Banuri, 2014) on pay and performance reported that government employees perceived the PBB as having "induced improvements in management practices" and a "performance driver and motivation for public service." Moreover, since its implementation in 2012, the participation rate of the agencies in the PBB had increased from 96 percent in 2013 to 99 percent in 2014 (see Table 4): an indication that more heads of the agencies saw the value of the PBB as a driver in meeting their service delivery commitments. Likewise, the compliance of the agencies with the good governance conditions had increased from 88 percent in 2012 to 98 percent in 2014. Marked improvements had been recorded in the compliance rate for the Transparency Seal (see Fiscal Transparency) and the disclosure of procurement notices and awards through the Philippine Government Electronic Procurement System (see Procurement Reform).

FY 2013 (98%) 189 out of	192 agencies	FY 2014 (99%) 190 out of 192 agencies		
СО	4	СО	5	
Departments	23	Departments	23	
OEOs	36	OEOs	36	
GOCCs	15	GOCCs	15	
SUCs	111	SUCs	111	

PBB Participation Rates in 2013 and 2014

The administration likewise made the grant of the CNA Incentive²³ performance-based, in line with the intent of J.R. No. 4, as well as the provisions of A.O. No. 25. Employees become eligible only if their agencies meet 90 percent of their respective performance targets in the GAA as well as the Secretary's Performance Contracts. To curb excessively high bonuses, the government capped the CNA Incentive at a maximum of P25,000 per employee starting in 2011. The DBM-issued circulars on the CNA Incentive likewise specified that the CNA Incentive be funded only from a limited set of allowable MOOE allotments: traveling expenses, communication expenses, repairs and maintenance, transportation and delivery expenses, supplies and materials, and utility expenses. The circulars issued beginning in 2014 likewise specified that the balances of allotments for programs, activities, and projects (P/A/Ps), which were discontinued or deferred, as well as allotments intended for the acquisition of goods and services to be delivered to the agency's clients, could not be used as sources of funding for the CNA.

CHALLENGES AND NEXT STEPS:

Is the Pay System Already Competitive, Performance-Based, and Sustainable?

The SSL 2015 was envisioned not only to increase government compensation but also to institutionalize the PBIS and other reforms that clearly link government compensation with measurable performance. As the 16th Congress had failed to approve this measure before its regular session closed, President Aquino issued E.O. No. 201 to effect the compensation adjustments. While allowed by J.R. No. 4 s. 2009, the fact remains that an E.O. is not a law that cannot easily be reversed. Beyond institutionalizing the SSL 2015 through law, however, the next administration may need to look into other laws and practices that affect the fairness, competitiveness, performance-orientation, and sustainability of the government's compensation system.

Make Compensation Competitive

Under E.O. No. 201, government compensation will be at least 70 percent of the market median by 2019. In this light, the government must sustain the increase in revenue collections and the reduction of the fiscal deficit to finance the four tranches of compensation adjustments as well as to contain PS costs to less than 30 percent of the total Budget. However, proposed revenue-eroding measures pose risks to ensuring adequate resources for the salary adjustments. The continuing demand to increase salaries in order to beat inflation does not only create demands on the fiscal space but also have the effect of pressuring the private sector to hike salaries. There are reports of exodus of private school teachers to the public sector to enjoy better benefits (Sambalud, 2014).

Address Pay Inequities Within Government

Even with the issuance of E.O. 201, key distortions in the government compensation system could remain unaddressed if existing laws providing additional benefits would not be reviewed. First, on Magna Carta benefits, the provision of additional benefits to workers in hazardous jobs may be needed; however, the specific funding sources for those benefits should be identified to ensure the equitable implementation of the law. Second, even with the issuance of E.O. No. 201 for national government and E.O. No. 203 for the GOCC sector, pay inequities within government will remain because of the differing pay scales in these two issuances. While giving certain GOCCs a higher pay scale than those in the regular agencies may be justifiable as the former compete with the private sector, a review may be necessary in order to establish common compensation standards, whether in

the regular agencies or the GOCCs. The difference between these two groups may be in the form of incentives and other performance-based benefits.

"I believe no distinction should be made, in terms of compensation, among ALL government employees to attain a truly standardized compensation system across the entire bureaucracy."

Assistant Director Elena Regina Brillantes

DBM BUDGET AND MANAGEMENT BUREAU FOR GOOD GOVERNANCE SECTOR

Delivering Measurable Results • Government Compensation Reforms

Government Compensation Reforms

Another urgent issue is the looming crisis in the pension of the military personnel. Based on DBM's projections, such pension cost will reach P73.09 billion in 2020 and overtake the total salaries of active AFP military personnel at P73.04 billion. As earlier discussed, inequities already exist between uniformed and civilian personnel, in which the former's retirement and pension benefits are paid out of the Budget, while those of the latter come from their contributions to the GSIS. Thus, efforts to reform the MUP pension system must be pursued, including the development of a pension fund scheme that is a part of, or similar to, the GSIS.

"Pending the passage of the MUP Pension Reform Bill in Congress, EO 201 is just an interim measure. It has given the national government space to review the automatic indexation and the non-contributing policies under the current system. The current system is no longer sustainable since the national government can no longer foot the entire cost."

Assistant Director Evelyn Peralta

DBM BUDGET AND MANAGEMENT BUREAU FOR SECURITY, PEACE, AND JUSTICE SECTOR

Strengthen Performance-Based Compensation

The E.O. No. 201 strengthens the PBB by making it equivalent to one to two months' salary depending on one's performance. However, a number of concerns expressed by government employees about its implementation should be addressed. In particular, the government should continue its efforts in making individual performance assessments more rigorous and evidence-based, while ensuring that such assessments are not too cumbersome for managers and employees to carry out. As DBM Asec. Myrna Chua emphasized, "the major challenge in implementing the PBIS is how to make the system a truly effective tool in incentivizing and rewarding performance."

Such efforts should be pursued in light of concerns on the forced-ranking system: across and within agencies, there exist varying interpretations of the implementation mechanics and criteria for rating performance and ranking delivery units and individuals. Such varied appreciation of the mechanism has been creating skepticism as well as impressions that the forced-ranking system is unfair and subjective. In the DBM itself, a Perception Assessment Report²⁴ surfaced suggestions to reconsider the forced-ranking process as it lacked transparency, appeared to be "very subjective and too restrictive as it was mostly based on favoritism among employees. [As such, for the respondents, it] is not an accurate measure of performance. (DBM, 2015b)" Respondents of the assessment also said that forced ranking "only encourages unhealthy competition instead of teamwork, increases tension, and creates faction/division among employees (DBM, 2015b)." To address some of these concerns, the A.O. 25 Secretariat conducted dialogues and orientations to level off understanding on the PBB guidelines. Moreover, the agencies were recently required to disclose their respective rating and ranking systems through their Transparency Seals.

NOTES

- ¹ Defined by Asec. Myrna Chua of the Organizations and Systems Improvement Group
- ² Across-the-board salary increases implemented by President Estrada through Executive Order (E.O.) No. 22 s. 2001 (10 percent); and by President Arroyo through E.O. No. 22 s. 2001 (five percent)
- ³ Across-the-board salary increases implemented by President Arroyo through E.O. No. 611 s. 2007 (ten percent), and No. 719 s. 2008 (10 percent).
- ⁴ As specified in provision d under 1. Governing Principles, Joint Resolution No. 4 (Authorizing the President of the Philippines to modify the compensation and classification of civilian personnel and the pay schedule of militaty and uniformed personnel in the government, and for other purposes)
- ⁵ Though Tourism Infrastructure and Enterprise Zone Authority (TIEZA) is SSL-exempt per Republic Act No. 9593, it still follows SSL provisions.
- ⁶ Magna Carta of Public Health Workers, Republic Act (R.A.) No. 7305
- ⁷ Magna Carta for Public School Teachers, R.A. No. 4670
- ⁸ Magna Carta for Public Social Workers, R.A. No. 9433
- ⁹ Magna Carta for Scientists, Engineers, Researchers, and Other Science and Technology Personnel, R.A. No. 8439
- Translated to English from its original statement: "Upang magtagumpay tayo sa ating laban para sa pagbabago, nararapat lamang na palakasin natin ang mga lingkod-bayan bilang mga tagapagtaguyod ng reporma at nasusukat na resulta."
- ¹¹ This is the schedule for the national government sector and GOCCs and GFIs; while for LGUs, JR No. 4 s. 2009 mandated that the salary adjustments be implemented beginning January.
- ¹² Towers Watson is a human resource consulting firm tapped by DBM to conduct the compensation survey.
- 13 Weighted average
- ¹⁴ Compounded inflation rate from 2012 to May 2015
- ¹⁵ The 13th Month Pay used to be divided into a mid-year bonus and a year-end bonus.
- ¹⁶ The total weighted average increase of 45 percent is composed of 27 percent from basic salary increases, 8 percent from the Mid-Year Bonus, and 10 percent from the PBB.
- "Modifying the Salary Schedule for Civilian Government Personnel and Authorizing the Grant of Additional Benefits for Both Civilian and Military and Uniformed Personnel"
- ¹⁸ Executive Order No. 7, s. 2010. Directing the Rationalization of the Compensation and Position Classification System in the Government-Owned and Controlled Corporations and Government Financial Institutions and for Other Purposes.
- ¹⁹ The CPCS covers the GOCCs whether these have been previously exempted from or covered by the SSL. It also does not apply to the GOCCs exempted from the GOCC Governance Act: the BSP, SUCs, cooperatives, local water districts, economic zone authorities, and research institutions. It also does not cover indirect compensation, such as life and retirement insurance benefits and provident fund benefits.
- ²⁰ Harmonization of National Government Performance Monitoring, Information and Reporting System.
- ²¹ Introduced in 2012 per Executive Order (E.O. No. 80)
- ²² For FY 2015, the government modified the PBB in the interim by pegging amounts to the basic salary rates of employees, rather than the fixed rates. A similar scheme was adopted under the SSL 2015.
- ²³ Budget Circulars No. 2011-5, 2012-4, 2013-4, 2014-2, and 2015-2

²⁴ The DBM Perception Report was prepared by the DBM's Internal Audit Service based on the perception assessment it conducted in September 2015 at the DBM. The assessment was participated in by 253 rank-andfile employees.

Delivering Measurable Results • Government Compensation Reforms Government Compensation Reforms • Delivering Measurable Results

HOW WE MADE GOVERNMENT PAY COMPETITIVE

0

0

0

0

0

0

0

0

ANNUAL PAY SLIP

For the Year 2016

PLANNING OFFICER IV

Salary Grade (SG) 22

Annual Basic Salary

Performance-Based Bonus

Productivity Enhancement

Personal Economic Relief

AMOUNT

569, 376

47, 448

35, 000

5 1 000

24, 000

52, 448

5, 000

25, 000

0

PARTICULARS

Mid-Year Bonus

Incentive (PEI)

Allowance (PERA)

Year-End Bonus (YEB)

Uniform/Cash Allowance

Collective Negotiation

Agreement (CNA) Incentive

(PBB)

(U/CA)

Attracting and retaining talent in government requires a competitive compensation package. Executive Order (E.O.) No. 201, s. 2016 increased compensation to at least 70 percent of market rates, rationalized previously abused bonuses, and strengthened the link between pay and performance.

The E.O. No. 201 rationalized other standard bonuses such as the PEI, PERA, YEB, U/CA, and CNA Incentive.

Collective Negotiation Agreement (CNA) Secretary's Performance Contracts

This sample pay slip shows increases in basic pay REPUBLIC OF THE PHILIPPINES and certain benefits of civilian employees of national government agencies as of the First Tranche Salary Schedule released in 2016. Three more tranches are scheduled from 2017 to 2019.

> E.O. No. 201 also covers LGU personnel, subject to the LGUs' financial capacity and other parameters.

The E.O. also increases the hazard pay and grants a substantial Provisional Allowance and Officers' Allowance for active military and uniformed personnel.

For GOCCs, E.O. No. 203 establishes a Compensation and Position Classification System for GOCC officials and personnel. Like in national government agencies, the E.O. institutionalizes performance-based incentives.

Annual Basic Salary: Scaled up by a weighted average of 27 percent, pre-E.O. No. 201 to the final tranche of E.O. No. 201. For this SG, the annual basic salary will increase by 11 percent in 2016 and by 53 percent in 2019 from pre-E.O. No. 201 rates.

Mid-Year Bonus: A new incentive for all employees equivalent to one-month salary

Performance Based Bonus (PBB): The Enhanced PBB is worth one to two months' basic salary depending on performance will be effective by 2017 onward.

Productivity Enhancement Incentive (PEI): Rationalized to a fixed P5, 000 each for all employees

Year-End Bonus (YEB): Equivalent to one-month salary plus a P5, 000 cash gift

On top of increasing basic salaries, the E.O. No. 201 introduced the Mid-Year Bonus and enhanced the PBB.

→ Total Gross Pay: In 2019, this bottom line will become P1,060,115, a 53-percent increase from P693,128 at pre-E.O. No. 201, if 1.25 months of the Enhanced PBB and the same benefits are included.

Assumptions: This salary represents step 1 of SG 22 with maximum amounts for PBB (best employee in the best bureau) and the CNA incentive. Computations exclude tax and other deductions.

Incentive: Capped at P25,000, given to employees whose agencies meet 90 percent of their performance targets in the GAA and the

146 147

0

INSIGHT FROM A DBM JUNIOR LEADER

The Struggle to Pass a Salary Hike

n April 2015, the DBM spearheaded the review of the government's compensation system, three years after the full implementation of the Salary Standardization Law (SSL) III in 2012. The review aimed to benchmark government compensation against the private sector, and to identify a proper strategy to make government pay competitive.

Some months after the review had begun, I was transferred from the Systems and Productivity Improvement Bureau to the Office of Asec. Myrna Chua. My new boss' first assignment for me was to work on the proposal on compensation adjustment, dubbed SSL 2015. However, I was still in college when SSL III was passed in 2009, so I barely understood how it was crafted. At the same time, I also had little background in compensation-related matters.

Nonetheless, the potential of our SSL 2015 proposal, which my boss said would feature many improvements compared to its predecessor, encouraged me to take on the task. The proposal would be based on a more comprehensive study, which covered comparable positions in the private sector. Moreover, it would aim to increase not only the salaries of government workers, but also ensure higher take-home pay.

Finalizing the proposal was both challenging and inspiring. It meant late nights and weekends in the office, working to make sure that our figures tallied and that all our information was correct. We dealt with follow-ups and queries from various groups and personalities as to when the SSL 2015 proposal would be submitted. But the work It was inspiring because I knew that once completed, this round of compensation adjustment wouldbenefit 1.5 million government employees.

It was a proposal that was not easy to "sell." Yes, the proposal was meant to raise government pay. We were introducing a new round of increases in basic salary over the next four years, and institutionalizing the grant of a Mid-Year Bonus equivalent to one month's salary and an enhanced PBB. How was it hard to sell then, right?

By Jessica D. Pedro¹

Unexpectedly, the proposal was met with criticisms, if not opposition. Some people looked at the proposal solely based on the Salary Schedule, which only referred to the monthly basic salary. They focused only on the P500-increase per month and not on the additional one-month bonus. They compared what a higher-ranking official would get over the entry-level employee. While their observations might have been valid, presenting them in social media without the proper context painted the wrong picture. We were not increasing salaries for the singular purpose of doing so, but more important, we were adopting a compensation strategy that would address gaps in the current system, one of which was that managers and executives in the government were paid much less than their private sector counterparts.

Getting the President's approval was a major milestone. As if the journey before the presentation to the House was not gruelling enough, the way to the Senate took a different turn.

Receiving feedback that the compensation adjustment was "abuloy (alms)" and "barya (loose change)," and seeing a tarpaulin that said "oppose SSL 2015" was disheartening, to say the least. However, comments, such as, "This is a good proposal," "This is very much needed," and "We are excited for this to happen" brought me comfort and affirmation.

Despite discouragements and the negativity, I always tell myself that while we cannot please everybody, I know that I am part of an undertaking that will benefit all government employees and ultimately the rest of the country.

And, for me, that is what matters.

I believe that overall, the SSL 2015 was a success for the Philippine bureaucracy because it meant steering government compensation toward competitiveness. We should continue to strive for a more competitive and rewarding compensation system for the hardworking and dedicated public servants, which would lead to a more inspired bureaucracy, with a renewed spirit to be of greater service to the Filipino people.

¹ As of this publication, Pedro is an Executive Assistant III of the Office of Asec. Chua.

INSIGHT FROM A DBM JUNIOR LEADER

The Difficult Task of Transforming Institutions

rom 2004 to 2013, I was part of the implementation of a vital reform initiative, the Government Rationalization Program, which was mandated under Executive Order (E.O.) No. 366, s. 2004 to transform the bureaucracy into an effective and efficient institution.

I was a Budget and Management Analyst back then and had been only in the DBM for more than a year when I was assigned to handle the drafting of the said E.O., as well as its Implementing Rules and Regulations (IRR).

I was a bit concerned in undertaking the task since said documents would be presented and approved by the key officials of the government, such as the late DBM Secretary Emilia Boncodin and former Civil Service Commission (CSC) Chairperson Karina David, and eventually by the President. But with the guidance and effective supervision of my Division Chief and my Bureau Director at that time, I was able to draft these issuances.

Part of my task was to evaluate the rationalization plans submitted by seven agencies: Department of Agrarian Reform, CSC, Bureau of Corrections, Career Executive Service Board, National Defense College of the Philippines, Philippine Army, and the Philippine Military Academy. Consequently, when I became a Division Chief in 2012, I reviewed the draft action documents as regard the evaluation of the plans of about 15 agencies.

As these plans were approved by the DBM, we then came up with a rationalized organizational structure and staffing pattern for said agencies, which were vital in improving the quality of their service delivery and enhancing their institutional capacity.

It took us a while before we completed the evaluation of the plans since there were instances that the proposed functional, organizational, and staffing shifts of the agencies were not consistent with E.O. 366 and its IRR, as well as DBM rules and regulations.

By Gerald G. Janda¹

In addition, in the numerous meetings and dialogues between the DBM and the agencies concerned that were conducted prior to the approval of the plans, the agencies would express their opposition about our findings and evaluation. During these instances, I would remain calm, sensitive, and tactful.

While I encountered some difficulties in dealing with a number of the agencies, I felt fulfilled whenever the rationalized organizational structure and manpower complement we recommended for them were approved by the DBM Secretary. I likewise considered our recommendations an opportunity for the agencies to become more effective and efficient in performing their core functions, and responsive to the needs of their clients.

I felt the gratitude of those who gained from this program. I particularly remember some employees, who were affected by the program and opted to retire from the service, approaching me and extending their gratitude to the DBM for this effort.

I am equally grateful for the deeper knowledge that I gained about the DBM's organization as well as the operations of the agencies that I worked with on this reform, and for the exposure I had to the many people in the government that I met in the course of this program.

I feel fortunate also that I became proficient not only in evaluating and reviewing organizational proposals, but also on staffing modification-related concerns. My presentation, facilitation, and negotiation skills were also honed through the many consultation meetings, dialogues, and briefings in the course of implementing the program.

I would be willing to be part again of a similar initiative that the DBM may take in the future. Our experience and lessons learned in the conceptualization and implementation of this program would be helpful in making a similar reform effort successful.

149

¹ As of this publication, Janda is a Chief Budget and Management Specialist of the Systems and Productivity Improvement Bureau.

LINKING BUDGETING AND RESULTS

Making Every Peso Count Through Measurable Performance

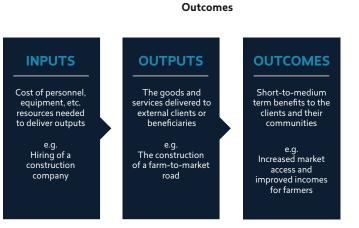
IN A NUTSHELL

- Governments should structure their Budgets and set up mechanisms to link expenditures with the agencies' performance commitments and their actual results.
- In the past, the government introduced the Organizational Performance Indicator Framework (OPIF), but this major reform was constrained by:
- The fragmentation of performance management in government
- The quality of performance indicators and targets
- The performance targets presented in a separate document
- The limited coverage of indicators due to the structure of the Budget
- · Since 2010, the government scaled up OPIF and made the link between budgeting and results clearer:
- Established the government-wide Results-Based Performance Management System, (RBPMS) using the OPIF as a core framework
- Improved the quality of performance indicators and targets and established the National **Evaluation Policy Framework**
- Included the performance indicators—both outcomes and outputs—in the Budget itself through the Performance-Informed Budget (PIB)
- Began the restructuring of the "line item" budgets of the agencies according to Programs through the Program Expenditure Classification (PREXC)
- Moving forward, the government should address key challenges to establishing an honestto-goodness performance budgeting system:
- Sustain the cohesion of the various oversight agencies
- Further improve the quality and integrity of performance indicators
- Close the accountability loop by strengthening the evaluation and reporting of the agencies' actual performance against their targets
- Complete the PREXC implementation and secure the buy-in of Congress



A government must utilize its scarce resources to deliver services to its citizens at the most reasonable cost and with measurable results. As such, governments "must create an institutional framework that enhances the probability that actual outcomes will conform to professed targets (Schick, 1998)." As discussed in a previous chapter, the annual Budget must be linked to the medium-term PDP so that limited resources are allocated and spent on programs that achieve the desired social and economic results or outcomes (see Linking Planning and Budgeting). As the government invests in the right priorities, each of its implementing agencies must

produce the goods and services—or outputs—at the right cost and quality, and in line with their mandates. The agencies must efficiently deploy the various inputs needed—personnel, equipment, and other resources—to deliver the output (see Figure 1). Figure 1. From Inputs to Outputs to



Among the PFM reforms implemented in various countries is performance budgeting: where budget management shifts from controlling inputs and ensuring financial compliance, to a greater emphasis on outputs and outcomes. Such reforms involve the reclassification of spending according to strategic objectives, as well as changes in the processes of allocating resources and accounting for resource flows to ensure their link with performance objectives (Andrews et al., 2014). Schick (2014) states that the contemporary concept of performance budgeting is generally defined by two models. The first, performance-driven budgeting, assert that allocations are firmly based on formulas that are hinged on actual or expected results. In contrast, performance-informed budgeting views that a more optimal approach is to inform Budgets by including relevant data on results being achieved.

"[l]t is now widely understood that government cannot budget for results unless they manage for results (Schick, 2014)." As such, performance budgeting has increasingly been viewed as a subset of performance management, and it has thus been expanded outside the process of budget formulation and even outside the PFM process itself.¹ These extensions or offshoots include initiatives that reduce ineffective or unnecessary spending, improve the monitoring and evaluation of programs and overall socioeconomic performance, hold political leaders and public managers accountable for policy and spending decisions, and empower citizens in making those decisions.



SITUATION BEFORE 2010

Scarce Resources Wasted on Ineffective Programs

"Previously, the National Expenditure program and the GAA were simply composed of numbers and line items without clearly explaining where exactly the funds were

Undersecretary Laura B. Pascua DBM BUDGET POLICY AND STRATEGY GROUP

As early as the Third Republic, Philippine policies expressed the principle that spending must lead to measurable results.² However, budgeting practices had traditionally been focused on inputs rather than outputs or outcomes.

In the process of formulating the annual Budget, the agencies' proposals had been focused on the cost of personnel, equipment, and other inputs they needed in implementing their programs. Funding decisions had been based mostly on their requirements for such inputs, not on how much and how well they should deliver goods and services (DBM 2012). Moreover, the agencies' budgets usually just "increased incrementally with little consideration of program duplication or overlaps, changes in agency mandates, or the impact of agency activities on attaining sector and societal outcomes (DBM 2012)."

Moreover, the form and structure of the Budget itself did not show a clear link between the appropriations of each agency and their contributions in meeting the agency's objectives.3

Delivering Measureable Results • Linking Budgeting & Results

The GAA has two contrasting features: "line items" in the budget, or specific appropriations for programs, activities, and projects (P/A/Ps), and lump-sum funds under the agencies' budgets and Special Purpose Funds (SPFs). This manner of presentation makes it difficult to assess an agency's performance—more so, how they contribute to attaining the country's development goals.

At the turn of the 21st century, the government attempted to link expenditures with their desired results through the Organizational Performance Indicator Framework (OPIF).

A pillar of the PEM Improvement Program, the OPIF sought to shift the focus of budgeting from inputs to outputs. Through this framework, the agencies focused resources on their mandates and core functions and on their respective P/A/Ps that would yield the most benefits. It also sought to enable the government to account for and report outputs delivered through the implementation of these P/A/Ps. Though supported by technical assistance,⁵ the OPIF was "homegrown and indigenized (DBM, 2011)." The OPIF was developed by DBM in coordination with other oversight agencies, such as NEDA.

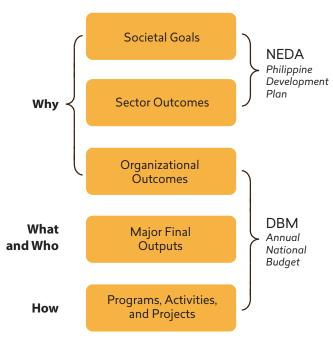
"The OPIF opened the gate for performance-based budgeting. It became the avenue for agencies to better understand and appreciate their mandate."

Dir Mary Anne Z. Dela Vega

DBM BUDGET & MANAGEMENT BUREAU FOR FOOD SECURITY,
ECOLOGICAL PROTECTION, AND CLIMATE CHANGE MANAGEMENT

A key feature of the system was the OPIF Logical Framework (LogFrame): a management tool that "tells a performance story of why, what, and how a department or agency delivers goods and services to its external clients (DBM, 2011)." The "why" pertained to the goals that an agency contributes to achieving, expressed through its organizational outcomes⁶ as well as the sector outcomes⁷ and the societal goals⁸ articulated in the PDP. The "what" and "who" pertained to an agency's Major Final Outputs (MFOs); and the "how" referred to the P/A/Ps of the agency (see Figure 2). The OPIF LogFrame guided DBM and the agencies in identifying spending priorities according to those that were most "linked" to their MFOs.

Figure 2. OPIF Logical Framework



Source: OPIF Reference Guide (2012). Department of Budget and Management

The introduction of the OPIF took about a decade and spanned the two previous administrations as it entailed a major shift in the government's budgeting paradigm: from the fixation on the inputs to a focus on the outputs. After taking an early form in 1998,9 the OPIF was first formally introduced during the formulation of the Budget for FY 2000,10 although its full-scale use took a back seat to addressing the fiscal crisis at that time (see Fiscal Management). The OPIF was revived in the budget preparation process through the 2005 Budget Call.¹¹ However, it was not until the 2007 budget preparation that the OPIF was "mainstreamed" in budget formulation: through the publication and release of the OPIF Book of Outputs, 12 which presented the LogFrames, MFObased budgets, and performance indicators and targets of 20 pilot agencies.¹³ The OPIF was subsequently expanded to include national government agencies, including the 112 State Universities and Colleges, in preparing the FY 2009 Budget (Oliveros, 2009).

While the OPIF was a major paradigm shift in budget management, it was implemented inadequately and was bogged down by several issues.

Fragmentation of Performance Management Systems

As discussed earlier in this chapter, it is important to view performance budgeting not as a stand-alone system, but one that should be interwoven with the overall performance management system of a government. Thus, the OPIF attempted to connect the various levels of performance management in the government: from the agency level, which are under the responsibility of DBM through the Budget; to the sectoral and societal levels, which are expressed in the PDP (previously called the MTPDP) and are overseen by NEDA (see Figure 2).

However, the roll out of the OPIF in the past decade was limited to the assignment of performance indicators at the level of agencies' MFOs. The organizational outcomes did not have corresponding performance indicators and targets. Moreover, while the MTPDP articulated the country's various development goals, it did not have a clear-cut presentation of the information for the higher levels of performance. These gaps made it difficult for policymakers and citizens alike to relate the MFOs to the goals stated in the MTPDP.

Quality of Performance Information

The OPIF highlighted the identification of the agencies' MFOs based on their mandates and their Performance Indicators with corresponding targets. The MFOs represent the goods and services that the agencies provide to external clients. The MFOs are then quantified by using Performance Information, which measures the agency's performance in delivering outputs in terms of quantity (e.g., volume of applications processed by a frontline service agency), quality (e.g., satisfaction of citizens who filed the applications), timeliness (e.g., how fast the applications were processed), and cost (e.g., the amount of inputs entailed to process applications).

Through these features, the OPIF sought to enable the agencies to report their performance in delivering outputs; and the President, Congress, and the people to hold the agencies accountable for producing their respective outputs. However, the agencies' MFO-based performance information and targets were not yet crafted well at that time. For instance, these did not yet fully reflect the outputs of the agencies as some of the performance indicators were still based on inputs (e.g. ,"no. of phone calls" in certain agencies).

A more problematic issue had been the manner by which the government and individual agencies measured actual MFO performance against their targets—that is, if monitoring and evaluation mechanisms were present in the first place. In the OPIF's progeny, DBM had attempted to focus its mid-year Agency Performance Review (APR) on the agencies' physical performance. The APR, however, had remained focused on the agencies' utilization of their budgets to decide whether their remaining funds for the year should be released: a fixation that had been motivated by chronic shortfalls in revenue collections and the supply of cash.

The OPIF Book Separate from the Budget

In 2006, DBM first released the OPIF Book of Outputs. As an additional supporting document to the Proposed Budget for 2007, which was also submitted by the Executive to Congress along with the other Budget books, ¹⁹ the OPIF Book presented not only the budgets of the agencies according to MFO but also their corresponding performance indicators and targets. The maiden edition for 2007 presented the performance information of 20 pilot agencies.

However, the OPIF Book and the performance information it contained were still considered as separate from the Budget itself: particularly the NEP, which served as the basis of the General Appropriations Bill. The NEP continued to have the "line item" structure of individual P/A/Ps serving as items of appropriation. Moreover, the process of building the OPIF Book entailed the assignment or attribution of P/A/Ps to each MFO in providing a cost to the latter—a process that tended to be complicated if a P/A/P contributed to two or more MFOs.²⁰

Worsening this situation was the fact that in many fiscal years the OPIF Book had been submitted late to be considered in the budget deliberations in Congress.²¹ Since the OPIF Book was not distributed together with the other budget documents,²² "it was not used in the budget review and approval of Congress," said Dr. Romulo Emmanuel Miral Jr. of the Congressional Policy and Budget Research Department at the House of representatives (Ilagan, 2013).

These gaps contributed to the deliberations that were mainly focused on costs, inputs, and line items rather than on outputs.

Limited Coverage of the MFOs and Indicators

Another limitation of the OPIF was the structure itself. For one, the MFOs pertained only to the Operations²³ of agencies, which generally pertained to their ongoing programs and activities that directly relate to the delivery of their mandates. Under the "line-item" structure of the Budget, Projects—whether locally funded (LFPs) or foreign-assisted (FAPs)—were not included in the MFOs. Even if a project contributed to meeting the objectives of an MFO (e.g., the construction of classrooms, which supports the delivery of education services), said project was not normally factored into the performance indicators and targets for that MFO.²⁴

Moreover, the assignment of performance indicators was limited to the agency-proper budgets, and not to additional sources of funds to the agency. These fund sources included SPFs,²⁵ which are funds managed by the central government and released to the agencies based on their needs or when they meet conditions. Other fund sources are the Off-Budget Accounts and Special Accounts in the General Fund, which sit outside the GAA (*see Budget Integrity*). In other words, the OPIF did not provide the full linkage between an agency's expenditures from all fund sources and its performance.

KEY REFORM INITIATIVES AND ACCOMPLISHMENTS

Budget Aligned with the Administration's Social Contract

"Each peso must not only be spent efficiently and in a timely way but also, and ultimately, must lead to direct, substantial, and measurable benefits for our people."

President Benigno S. Aquino III

President's Budget Message 2011

Driven by its commitment to inclusive development, the Aquino administration intensified the rollout of PEM reforms to ensure the use of scarce resources lead to measurable results. Beginning with the ZBB, the government restructured the process of allocating resources so that these were focused on programs that fulfil the Social Contract with the Filipino People and the 2011-2016 PDP (see Linking Planning and Budgeting). At the same time, the government scaled up the implementation of the OPIF in order to clearly define the intended results that the agencies must deliver in implementing their programs.

Government-Wide Performance Management

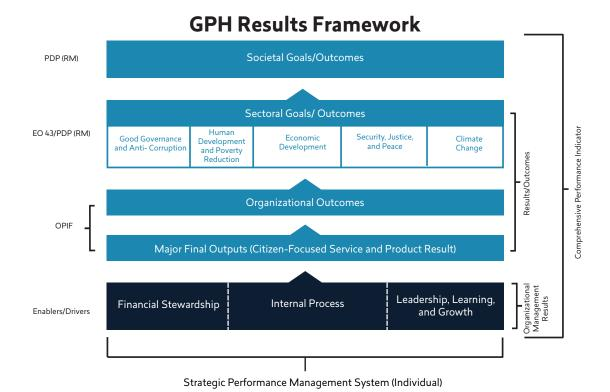
To the administration, the OPIF was not just a performance budgeting tool: it was also an anchor in consolidating the fragmented performance management systems in government.

In 2011, President Aquino directed²⁶ the establishment of the Results-Based Performance Management System (RBPMS) "to harmonize, unify, streamline, and simplify all existing monitoring and reporting requirements and processes" on performance management (OP, 2011). He also directed that the RBPMS use the OPIF and the PDP Results Matrix as underlying frameworks to be "used by all government"

agencies mandated to exercise broad oversight over the performance of all agencies in the government (OP, 2011)."

In developing the RBPMS, the government established a Results Framework (see Figure 3) to clearly connect the performance of individual employees,²⁷ the outputs and outcomes of the agencies as indicated through the OPIF, and the sectoral and societal goals that are spelled out in the PDP. For one, it is noteworthy that the structure of the Results Framework conforms to the OPIF LogFrame.

Figure 3. The Results Framework



Source: Presentation on The National Evaluation Policy Framework: Engendering an Evaluation Culture in the Philippines (2013). Presented by NEDA during the 3rd M&E Network Forum 06-08 November 2013, Asian Development Bank.

To provide a clear set of performance indicators for the sectoral and societal goals, NEDA also developed the Results Matrices (RM)²⁸ to accompany the PDP. The RM translates the desired societal goals and sectors indicated in the PDP into measurable targets (DBM 2012). By harmonizing the PDP-RM and the OPIF, the RBPMS addresses the disconnect of the OPIF to the PDP's sector outcomes. The RBPMS likewise ties up performance with compensation as it is used as the basis in granting performance-based allowances, incentives, or compensation of government employees (see Compensation Reform).

Improving Monitoring and Evaluation

While Monitoring and Evaluation (M&E) should be an integral part of the whole planning and budgeting process, an assessment done for eight departments revealed that management of data is poor and most employees have little knowledge of M&E. Given the transition from input budgeting to results-based budgeting, the establishment of an M&E unit within DBM may be considered a necessity. Its establishment would define the measurement, assessment, reporting—for both financial and physical aspects—and tracking of the progress of programs and projects.

Sharpening the focus on results also requires the government to establish credible means to measure how individual

agencies, and the government as a whole, actually deliver their performance commitments in terms of timeliness, spending, and achievement rates.

Early in the administration's term, DBM introduced ways to evaluate the agencies' performance, though these means had a different primary objective: to modify or scrap ineffective or leakage-prone programs, using the ZBB; and to address bottlenecks in the agencies' implementation of programs and projects, using the AMTs.

Another mechanism for this purpose was the Budget Performance Review, which was more focused on the OPIF,

but it had not been successfully undertaken. The Task Force on the RPBMS—and eventually, the Office of the Cabinet Secretary²⁹—also monitored the performance of the agencies against their OPIF-based targets as well as strategic commitments to the President,³⁰ particularly in the context of PBB (see Compensation Reform).

Evaluation Policy Framework to fill the gap in policies and standards on the gathering of evidence on the effectiveness of programs in delivering their intended results. Launched in 2015,³¹ the Policy Framework promotes guiding principles and standards on how the implementing agencies should conduct evaluations. For one, the Policy Framework set minimum criteria in conducting evaluations: the relevance, effectiveness, efficiency, and sustainability of programs and projects. It also required the agencies to formulate and maintain a rolling six-year evaluation agenda to coincide with the timeframe of the PDP; to establish capable and neutral evaluation units in their respective agencies; and to submit an evaluation plan together with the new program or project proposals that they propose for funding in the annual Budget.

The Policy Framework also emphasizes that the results of evaluations must be used to guide management response and improve the agencies' performance; as well as to inform the planning and budgeting processes and the design of similar projects. It also set standards for the reporting and dissemination of the results of evaluations. Ultimately, the Policy Framework seeks to support evidence-based decisions, ensure the improvement of programs, and enshrine the accountability of the agencies to the citizens.

The DBM, for its part, recognizing the urgent need for an evidence-based result in the performance of the agencies, conducted a capacity assessment of selected departments to determine the current M&E capacity of the implementing agencies. Alongside this assessment, the Performance Monitoring and Evaluation Bureau (PMEB) evolved, which is mandated to ensure that PIB objectives are met and an effective monitoring and evaluation system and structures are institutionalized in the bureaucracy.

M&E capabilities are anticipated to be strengthened to generate quality M&E reports to support decision-making processes to further improve the Department's performance. It will enable them to track and evaluate the achievement of its performance targets on their respective major final outputs

and outcomes as against the government's development priorities. The inclusion of monitoring and reporting on results will give evidence to make adjustments in the planned strategies/actions.

"Kung may kuwento ang bawat kuwenta, kailangan ng ebidensya sa resulta. Government has strong financial accounting and monitoring systems because each agency has a strong financial (budgeting and accounting) monitoring units. But there is no equivalent and equally strong non-financial monitoring in the agencies. Agencies cannot 'live' without regular financial reports, but can live and go on asking for annual budgets even if its non-financial reports are of poor quality or even absent."

Undersecretary Mario L. Relampagos

DBM BUDGET PERFORMANCE MONITORING & EVALUATION GROUP

Hand in hand with the National Evaluation Policy Framework is the Results-Based Monitoring, Evaluation, and Reporting (RBMER) policy, which was already approved in principle by the outgoing DBM Secretary. The policy is expected to contribute to the clarity and consistency in the definition of monitoring, evaluation, and reporting aspects. This is in conjunction with the Monitoring Handbook, which in turn, will guide implementing agencies on the performance of their monitoring functions on programs and projects.

Improved Performance Information

To ensure that the OPIF accurately reflected the results that the agency should deliver, the administration sought to improve the quality of performance information. In 2011, DBM initiated the review of MFOs and performance indicators and the restructuring of P/A/Ps.³² For one, the agencies reworked their OPIF-based budgets to ensure that their activities were linked to an MFO or aligned to the mandate of the agency. If not, these activities should be dropped,³³ and the freed-up resources could be used to augment funds for higher-priority activities within the same agency (DBM 2012). The agencies were also tasked to use the PDP-RM as a guide in refining their respective performance indicators.

Furthermore, with assistance from the European Union delegation to the Philippines, DBM issued the OPIF Reference Guide in April 2012 to help the agencies better implement the OPIF. The guide provides information from the basics, such as definition of OPIF concepts, to the more complicated, such as how to construct an OPIF LogFrame, how are P/A/Ps restructured, and budget performance review, among others.

This linking of P/A/Ps to MFOs and to the agencies' mandates not only helped improve the quality of performance information but also improved budget estimation and prioritization.

The OPIF became the bridge to the next phase of performance budgeting.

"If not for OPIF, it would be difficult for us in DBM to get the performance information from the agencies."

Director Mary Anne Z. Dela Vega

DBM BUDGET AND MANAGEMENT BUREAU FOR FOOD SECURITY, ECOLOGICAL PROTECTION, & CLIMATE CHANGE MANAGEMENT

Revamping the Face of the Budget through PIB

Hailed as one of the most important budgeting innovation in years³⁴, the Performance-Informed Budgeting (PIB) was introduced through the 2014 Budget to present both the financial allocations and the performance indicators and targets of each agency in the Budget itself.

Essentially, the PIB integrated the performance information, which used to be the OPIF Book, into the NEP. The change, however, was more than cosmetic. The reform largely made the performance indicators and targets subject to the scrutiny and approval of Congress as part of the GAA along with the financial appropriations. By giving Congress information on the outputs to be achieved by the agencies through their proposed budgets; therefore, enabling the legislative body to better scrutinize such proposals and hold the agencies accountable for their performance in the prior years. The general provisions of the GAA since 2014 have emphasized that the performance indicators and targets indicated in the Budget "[were] considered the commitments and accountability of [the] respective heads of agencies.³⁵"

This way the reform sought "to strengthen the institutional checks and balances around the Budget;" and, ultimately, to empower citizens "to hold government institutions accountable for their performance (Abad, 2014)."

In its initial rollout, the PIB structured the P/A/Ps for Operations of the agencies according to the MFOs; and indicated performance information and targets at the output level in the Budget itself to premise the financial allocations. Other performance information was subsequently included in the Budget: the respective mandates, visions, and missions of the agencies; the sectors (based on PDP) and the Social Contract key results areas to which they contribute. By this time, this move enhanced fiscal transparency as it put a clear story on where the funds would be spent and the expected results or outcomes from the government programs.

Taking the PIB a notch higher, the government adopted the Outcome-Based PIB, where the organizational outcomes of the agencies are assigned with performance indicators and targets.

The organizational outcomes "represent the results or outcomes that departments and agencies aim to achieve for their external clients" in the short- to medium-term. In implementing this phase of the PIB, the government enhanced the organizational outcomes of the agencies before assigning measures of their accomplishment of these outcomes. The Outcome-Based PIB continues to present the MFOs and their targets.

The inclusion of outcome indicators in the Budget strengthens the link between planning and budgeting, as the agency's organizational outcomes are aligned with the sectoral outcomes stipulated in the PDP-RM. The reform also enables synergy among the agencies in attaining the sectoral outcomes and societal goals that they share. For instance, to attain the sector outcome "Globally competitive and innovative industry and services sectors³⁷," several agencies must collaborate: DPWH and DOTC provide the needed infrastructure, such as roads and airports; DoE helps ensure ample supply of electricity; DTI helps foster a business-friendly environment, among others.

The Next Phase of the PIB: Program Classification

While an innovative paradigm shift, the PIB still faced key structural issues that prevented the government and the citizens from directly relating the "line item" P/A/Ps of an agency to the delivery of its MFOs, and the MFOs to the achievement of the OOs. In the first place, the structure of the Budget continued to hinder the accurate presentation of the costs of attaining these MFOs and OOs.

As the next phase of the PIB, the DBM pursued the Program Expenditure Classification (PREXC) to enable the measurement of performance—at the output and outcome levels—for each of the programs of the agencies.

The PREXC moves the Philippines closer to program budgeting: a system where resources are allocated to "results-based" programs, reduces "line item" controls, and assigns performance indicators at the level of programs. Central to a good program budgeting system is program classification, where programs are appropriately defined as those that "bring together expenditures with a shared objective, the core of which is a common outcome which those expenditures are intended to achieve (Robinson, 2013)."

At the core of the PREXC is the restructuring of the budgets of an agency to categorize all its "line item" activities and projects under a set of major Programs. This shift required the redefinition of the P/A/P, which used to refer to any of the programs, activities, and projects of an agency. Now, a Program is defined as "integrated grouping of activities and projects that contributes to a particular outcome of an agency. It constitutes all expenditures that are intended to achieve a common purpose or objective (DBM 2015a)." Moreover, unlike the MFO that generally only covers ongoing programs and activities, the Program captures all the "line items" of an agency's budget—both recurring activities and time-bound projects (LFPs and FAPs)—that contribute to the Program. These Programs are then grouped according to the OOs to which they contribute;³⁸ in contrast, the OPIF and the first phase of the PIB do not clearly present how the MFOs relate to the OOs.

Subsuming all projects and activities under a Program they contribute to had enabled two things. First, performance indicators and targets—for both outputs and outcomes—could now be assigned to each of the Programs. Unlike the structure under PIB in which outputs and outcomes were still measured at the organizational level, the cascading of performance information at the lower level of Programs enabled the latter to be measured for its effectiveness in meeting the agency's mandate. Second, this new structure ensured that the cost of Programs were fully accounted for and presented in the Budget.

Ultimately, the PREXC would enable policymakers and citizens to have a better idea of how much is needed for a Program to deliver more direct benefits to the citizens and

influence the attainment of higher-level socioeconomic goals. In all, the PREXC would foster greater accountability, transparency, and effectiveness in the use of public funds.

The DBM introduced the PREXC in December 2014 by piloting the reform in six departments: DSWD, DoT, DILG (OSEC), DENR, DFA, and the National Kidney and Transplant Institute. The agencies received a series of briefings and handholding workshops to help them restructure their budgets according to the PREXC. The DBM started issuing PREXC advocacy materials (flyer and briefer) in June. These steps have been taken towards the possible full shift of the NEP itself to a PREXC structure for the 2018 Budget.³⁹

"I think the PREXC is an improvement from the present system or structure that hopefully would lead to a simplified and efficient reporting and evaluation of our programs in support of the government."

Deputy Chief Public Attorney Silvestre A. Mosing PUBLIC ATTORNEY'S OFFICE



CHALLENGES AND MOVING FORWARD

Do we already have an honest-to-goodness performance budgeting system?

It has taken the country almost two decades to institute a results-based budgeting system. The journey may have been long and winding: it started with the OPIF in the late 90's, which took two administrations to implement; and it was fast-tracked under the Aquino administration with the rollout of the PIB and the introduction of the PREXC. However, the link can be tightened further. Performance budgeting must be optimized, along with other tools for the efficient allocation of resources (see Linking Planning and Budgeting), in prioritizing expenditures. Moreover, it must be leveraged further as a performance management tool by strengthening the monitoring, evaluation, and reporting of the results delivered by the agencies through their respective budgets.

This reform journey must be taken further to install a genuine performance budgeting system. For one, while the country's laws promote performance budgeting, the specific reforms installed—from the OPIF to the PREXC—are still not enshrined in a law.⁴⁰ Moreover, the use of performance information throughout the budget cycle require PFM practitioners in both oversight and implementing agencies to develop and strengthen the required competencies: from the design of programs with clearly defined and realistic performance targets to the reporting and evaluation of actual performance. The installation of a unified ICT-based system for the PFM (see Integrated PFM), which should also include non-financial performance information, should be continued. The following key challenges need to be addressed especially as the citizens themselves are demanding results that are greater in scope, number, and quality.

Cohesion in a Milieu of Fragmented Oversight

The current structure of the government—where the different oversight functions are scattered throughout various agencies⁴¹— has been an obstacle to managing the overall performance of the national government. President Aquino's instruction to develop the RPBMS—which builds on the earlier initiatives of oversight agencies to improve their collaboration on performance management—is a major step forward in dealing with the "many deficiencies and duplication... that have resulted in redundant data, reports in different formats, delay in submissions, inaccurate results, and inefficiencies in performance monitoring, evaluation, and reporting (Office of the President, 2011)."

Short of merging such functions into one or a smaller number of oversight agencies, the incoming administration should ensure the clear delineation of roles in order to avoid duplication or conflict, particularly in requesting the agencies for performance reports. It should thus sustain the rollout of the RBPMS as a center for collaboration among the multiple oversight agencies to enhance the unity of government performance management. Moreover, a key element of the RBPMS—the Government Executive Information System⁴²—has not been set up. This situation, however, presents an opportunity: rather than build a separate system, the next administration could integrate the system for performance information management into the planned BTMS.⁴³

Additionally, the next administration could consider setting up a performance delivery unit in the Office of the President⁴⁴ to focus on the delivery of the President's priorities. However, it should complement and not duplicate the role of the existing oversight agencies.

Are Those Indicators Real?

A key concern raised by policymakers and stakeholders alike is the credibility and accuracy of the performance indicators presented in the Budget. Recent developments, however, presented opportunities to address this challenge. One is the creation of the Philippine Statistics Agency (PSA) in 2013⁴⁵ through the merger of key statistical agencies in the government. The performance information that the agencies should use for the Budget and for their reports must be based on the statistics produced by the PSA, or they should follow the standards set by the PSA for official government data. Moreover, as

discussed earlier in this chapter, the National Evaluation Policy Framework may fill crucial gaps in policies and standards on the monitoring and evaluation of programs.

In addition, DBM should establish institutional mechanisms in evaluating the actual performance of the agencies and their programs compared against their service delivery commitments. The ZBB and the recently-introduced FTDUs (see Faster and Efficient Budget Execution) could be developed further to serve this purpose. Possibly, these mechanisms could eventually evolve into spending reviews that many governments all over the world conduct on a regular basis, involving a rotating set of programs to be reviewed within a frame (e.g., three years). Schick (2014) emphasized that "[t]o be useful, a spending review should ask basic questions concerning purposes, priorities, and effectiveness, and it should be organized to facilitate policy responses to the evidence adduced in conducting the review."⁴⁶

Closing the Budget Cycle Loop on Performance

The government has already unified the presentation of both financial and non-financial performance information in the Budget itself (i.e., the proposed NEP and the enacted GAA). However, the reporting of the actual performance of the agencies against their targets needs to be strengthened. For one, the lack of a comprehensive and whole-of-government report on non-financial performance continues to be a key gap in the country's rating in global fiscal transparency standards (see Fiscal Transparency). More importantly, it is reasonable to expect Congress to demand from the Executive a report on how the latter met the targets that the former approved in the GAA.⁴⁷

In addressing this gap and closing the loop between the accountability and formulation phases of the budget cycle, the government must consolidate the recently introduced reporting practices. In particular, the results of the spending review-type mechanisms, as mentioned above, may be used to enhance the narrative discussions of the DBCC Year-End Report as well as the Technical Notes on the Proposed Budget. The "PIB Report" produced in 2015 by the Budget Technical Bureau (BTB)⁴⁸ and the Report on Budget Integrity⁴⁹ produced by the newly formed Performance Monitoring and Evaluation Bureau (PMEB) may likewise be harmonized and be used as annexes to the Year-End Report.

Getting Buy-In to Restructure the Budget Itself

As discussed earlier, the PREXC dramatically restructures the Budget to intuitively align all the activities and projects of an agency under a set of major Programs. However, as PREXC is still being installed for implementation in the 2018 Budget, the next administration can make or break the reform.

The next administration's support to continue the PREXC is required, especially as the restructuring exercise will require significant adjustments in other areas of the PFM reform. The Unified Accounts Code Structure (UACS) will need to be reconfigured—at least 15 codes of the 54-digit UACS code will need to be revised—to accommodate the PREXC structure (See Table 1).

The ongoing development of the Budget and Treasury Management System (BTMS)—a system that will enable the reporting of physical and financial performance— and other ICT-based PFM systems should likewise take into account the new PREXC structure. Along with the overall continuation of key PFM reforms, such changes will require the sustained support of the national leadership.

Moreover, the next administration will need to secure the support of Congress for the PREXC, not only because it could dramatically restructure the Budget but more fundamentally, to move toward a genuine performance budgeting and away from appropriating "line items" in the Budget. This agesold system has constrained a core principle of operational efficiency: "managers should be given discretion to run their operations as they best see fit and should be held accountable for results, including outputs produced (Schick, 1998)." Robinson (2011) also emphasized that performance budgeting eschews "detailed control over the line-item composition of expenditure" as its focus should be on "the results delivered by the agencies."

It must also be noted that the PREXC will help resolve many issues in the credibility of the Budget and the reporting of expenditures (see Budget Integrity).

The government must certainly find a middle ground between the ideal "program structure" and the current "line item" structure. Legislators favor the former, as it has enabled them to make amendments to include projects that benefit their constituents—or, at the least, allows them to see the details of an agency's budget for their respective constituencies. Moreover, Robinson clarified that "line items" need not be eradicated completely, as certain types of "line-item control"—whether by Congressional approval or through the approval and release of funds by the Executive to line agencies—may be necessary on a case-to-case basis, depending on "the quality of governance and the degree of civil service discipline" in a country (2011).

Table 1.	Changes in the UACS Codes under the PREXC Structure				
From	No. of Digits	То	No. of Digits		
Sectors/Horizontal Outcomes	5	Sectors/Horizontal Outcomes	5		
Program/Project Purpose	1	PREXC Code (GAS, STO, Operation)	1		
MFO/Project Category	2	Program	2		
		Sub-Program	2		
		LFP and FAPs	1		
Activity Level 1/Sub-Category	2	Lowest Level Activities/Project Titles	2		
Activity Level 2/Project Title	5	Project Titles	3		
	15		16		

Source: Briefer on the Program Expenditure Classification 2016, DBM.

HOW EACH PESO LEADS TO MEASURABLE BENEFITS FOR CITIZENS

Performance-Informed Budgeting (PIB) improved output-based budgeting by presenting both financial and physical targets in the GAA. Through PIB, the GAA shows which funds will be spent and the expected results from each allocation. The DBM also shifted to outcome-based PIB to further link organizational outcomes with sector outcomes. In and across sectors, agencies work together towards a common societal goal.

Building on these reforms, Program Expenditure Classification (PREXC) will further link budgeting and results, down to the level of programs. Conceptualized in 2015, PREXC improved on PIB by restructuring an agency's budget to group all recurring activities and projects under the different programs pursued by an agency to meet its objectives. The programs are then designed in terms of both outputs (i.e., services delivered to citizens) and outcomes (i.e., the results or benefits of such services). Thus, PREXC helps strengthen the monitoring and evaluation of programs. The full rollout of PREXC is expected in 2017 for the 2018 Budget. *This infographic shows how PREXC works*.



Key Result Areas

Ultimately, the implementation of activities and projects should contribute to the fulfillment of broader development goals (e.g., rapid, inclusive and sustained growth)



Sector Outcomes

OOs contribute to the goals of the sector to which they belong (e.g., improve access to markets and production areas). Sector Outcomes are results achieved by a group of agencies together toward the accomplishment of sector objectives.



Organizational Outcomes (OOs)

Programs are grouped together under the OOs to which they contribute (e.g. to ensure a safe and reliable national road system). OOs are results produced by an agency which contribute to the achievement of the relevant mandate of that agency.



Program or Sub-Program Outcomes and Outputs

Integrated groups of activities and projects that achieve a common purpose (e.g. national road network program). These are measured in terms of outputs (e.g., length of roads constructed) and outcomes (e.g., quality of roads, travel time).

Activities and Projects (APs)

"Line Items" in the Budget on which funds are appropriated for recurring activities (e.g., maintenance of roads) or projects (e.g. construction of a road)





Source: PREXC flier produced by the Planning and Management Service, DBM in 2016

NOTES

- ¹ Schick (2014) identified other variants of performance budgeting. The "extenders" include program evaluations, spending reviews, zero-base budgeting, and other reforms that seek to expand the fiscal space and improve service delivery and efficiency, among other goals. The "offshoots" include those which consider performance budgeting as a policy monitoring instrument, as a tool to hold managers accountable for spending decisions, and as a means to empower citizens to engage budgetary decision-making.
- ² The idea that spending must lead to results had been reflected in the country's laws, as early as the Revised Budget Act of 1954 (R.A. No. 992). Section 2 of the law declares "that the whole budgetary concept of the Government be based on functions, activities, and projects, in terms of expected results (emphasis ours)." Section 3 (f) defined the latter as "a delineation of the services, and products, or benefits that will accrue to the public, with the estimated unit cost of each type of service, and product, or benefit."
- ³ It must be noted, however, that the proposed Budget bill—the NEP—had been accompanied by a narrative explanation of the policies and priorities, including some performance goals, which are supported by the Budget: the BESF. Since 2002, however, the BESF in narrative form had not been published. The "BESF Tables", which was composed of macroeconomic, fiscal, and expenditure estimates but with no narrative explanation of these figures, continued to be submitted to Congress.
- ⁴ Since the Commonwealth era, the annual appropriations law had taken on a "line item" structure. Before the "PAP" was used as the item of appropriation, line items pertained to inputs: from each personnel position, to the purchase of very specific items such as tractors and breeding hogs.
- ⁵ ADB Technical Assistance 7190 PHI: Harmonization and development Effectiveness (NBC 532 Review, September 2012 to March 2013), European Commission Helath Sector reform under the health Sector Policy Support Programme, Philippines-Australia Partnership for Economic Government Reforms
- ⁶ Organizational outcomes, as defined in the OPIF Reference Guide, refer to short-to-medium term benefits to clients and communities as a result of the Major Final Output delivery or the goods and or services provided to external clients to achieve a common outcome.
- ⁷ Sector outcomes refer to longer term benefits for the sector from the initiatives of the department/agency
- ⁸ Societal goal refers societal benefits from sector initiatives
- ⁹ An earlier form of the OPIF was introduced during the formulation of the 1998 Budget. The Budget Call for that year required agencies to submit Budget Preparation Form No. 206 – Agency Programs/Activity and Major Outputs (DBM, 2006).
- ¹⁰ Through the Budget Call for FY 2000 (DBM, 2011). Succeeding Budget Calls (2001 and 2002) introduced the concept of the Sector Effectiveness and Efficiency Review: a periodic assessment of programs, activities, and projects being implemented by the government (InciteGov, 2009).
- ¹¹ In particular, through the introduction of Budget Preparation Form A MFO Budget Matrix and Form B Agency Performance Measures. The former established the linkage between PAPs and MFOs, while the latter presented performance indicators and targets by MFO as well as the corresponding cost estimates (DBM, 2006).
- ¹² Formally entitled "FY 2007 Performance Budget of 20 Departments" (DBM, 2006).
- ¹³ DAR, DA, DBM, DepEd, DoE, DENR, DoF, DFA, DoH, DILG, DoJ, DoLE, DND, DPWH, DoST, DSWD, DoT, DTI, DoTC, and NEDA.
- ¹⁴ A predetermined level (numerical target) of quantity, quality, timeliness, and cost of an output
- ¹⁵ Quantity is defined as the "number of units or volume of output delivered during a given period of time." (DBM, 2012)
- ¹⁶ Quality is defined as "how well the output is delivered and how they are perceived by clients." (DBM, 2012)

- ^{1y} Timelines is the "measure of the availability of the output as and when required by the client." (DBM, 2012)
- 18 Cost is the "amount of input or funds used to produce an output." (DBM, 2012)
- ¹⁹ Traditionally, the BESF (as required by the Constitution), NEP (in the form of the budget bill), PBM (the President's policy statement, and the Staffing Summary).
- ²⁰ In some instances, a PAP is costed under one MFO even if it also contributes performance targets to another. In other instances, the PAP—or an operating unit—is arbitrarily broken down to "attribute" costs to multiple MFOs.
- ²¹ It is notable that the late publication of the OPIF Book was cited by the biennial Open Budget Survey (OBS) as among the factors that limited fiscal transparency in the Philippines (see Fiscal Transparency)
- ²² The OPIF Book was not published together with the other budget
- ²³ Technically speaking, the GAA uses the term "Programs" to refer to the General Administrative Services (GAS, or the expenditures pertaining to the overall administration and internal management of an agency), Support to Operations (STO, or expenditures for particular support services—like legal services, technology, and information—which support all the functions of an agency), and Operations of the agency. Operations refer to activities directed toward fulfilling an agency's mandate, such as regulatory services or the provision of goods or services (e.g., health care, education). The term "Programs" is generally used in contrast to "Projects," which are temporary in nature.
- ²⁴ In some instances, however, an agency would still consider the contribution of a project—or an expenditure under GAS or STO—in an MFO's performance indicator, even if the cost of that project is not included in the allocation for the MFO. Related to this, there are cases when the appropriation for a project is not included under "Projects" but under one of the MFOs under "Operations," which is not according to the latter's nature as ongoing expenditures.
- ²⁵ SPFs are budgetary allocations in the GAA allocated for specific purposes. These are usually lump sum in nature, as the recipient agencies and their specific programs, activities, and projects have not yet been identified during budget preparation and legislation.
- ²⁶ Through A.O. no. 25, "Creating an Inter-Agency Task Force on the Harmonization of National Government Performance Monitoring, Information, and Reporting Systems," issued on December 21, 2011. The Task Force is chaired by the DBM and co-chaired by the Office of the Secretary (OES); is composed of the NEDA, PMS, and DoF as members; and also involved other government oversight agencies, such as the Civil Service Commission (CSC) and the Career Executive Service Board (CESB), as well as the private sector through the National Competitiveness Council (NCC).
- ²⁷ Through the Results Framework, the CSC's Strategic Performance Management System and the CESB's Career Executive Service Performance Evaluation System were aliqued with the RBPMS.
- ²⁸ The RMs contain statements of results to be achieved, corresponding links to specific items of the government's five major Guide Posts (based on the President's 16-point Agenda), indicators, baseline information, end-of-Plan targets and responsible agencies. The Matrices provide an indicator framework to the statements of results under the Strategic Framework of the Plan, which would allow for subsequent assessment and performance measures. (See http://www.neda.gov.ph/wp-content/uploads/2015/05/Revalidated-RM_Final.pdf)
- ²⁹ The Office was reconstituted by virtue of E.O. No. 99 (October 31, 2012) and it was tasked to facilitate the identification of priority programs and targets, the monitoring of their progress and reporting to the President. The E.O. specifically stated that "[t]he functions of the Inter-Agency Task Force created under [A.O. No. 25] are hereby transferred to the Office of the Cabinet Secretary." Even so, the Task Force continued to operate, particularly to administer the PBB.

- ³⁰ Through the Secretary's Performance Contracts
- ³¹ Through NEDA-DBM Joint Memorandum Circular No. 2015-01, issued on July 15, 2015.
- ³² Through NBC no. 532, "Guidelines on the Review of Major Final Outputs (MFOs) and Performance Indicators (PIs) and Restructuring of Programs, Activities, and Projects (PAPs)," issued on November 28, 2011.
- 33 As stipulated under Section 5.4 of NBC 532
- ³⁴ Senator Ralph Recto described the PIB as "the single most important budgeting innovation." (Reyes, 2013)
- ³⁵ Section 2, "Performance Informed Budgeting," of the General Provisions of the 2014, 2015, and 2016 GAA.
- ³⁶ NBC No. 552, "Guidelines on the Shift to the Outcome-Based Performance-Informed Budgeting for FY 2015," issued on February 19, 2014.
- ³⁷ Under this sector outcome (Globally competitive and innovative industry and services sectors), several agencies are involved such as the Department of Trade and Industry, Department of Tourism, Department of Labor and Employment, Technical Education and Skills Development Authority, Commission on Higher Education, and Department of Energy, among others.
- ³⁸ Under the PREXC structure, agencies will still have budgetary items for "GAS" and "STO": those which represent the overhead expenditures of an agency as well as the Activities and Projects which support the attainment of multiple OOs and the overall efficiency and effectiveness of an agency's operations. Note 23 describes the nature of GAS and STO
- ³⁹ Though originally intended for implemented in the 2017 Budget, the DBM postponed the implementation of PREXC to the following fiscal year in order to give more time to address issues. See the succeeding section for an in-depth discussion of the challenges.
- ⁴⁰ The annual GAA itself, as well as the orders issued by the President, have provided the legal basis for the OPIF and the PIB. The enactment of the proposed Public Financial Accountability Act was designed to provide such a permanent policy backing for performance budgeting.
- ⁴¹ In particular, resource generation (DoF), public expenditure management (DBM), socioeconomic planning (NEDA), the performance of individual government employees (CSC), and the monitoring of the President's priority agenda (OP, particularly PMS and, in recent times, the OCS).
- ⁴² Envisioned to be "an accurate, accessible, and up-to-date government-wide, sectoral, and organizational performance information system" per Administrative Order No. 25, s. 2011
- ⁴³ For one, the DBM has been planning to develop a registry of performance information and targets defined through the PIB and PREXC. This could be developed as a module in the Unified Reporting System
- ⁴⁴ The idea behind the reconstitution of the OCS was inspired by the experience of various countries which set up a "delivery unit" at the level of the prime minister's or president's office. The UK pioneered the establishment of a Prime Minister's Delivery Unit, led by Sir Michael Barber under the Blair administration, in 2001; and other countries, such as Malaysia and Indonesia in the region, have adopted this model and set-up their respective delivery units.
- ⁴⁵ The implementing rules and regulations of R.A. No. 10625
- ⁴⁶ A section of Schick's (2014) paper on performance budgeting explored the increased practice of spending reviews, especially in the context of the global financial crisis. Such "crisis-driven spending reviews" attempt to incorporate performance criteria into decisions to cut spending. He adds that genuine spending reviews are "politically driven," in as much as "[e]very country that has successfully conducted reviews and then made significant policy changes has done so because the process has been led and supported at top political levels." Otherwise, such reviews may just, in the end, generate "interesting findings but few hard choices"

- and "risk being ignored when time and politically pressured expenditure decisions are made."
- ⁴⁷ The report was initiated by the DBM to show how the PIB reports can be analyzed and reported to the Joint Congressional Oversight Committee on Public Expenditure (JCOCPE).
- ⁴⁸ As mentioned in the previous note.
- ⁴⁹ Like the PIB Report, this is still produced internally at the moment.

INSIGHT FROM A DBM JUNIOR LEADER

Public Expenditure Management Reform: Performance-Informed Budgeting

As defined by DBM, the PIB is a set of integrated processes that aims to improve the efficiency and effectiveness of public expenditure by linking funding to results by the systematic use of performance information in resource allocation and management. The National Budget Memorandum No. 117 dated March 1, 2013 PIB, which was first adopted in the GAA in 2014, aimed to strengthen the linkages among planning, budgeting and outcomes; simplify budget presentation; and enhance transparency and accountability in the allocation of limited resources. As the Senior Officials of the DBM would always say, "Dapat May Kuwento ang Kuwenta (Each peso should have a story)."

This reform was initially prescribed by foreign consultants and by the DBM as part of the on-going Public Expenditure Management Reforms (PEM), though there is no doubt that this is a very important reform.

The agencies expressed their desire to change some of the indicators of the PIB, which they could take ownership, since they believe that if they 'owned' the indicators, they will be committed to the people and be held accountable. The good thing about the PIB is that it would help the lawmakers, especially during budget deliberations, to have a better grasp of how the agencies spend their budgets. Otherwise, the agencies might regard these indicators as just a means to comply, a situation that is highly possible because the PIB is the basis of the Performance-Based Bonus.

The DBM has the capability to allow the agencies to make changes in their PIB so as to suit it to their local situations, and institutionalize it now that the reform is in its third year of implementation. Further, the DBM should allow the agencies to change their indicators in the PIB as long as it is in line with the mandate and P/A/Ps. The agencies would be more likely to use quantity indicators. The DBM nonetheless encourages the use of quantity and timeliness indicators in addition to

By Junaid M. Karim¹

the quality indicators since this will show what the agencies are really doing and how committed are they in implementing their programs and projects.

'Reforming the reform, so to speak, is a major challenge that should be addressed and looked into. The lack of baseline information is one particular challenge, which is important in gauging the agencies' targets and accomplishments in a specific period of time. Moreover, the quality of performance reflected in PIB may not be guaranteed. A mechanism to check and validate performance must be in place.

The PIB of the agencies should be revisited and re-assessed to ensure that the information being provided have concrete basis. This reform should be continued and adopted by the next administration because this is a concrete reform that will not just allow the agencies to show their worth, but as a whole, this will help the bureaucracy show the public that the government is serious in implementing programs.

¹ As of this publication, Karim is a Senior Budget and Management Specialist of the Budget and Management Bureau for Food Security, Ecological Protection, and Climate Change Management Sector.

INSIGHT FROM A DBM JUNIOR LEADER

A New DBM Bureau for Performance Monitoring and Evaluation

66 Kailangan natin malaman na ang pera ni Juan ay napupunta kung saan talaga ito nakalaan (We must know if Juan's taxes go to where these are supposed to go)."

Good governance is key to inclusive economic development. Most people think innovations are disruptive and out of this world. What people do not know is that innovations can create better solutions. Building something new requires a lot of time and effort. Obstacles and difficulties are expected to emerge along the way, but with persistence and teamwork these hindrances can be overcome.

Transparency and accountability are qualities that should be present in government. Here is where monitoring and evaluation (M&E) shows its importance. Knowing where the money went and how it was used is only half of it. The DBM as it dispenses its oversight function should also evaluate the performance of implementing agencies in order for us to address issues or concerns that arise in the implementation of the agencyies' programs and projects. We need to know which programs and projects we fund deliver the results we want. We need to identify what works and what does not. This information can help us make better decisions because they are evidence-based.

The need for information and the increasing demand for fiscal transparency and accountability paved the way for the creation of the Performance Monitoring and Evaluation Bureau (PMEB). Most people can be close-minded when it comes to trying something new. People can become complacent with the norm and may think that innovation is a negative thing. However, from what I have read and experienced, new ideas can create better opportunities and solutions.

By taking part in setting up the PMEB, I saw the importance of M&E.

By Brian Carlo P. Bernal¹

Our first challenge in setting up the bureau was turning the vision into action. Spearheaded by Usec. Mario Relampagos, the first months of the PMEB's implementation were packed with learning opportunities. As a member of the newly established PMEB, I was driven by passion to help set it up and achieve its goals. This new challenge required a lot of grit and inspiration, of which USEC Mario shared a lot, influencing me and other members of the bureau.

As a newly established bureau, one of the most pressing matters we had to address was integrating ourselves into the DBM. We had to answer these questions: What is our image or identity as a bureau? What output could we contribute to the DBM? Is it something new or just a duplication of the work of another department or bureau? We tackled these questions during the countless meetings that we had in and outside of the DBM. Under the leadership of Asec. Maxine Tanya Hamada, we saw a glimpse of who we wanted to be and what we wanted to do.

The most recent issue that the PMEB faced was the direction in which the bureau would go in relation to its M&E activities, the extent of analysis, and the sources of data, just to name a few. With the appointment of Dir. Tessie Gregorio as the new PMEB head, these concerns had been addressed gradually.

The bureau is still a work in progress but its end goal remains: "Gusto naming malagyan ng kwento ang kwenta para masigurado na walang nasasayang na pera (We want to establish a clear story for each peso to ensure that no money is wasted)."

¹ As of this publication, Bernal is a Budget and Management Specialist II of the Performance Monitoring and Evaluation Bureau.

INTEGRATED PFM SYSTEM

Leveraging Technology & People for Efficient & Effective Service Delivery

IN A NUTSHELL

- A functioning PFM system—supported by integrated ICT tools, streamlined processes, and capacitated professionals—is vital to the effective use of public funds.
- In the past, the 2010 PEFA assessment highlighted several gaps, especially in budget execution and accountability, resulting from a fragmented PFM system:
- ICT systems on various PFM processes were not interconnected.
- Cash management systems and account classification frameworks were fragmented.
- Limited capacity of the agencies and PFM professionals
- From 2010 to 2016, the PFM oversight agencies—DBM, DOF, and COA—has collaborated to install the building blocks of an integrated PFM system:
- Developed the conceptual design of an Integrated Financial Management Information System (IFMIS) and developed ICT systems that would form part of it
- Installed the Treasury Single Account (TSA) to unify cash management
- Adopted the Unified Accounts Code Structure (UACS) for all financial transactions
- Capacitated public finance professionals through the PFM Certificate Program
- Began the establishment of the Office of the Comptroller General (OCG)
- Moving forward, the government should consider the lessons learned from the last six years as it sustains its commitment to build an IFMIS:
- Address technology and non-technology issues that hampered the implementation of ICT tools, e.g., internet connectivity, usability of ICT systems, readiness of users.
- Stabilize the PFM policies and processes, e.g., UACS, while ensuring that ICT tools to be built are flexible enough to accommodate changes in policies and processes.
- Pass a PFM law to formalize the OCG and continue efforts to strengthen its capacity to sustain the PFM Certificate Program, among others.



Public Financial Management (PFM) is defined as a "set of laws, rules, systems, processes used by sovereign nations to mobilize revenue, allocate public funds, undertake spending, account for funds, and audit results (Lawson 2015)." As Andrews et al., (2014) emphasized, PFM "consists of overlapping processes in a complex system," which involves a wide range of government agencies "with peculiar characteristics, priorities, and interests." Ultimately, the process of how governments manage resources should lead to results in the use of such scarce resources. Thus, a functioning PFM system should ultimately promote the sustained fiscal health of the government, ensure that financial resources lead to the actual delivery of services to citizens, and support public accountability.

To achieve such goals, governments worldwide have implemented various reform packages, particularly the development of financial management information systems (FMIS): "a set of automated solutions that enable governments to plan, execute, and monitor the budget by assisting in the prioritization, execution, and reporting of expenditures, as well as custodianship and reporting of revenues (WB, 2011)." However, FMIS solutions require not only robust ICT tools. As the World Bank emphasized in a study (Dener, Watkins, and Dorotinsky, 2011), FMIS projects have prerequisites that must be completed even before the rollout of the ICT solution (see box), especially the harmonization and streamlining of PFM processes, and the strengthening of the capacity of institutions and individual PFM professionals.

Prerequisites of FMIS Solutions

- Functional aspects, including unified budget classifications, charts of accounts, commitment controls, and cash management
- Technical aspects, such as secure countrywide communication networks
- Human resources, particularly the presence of a core team of ICT specialists

Source: Financial Management Information Systems (WB, 2011)







SITUATION BEFORE 2010

A Fragmented PFM System Managed by Inadequately Prepared Institutions

The PEFA assessment undertaken in 2007 by the World Bank (WB, 2010) highlighted several gaps and weaknesses in the Philippines' PFM system, most notably in the execution and accountability phases of the budget cycle: in particular, the complex budget execution system (see Fast and Efficient Budget Execution), and the difficulty in assessing how the government spent according to the approved Budget (see Budget Integrity & Accountability). Cutting across these gaps were the lack of a government-wide ICT system and redundant financial reporting requirements. This "spaghetti-bowling" of systems and processes was aggravated by a bureaucracy that lacked the technical capacity to fulfill these requirements.

Islands of ICT Systems

The PEFA assessment highlighted the lack of a unified management information system capable of capturing resource flows from the national government to service delivery units, and of consolidating reports from such service delivery units. In addition, the PEFA report underscored the disconnected management information systems of the government—from personnel and payroll management, to budgeting and accounting. These systems included the COA's e-NGAS, which supported its National Government Accounting System (NGAS),¹ the DBM's E-Budget,² the Budget Preparation Management System (BPMS),³ and the Government Manpower Information System (GMIS);⁴ as well as the various ICT systems of the implementing agencies, if these were not dependent on manual processes.

Messy Traffic of Transactions

The lack of a unified ICT system for PFM, while significant enough a problem, is only the tip of the iceberg. First, the 2007 PEFA flagged the issue of a fragmented cash management system, which had made it difficult for the government to consolidate and deploy cash resources in a timely and accurate manner. Although coordination mechanisms have been in place,⁵ the current set-up—in which the DBM manages the release of cash allocations to the agencies and the DOF-BTr manages the supply of cash—has made the supply of cash resources to the agencies unpredictable, among other issues. Likewise, the government has had a Modified Disbursement Scheme (MDS) in place since 1990, through which the BTr has been providing the cash requirements to the agencies through government

Delivering Measurable Results • Integrated PFM System

servicing banks (GSBs). However, this system, which could have enabled the BTr to maximize available cash resources, has been limited by the fact that certain agencies have been authorized to retain earnings and other resources in bank accounts that are separate from the General Fund. Because of this, the BTr has had to borrow in order to fill cash supply gaps, when cash resources remain floating in these "offbudget" accounts (see Budget Integrity and Accountability).

Moreover, the oversight agencies used disparate account classification frameworks for budgeting, accounting and audit, and cash management. For one, the coding system used by the DBM to identify each line item program, activity, or project (P/A/P) in the Budget was entirely different from the account code system employed by COA's NGAS. It was nearly impossible to compare the Budget against the Annual Financial Report because of this and other systemic issues: notably, the complex fund release system, and the proliferation of lump-sum funds. The disparate account classification frameworks had also given rise to a multitude of financial reporting requirements by the COA, the DBM, and the DOF (see Figure 1). Without an automated and integrated government information system, the agencies' preparation of multiple financial reports and statements had been difficult, particularly for the agencies with regional offices and staff bureaus who had to consolidate reports manually. Because of these weaknesses, as the COA had observed, the system of budget execution is "vulnerable to double-payment of accounts payable, non-transparent realignment of funds, and diversion of funds to unintended uses." (www.pfm.gov.ph).

Oversight Agencies Operating Agencies

Under Capacitated Institutions

As Andrews et al. (2014) highlighted, complexity is an expected characteristic of PFM: the phases of the PFM processes tend to overlap; and the system involves various institutions with distinct yet overlapping interests. This attribute seems to be the case of the Philippines' PFM system, which is characterized by the fragmented systems and messy flows as described above and in the other articles herein. Worsening the situation, however, is the limited capacity of the agencies and individual public servants to navigate the already complex PFM system. The "normal" delays in the agencies' submission of required financial accountability reports, as well as the frequent audit observations pertaining to inaccurately recorded transactions, only indicate the weak capacity of the agencies to comply with reporting and accounting standards.

The root cause of the fragmented PFM system in the Philippines, in the end, could be the fragmentation of oversight functions among several agencies: most notably the NEDA, the DBM, the DOF, and the constitutionally independent COA.6 The PEFA assessment (WB, 2010) noted that this set-up tended to complicate the coordination required for the implementation of reforms. "An area that seems to suffer from this fragmented leadership is the integration of various information systems. The development of separate information systems for planning, budget preparation, budget execution, cash management, budget monitoring and reporting, foreign-assisted project management, and financial reporting could work effectively against meaningful coordination and meaningful reporting of actual outcomes (physical and financial) against [the Budget]." While this institutional set-up has provided a degree of checks and balances among the agencies, coordination problems have prevented the smooth flow of financial processes—and the unified implementation of PFM reforms.

KEY REFORM INITIATIVES AND ACCOMPLISHMENTS

Installing the Building Blocks of an Integrated Financial Management System

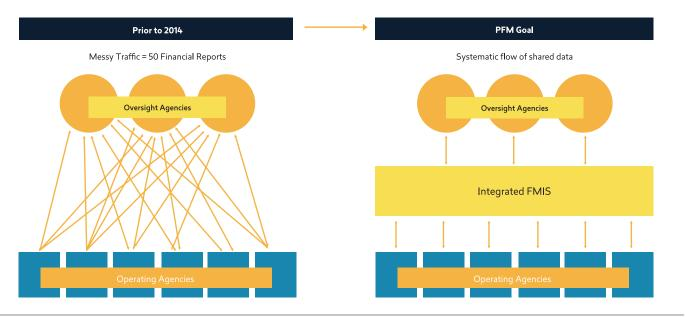
"Government financial systems will be harmonized for efficient financial reporting, thus lessening the incidence of corruption and making each government agency accountable for their financials."

President Benigno S. Aquino IIIPresident's Budget Message 2011

Recognizing the need to establish an integrated PFM system, career officials of the COA, the DBM, and the DOF-BTr began the work of developing a comprehensive PFM Reform Roadmap in 2009. Taking off from the findings of the PEFA assessment, they gathered several times to level off and unify their efforts toward the development of such reform. In January 2010, they signed a Memorandum of Agreement to foster the development of the Government Integrated Financial Management Information System (GIFMIS). In relation to this agreement, the PFM Reform Roadmap was endorsed in 2011 by the heads of the PFM oversight agencies and approved by President Benigno S. Aquino III through Executive Order (E.O.) No. 55 on September 6, 2011.

The GIFMIS would be an integrated ICT solution that could collect and organize financial information in a central database. The system would support the whole PFM process—from planning and budget preparation to financial reporting—and would be connected to the oversight agencies and the implementing agencies. Though not the sole reform promoted by the PFM Reform Roadmap, the GIFMIS was given an important place in it as the system would unify and automate the government's disjointed and largely manual PFM processes. As envisioned, the system would address the messy traffic of documents and reports, reduce manual processes that had been prone to human error, and enable greater financial management and control (see Figure 2). Additionally, the system was envisaged to empower the oversight agencies to monitor transactions and report on the status of government finances in real time, and enhance the citizens' access to information and facilitate their participation in fiscal governance.

Figure 2. The Ideal Integrated Financial Management Information System



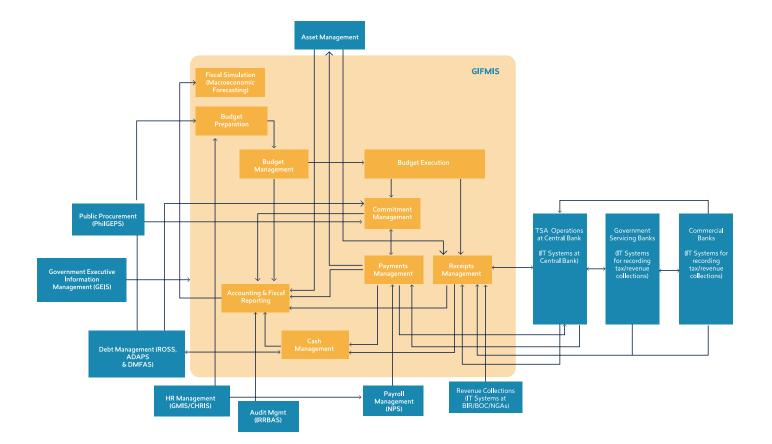
Delivering Measurable Results • Integrated PFM System

While the E.O. No. 55 put much emphasis on the development of the GIFMIS, the government was nonetheless conscious that installing ICT systems should not be the end-all and be-all of reform. Thus, the PFM Reform Roadmap promoted other major initiatives to integrate the PFM systems and processes of the government. For one, it emphasized that the GIFMIS required the harmonization of data structures, processes, reporting standards, as well as the government's cash management mechanisms. Moreover, the Roadmap elevated capacity building as an important work stream. Finally, the implementation of the Roadmap itself—through the PFM Committee and a network of inter-agency working groups⁷—reflected the government's emphasis on synergy in the implementation of reforms.

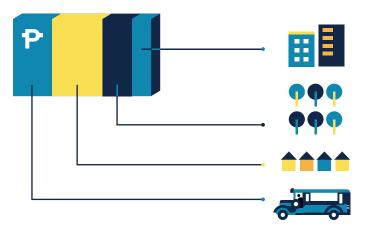
Sticking to the Vision yet Adapting to Realities

To begin the work of building the GIFMIS, the PFM Committee, with the support of the Australian Department Foreign Affairs and Trade (DFAT) and other development partners, commissioned the development of a GIFMIS Conceptual Design to serve as blueprint for the rollout of the government-wide ICT system. Approved by the PFM Committee in April 2013, the Conceptual Design covered the specifications of the functional requirement, the institutional change requirements, change management, capacity building, and communication interventions needed to implement the GIFMIS (see Figure 3). The Conceptual Design prescribed a two-track approach to develop and implement the GIFMIS. Track 1 focused on the development of ICT systems for the management of human resources and personnel payments. Track 2 focused on the pre-requisites or core systems of the GIFMIS, such as the Treasury Single Account (TSA) and the Unified Account Code Structure (UACS). Aware that other countries took about a decade to roll out their GIFMIS on a full scale, the PFM Committee focused on integrating the systems of the COA, DBM, DOF, and BTr in the first phase of development, followed by the rollout of the system to the implementing agencies.

Figure 3. GIFMIS Conceptual Design



However, several setbacks prevented the government from proceeding with the rollout of GIFMIS as originally planned. Some obstacles were the necessarily long process in unifying account codes and fulfilling other prerequisites; the failure of contractors and other technical partners to fully meet their obligations; among other technological and non-technological issues. In the face of these obstacles, the government soldiered on and continued the rollout of the building blocks of the GIFMIS, particularly the Budget and Treasury Management System (BTMS): a core system that links budgeting execution and treasury cash management.



An ICT Solution for Government Manpower

Track 1 of the GIFMIS Conceptual Design entailed the development of an ICT solution to provide the government with real-time financial information on human resource and payroll: an expense class that constitutes about a third of the national government's Budget. As envisioned, the Comprehensive Human Resource Information System⁸ (CHRIS) would be an integrated system that encompasses the full cycle of human resource management: from recruitment to retirement. It would enable the oversight agencies to track human resource matters on a real-time basis; and the implementing agencies to process human resource and payroll information and pay their employees' salaries directly to their bank accounts.

With the support of the Australian DFAT and technical assistance from the US Treasury Department, the government developed the technical specification of CHRIS and bid it out to private systems developers. The contract was awarded in 2014 and the development process commenced. However, up until 2015, the winning developer failed to address recurring and unresolved technical deficiencies and other grounds, which put them in default. As such, the government decided to terminate the contract on January 26, 2016. In the face of this setback, the CHRIS Project Team devised a contingency plan: the enhancement of the existing GMIS, to include a Human Resource module.

The primary and immediate goal of the expansion and enhancement of the GMIS is to improve and enhance the current position budgeting system to provide enhanced data and processes management and control within the overall government manpower information functions. The long term goal would be the expansion and integration of human resource and payroll management. The policies and principles and specific goals identified for this project will include:

- 1. Implement a robust government position budget management and control system that would provide complete and accurate database of all positions, incumbents and authorized compensation in the whole of government;
- 2. Share comprehensive database, for both the DBM and the CSC, of government manpower that shall be updated on a regular basis by all departments and agencies to reflect all changes in positions and incumbents;
- 3. Improve functionality that would interface with the human resource and payroll management modules;
- 4. Enable the elimination of payments to non-validated employees; and
- 5. Engage the CSC to the system, as the central human resource agency for the whole government.

Delivering Measurable Results • Integrated PFM System • Delivering Measurable Results

Linking Budget Execution and Treasury Management

Following setbacks in the full-scale implementation of the GIFMIS, the PFM Committee decided in 2015 to focus on developing a core ICT system for the execution and accountability phases of the national budget cycle. This core system, the BTMS, would integrate budgeting, treasury, and financial management and reporting processes of the DBM and the DOF-BTr. In doing so, the BTMS would enable the collection and organization of financial information in a central database. The system would replace the DBM's existing eBudget system and absorb its functionalities, and be linked to the BTr's TSA.

In November 2015, the government signed the contract for the BTMS project with a joint venture of Free Balance Incorporated and Innove Communications. The BTMS is expected to go live in early 2017. After which, the government will procure licenses for the BTMS modules for the individual agencies. Such modules will enable the agencies to report their financial transactions directly into the BTMS. The complete rollout is expected until 2022 for all government agencies

"The BTMS will complement the Updated PFM Reform Roadmap strategy in emphasizing an incremental approach and consolidating progress around a number of key PFM reforms. As such, the new system will be embedded in critical areas like the budget management processes at the DBM and the cash management processes at the BTr."

Undersecretary Richard Moya
DBM OFFICE OF THE CHIEF INFORMATION OFFICER

Other ICT tools for PFM

Prior to the rollout of the BTMS, the DBM developed other ICT-based systems that would later on be integrated into the GIFMIS. For one, it introduced the Online Submission of Budget Proposal System (OSBPS) in 2013, in time for the preparation of the 2014 Budget, to facilitate the faster consolidation of the agencies' budget proposals. Supplementing the BPMS, the OSBPS allowed the agencies to enter budget data directly into the web-based system and submit their proposals online. Together with the OSBPS, the government rolled out the Unified Reporting System (URS), 10 which enabled the agencies to submit budget execution

documents and budget and financial accountability reports online The URS would be absorbed eventually by the BTMS.

Recently, the DBM also developed the Budget Cycle Analytics (BCA) Business Intelligence Solution with the support of the Australian DFAT. The system, which went live in January 2016, is an IT system capable of loading, organizing, consolidating, processing, and visualizing data from all phases of the budget cycle. It makes use of existing data generated by the DBM's ICT systems (the BPMS, OSBPS, eBudget, and URS), and eventually the BTMS. The BCA provides the budget analysts and managers of the DBM with a powerful tool to produce better financial and physical performance analysis as well as management reports and dashboards. These tools should enhance decision-making related to addressing problems and issues during budget execution.

A "Single" Bank Account for the Government

The government strengthened its ability to manage its cash resources in real time and make the availability of funds to the agencies more predictable. With the support of the Australian DFAT and other stakeholders, the BTr developed the Treasury Single Account (TSA): a unified framework for the management of government bank accounts. The TSA is a set of banking arrangements that enables the government to have a consolidated view of its cash position on a daily basis, and manage the cash balances of individual bank accounts of the agencies. The TSA supports the government's enforcement of the "One-Fund Concept" (see Figure 4), in which ideally all government financial resources accrue to the National Treasury—or at least visible to it, in the case of off-budget accounts. The TSA is managed by the BTr through the Bangko Sentral ng Pilipinas. It is supported by the TSA Reporting and Monitoring System (TRAMS), an ICT system that provides real-time information on cash resources.

To implement the TSA, the BTr inventoried all the bank accounts of government agencies, and closed those that were redundant or unauthorized. With the support of the BIR and the BOC, the BTr eliminated the old system in which banks that served as revenue collecting agents held the revenues they collected for five to 10 days. Under this old set-up, the agent banks earned by floating those resources to earn interest, but in the process delaying the government's access to its cash resources. In its place, the BTr installed a system by which the government paid these agent banks with set fees. Through this, the government ensured that cash resources

due to it were remitted immediately to the Treasury, thereby eliminating costs from banking transactions—an estimated P950 million annually.

Figure 4. All Funds Visible via the TSA



Escrow Fund

"TSA really improves cash management. When you have a TSA, you can consolidate all the financial resources of the government. It's all about fungibility and improving oversight on government resources."

Sharon Almanza

DEPUTY TREASURER OF THE PHILIPPINES

A Single Language for All Transactions

The development of the GIFMIS and its building blocks required the harmonization of the disparate budget and accounting classification systems, reporting standards, and charts of accounts being used by the government. Thus, the Unified Accounts Code Structure (UACS) was introduced in 2013 and applied in the crafting of the 2014 Budget¹¹ through the collaboration of the COA, the DBM, and the DOF-BTr.

The UACS provides a single classification system for all financial transactions throughout the PFM cycle from budgeting to treasury cash management, accounting, and audit. Functioning like a barcode to be used in all financial transactions, the UACS assigns a unique 54-digit code (see Figure 5) for each budgetary item to be tracked accurately and consolidated into regular accountability reports. It serves as the backbone of the GIFMIS as it ensures that each item of expenditure uses a single code, from the time the DBM includes it in the Proposed Budget up to the moment that COA audits it. As President Aquino emphasized, the UACS is "foundational to the success of the PFM Reform Program,

as it overturns the past regime of convoluted accounting, inaccurate reporting, and leakages (2015)."

Together with UACS, the DBM and the COA prescribed common formats for Budget and Financial Accountability Reports (BFARs). The COA also introduced the Revised Chart of Accounts for implementation beginning January 2014,¹² to serve as the new basis for tracking the revenue and expenditure transactions of all the agencies. The UACS was further improved in 2015 to make the code classification consistent with international standards, which was used in preparing the 2016 Budget. In particular, the Classification of the Functions of the Government (COFOG)¹³ was adopted to classify expenditures by sector.

Figure 5.

The 54-Digit UACS Code







Program/Project

MFO/Project Categ

MFO/Project Categ

Act. Level 1/ Sub-C

Act. Level 2/ Project

Revised Chart of Act

Object C

Source: UACS website (www.uacs.gov.ph)

Delivering Measurable Results • Integrated PFM System • Delivering Measurable Results

To facilitate the smooth implementation of this coding framework, a UACS Manual and a Primer were published to inform and guide UACS users, a series of training and seminars were undertaken to capacitate government employees, and a UACS Help Desk was established in 2014 to respond to the queries and concerns of the agencies. The Help Desk is manned by technical staff from the DBM's Budget and Management Bureaus and is available from 8:00 a.m. to 5:00 p.m., Mondays to Fridays. A UACS website (www.uacs. gov.ph) was likewise created to provide UACS users—from government financial managers to civil society organizations—access to information and materials on the UACS as well as to all UACS codes, including new account codes not reflected in the UACS Manual.

Enhancing the Bureaucracy's Capacity to Implement PFM

Recognizing that technologies and systems are not enough, the government pursued efforts to build the capacity of PFM professionals to plan, budget, implement, account for, and report financial transactions. This view was also validated by a change readiness survey¹⁴ conducted in May 2012, which highlighted that government personnel, particularly those involved in PFM work, needed proper training on new PFM systems. The survey results nonetheless revealed "a strong agreement among managers and staff that the GIFMIS and other PFM reforms will improve transparency and accountability in their agencies and thus, is beneficial to government agencies."

"At the end of the day, it's going to be contingent on people. We are going to fall and rise by the strength and competencies of people."

Ma. Grace Pulido-Tan
FORMER COA CHAIRPERSON

Following the survey, the PFM Committee developed a PFM Competency Model in order to clearly define the competencies needed for PFM positions, identify competency gaps, and help determine appropriate training and other capacity building interventions. In 2013, a team composed of international and local technical experts, with the participation of 1,000 PFM practitioners from the various oversight and implementing agencies, crafted a PFM competency model to clearly define the skills set, and behaviors and attitude of PFM practitioners in the areas of budgeting, accounting, treasury/

cash management, auditing, and procurement. Approved by the PFM Committee in January 2014, the Model was designed to support the current and future PFM systems and processes. To supplement the Model, a PFM Competency Dictionary was developed to define and explain the rationale for each PFM competency.

The Competency Model became the basis for developing the curriculum of the PFM Certificate Program (PFMCP). Officially launched in September 2015, the program seeks to make the capacity building of PFM practitioners more systematic and integrated. It offers competency-based training on the following tracks: foundation course, budgeting and performance, accounting, auditing, procurement, and cash management. Two of the six tracks of the Program have already been rolled out: the PFM Foundation track, and the Budgeting and Performance track. The PFM Foundation track provides core skills that would be useful even if guidelines change. The Budgeting and Performance track boosts the oversight agencies' ability to make better decisions particularly in scrutinizing data provided by the implementing agencies. To support the PFMCP, a series of "training of trainers" sessions were held that would develop a pool of trainers who would be tapped to coach about 20,000 PFM practitioners.

Related steps were also taken to widen the access of government employees and the public alike to resources on PFM. For one, the government launched the PFM website (www.pfm.gov.ph) that would serve as an information portal on the reform program. The website contains news articles, reform updates, audio-visual materials, and other relevant reference materials. It also features a feedback mechanism to facilitate user interaction. It also sets up a "PFM Nook" in the libraries of the DBM and the NEDA, where manuals, handbooks, reports, and other learning materials of PFMP may be accessed.

"The training is very informative. I was able to learn new techniques in preparing a budget proposal."

Lolita Estacion

DEPARTMENT OF TRANSPORTATION AND COMMUNICATIONS-OFFICE OF TRANSPORTATION SECURITY

Strengthening Institutions

The government had acknowledged that oversight institutions must be strengthened to enhance the oversight and management of public finances. In particular, the DBM conceptualized and began the establishment of the Office of the Comptroller General (OCG) in 2014. This office would be responsible for formulating and enforcing effective internal controls and helping the COA to ensure the compliance of the agencies with accounting and auditing rules and regulations; as well as overseeing the implementation of public expenditure management policies by the LGUs, leading the consolidated financial reporting of the national government, and overseeing the operationalization of an integrated financial management information system in the government.¹⁵

In addition, the OCG would be responsible for formulating and implementing competency-based human resource policies on PFM, and in coordinating on the capacity-building requirements of PFM practitioners. As such, a proposal to create the PFM Institute (PFMI) under the OCG was made. The Institute would implement the PFM Competency Model and the PFMCP. Toward this end, the DBM established a TWG on the PFMI¹⁶ to develop the functions and organizational structure of the Institute, support the development of the Model and the PFMCP in their progeny, and roll out the first two tracks of the PFMCP.

To support the setting up of the OCG and the PFMI, the government proposed the Public Financial Accountability Act (see article on the topic). The bill seeks to institutionalize the PFM reforms, notably the GIFMIS, through a permanent policy mandate for such government-wide ICT system; and the TSA, particularly by enhancing the mandate of the DOF-BTr to manage government bank accounts and financial resources.

"Establishing the Office of the Comptroller General is a clear commitment of the government with its mandate to promote sound, efficient, and effective management and utilization of government resources."

Undersecretary Janet Abuel
DBM COMPTROLLER GENERAL GROUP

CHALLENGES AND MOVING FORWARD:

Can the GIFMIS Actually Be Built?

"Can the GIFMIS be built? Yes, absolutely! We have started it churning. Can it grow to its actual formation? Half of the answer lies on the appetite and temperament of PFM managers and of the PFM as an organization."

Undersecretary Richard Moya

DBM OFFICE OF THE CHIEF INFORMATION OFFICER

Building the core GIFMIS system in a short span of time encountered significant setbacks: fundamental and nontechnology issues that needed to be sorted out, delays and other problems during the actual rollout of the ICT applications, and even its acceptability to the users. However, these hindrances did not mean the outright failure of the GIFMIS project. Comparatively, other countries had taken an average of about eight years, with a range of five to 10 years, to roll out their respective FMIS¹⁷ (Dener, Watkins, and Dorotinsky, 2011). As it stands, the Philippines' progress so far does not deviate much from the global experience. Just the same, the recent PEFA assessment (WB, 2016) emphasized the need for the government to continue its efforts to build an FMIS as it "offers the government significant benefits in managing public monies more effectively...The establishment of an effective system also contributes directly to improving transparency and accountability."

Since 2011, the government had managed to put the essential components of the GIFMIS in place. Most notably, the UACS and the TSA could be considered as the skeletal and nervous systems of the GIFMIS human body, so to speak. The rollout of the BTMS—a significant part of the GIFMIS brain—had also been jumpstarted. In relation to its human component—arguably the most important element of integrating the PFM system of the country—bold steps had been initiated to capacitate the bureaucracy and the key institutions. Even as the key ICT and institutional strengthening efforts have been ongoing, the next administration should be able to provide the much-needed resources to ensure their completion. The resources needed do not only concern financial support but also political will: the latter will be required especially to overcome the inertia of and resistance to reform.

Delivering Measurable Results • Integrated PFM System

A Robust System or More Islands?

Moving forward, the next administration should not only sustain the rollout of the BTMS but also chart a bold yet realistic roadmap for the completion of the GIFMIS after the BTMS is completed in 2017. Moreover, the next administration may consider building on the lessons learned during the first six years of developing this government-wide system. If at all, the most important lesson is that the success of the GIFMIS depends not on ICT alone.

Among the non-technology issues that emerged while creating the GIFMIS were the usability of the ICT systems and the readiness of the users. For instance, the rollout of the OSBPS and the URS had been hampered by the poor compliance of the agencies with the policy of using the said systems in submitting their budget proposals and accountability reports. The agencies' PFM officers often cited the slow internet and other connectivity issues as reasons for failing to use the online systems—or why they opted to go physically to the DBM to encode their submissions. Apart from the real problem of internet connectivity, the DBM also realized that the agencies tended to submit their proposals and reports "online but on-site" because they could seek readily the help of the DBM's budget analysts and technical staff who were present (see Linking Planning and Budgeting). It should also be considered that the "rushed" development of the OSBPS and the URS in time for the 2014 Budget preparation gave the DBM limited time to train the PFM staff of the implementing agencies to use the systems.¹⁸ These issues only emphasized the need for a more strategic and deliberate approach to handholding the users to ensure that ICT systems are embraced, understood, and applied.

The government should watch against risks of further fragmentation of PFM systems. For instance, after the DBM introduced the URS to be used for the submission of the BFARs, the COA likewise introduced its own system in 2015—the Budget and Financial Accountability Reporting System (e-BFARS),¹⁹ and for the same purpose. This situation contradicted the core purpose of the GIFMIS to unify the systems of the PFM oversight agencies, and ultimately duplicated the reporting and compliance requirements of the implementing agencies. To address this situation, an inter-agency discussion has been opened and now ongoing between the DBM and the COA to explore the possibility of harmonizing their systems in order to generate a single report for both agencies to use. Eventually, such a common system for the online submission of reports should be supported

by a joint issuance of DBM, the COA, and other concerned agencies. Just the same, this situation only highlighted the need for the PFM oversight agencies to deepen their cooperation, collaboration, and commitment to the vision of the GIFMIS.

Stability with Flexibility

Yet another drawback to the success of the GIFMIS and other ICT systems was the frequent adjustments to policies and processes even as these modifications were meant to improve on the PFM reforms. For instance, in the case of the OSBPS, the annual changes in the rules, procedures, and forms in submitting budget proposals²⁰ required frequent adjustments to the system. These changes compounded the problem of limited time to cascade and train the agencies' budget officers on the new functionalities of the OSBPS; the confusion on the submission rules and the functionalities of the system; and the overall weak compliance of the implementing agencies with the use of the system in submitting their budget proposals.²¹ In 2015,²² only 60 percent, or 182 agencies, of the 304 accounted agencies completed the online submission of budgetary proposals for FY 2016.

The lesson here was two-fold: one, the DBM should beef up its in-house capacity, with the support of outsourced suppliers, to quickly adjust ICT systems in order to accommodate new policies; two, the ICT systems should be built in a way that allows for reasonable flexibilities to accommodate changes in business processes. At the same time, the government should begin to limit the changes or adjustments to the PFM rules and procedures if only to stabilize the PFM policies, rules, and procedures. One such policy regime that needs to be stabilized moving forward is the UACS. For one, the adoption of the PREXC structure (see Linking Budgeting and Results) will require another major adjustment in the UACS code structure. While the PREXC is a crucial reform that should be implemented—and it is slated for implementation in 2018—it will have the unfortunate consequence of again breaking the comparability of the UACS codes and budgetary data over time.²³

Aside from adjustments that the PREXC would cause, two other factors pose challenges to the long-term success of the UACS. One factor is the need to deepen the training of PFM professionals on the use of the UACS and to re-familiarize them with the system after the scheduled adjustments. The first time that the 54-digit structure of the UACS was

introduced already encountered some resistance from the implementing agencies because of perceived difficulties in using it. The second factor is the need to convince Congress—and enable its technical staff—to adopt and utilize the UACS in preparing the General Appropriations Bill (GAB). For various reasons—from the outdated ICT system of Congress to the inadequate understanding of legislators of the benefits of the UACS—the GABs produced and the GAAs enacted since 2015 had left out the UACS codes.²⁴ The former reason is currently being addressed through the development of an e-Appropriations system with the help of international donors. The latter one, however, will require the Executive to engage the 17th Congress, address their concerns, and enhance their knowledge of the UACS, and secure their acceptance of this foundational PFM reform.

The Fate of the Comptroller General

The lack of progress in Congress of the proposed PFM Law set back the organization of the OCG and the development of its functions, particularly its envisioned role as consolidator of government accounts and whole-of-government financial reporting. However, this is not the only hurdle in setting up the OCG: the Constitution itself assigns the responsibility to prepare the government's Annual Financial Report (AFR) with the COA. In this regard, the dialogue between the COA and the DBM should continue, especially as the OCG will fill an important gap—management reporting on the government's finances within the Executive—that the COA cannot fully perform for the Executive as it is constitutionally independent. Thus, the OCG has been focusing on strengthening and institutionalizing the LGU PFM (see Meaningful Devolution) and on the implementation of the PFMCP.



As emphasized throughout this article, while technology provides an essential backbone, the human component is a crucial factor—rather, the most important one—of an integrated and functioning PFM system. As noted by the results of the change readiness survey tackled earlier, managers are vital in cascading to their staff the vision and benefits of the PFM reforms, and in competently implementing such reforms. Good leadership likewise enables the government to manage resistance and cultural issues that pose a challenge to reforms.

For capacity building efforts, the rollout of the PFMCP on a wider scale—particularly the development and implementation of its four remaining tracks—will require the DBM to move closer towards organizing the PFM Institute. After all, thousands of PFM practitioners need to be capacitated on various PFM competencies. While the approval for the creation of such office has not yet been secured, the PFMI TWG has received technical assistance from the Australian DFAT and the Philippines-Australia Human Resource and Organisational Development Facility (PAHRODF). The PFMI TWG has also been taking steps to scale up the PFMCP by continued training delivery, improvement of content and training design, and development of the pool of trainers. It has also started demand-communications with agencies for better appreciation of the need to send their PFM workforce to the relevant PFMCP courses.

However, the PFMI TWG has been encountering key constraints, such as the dearth of experts in various fields of PFM who could serve as trainers; the difficulty in scheduling training sessions especially when the trainers to be tapped are government officials who have other functions to perform; as well as policy issues that prevent the government from providing trainers with competitive honoraria and other compensation. The DBM should also sustain the dialogue with other PFM oversight agencies, which have or plan to have similar training institutes. Such dialogue will ensure that the initiatives of the PFMI and these institutes complement each other, and, eventually, consider the possibility of consolidating their efforts.



NOTES

- ¹The eNGAS, introduced in 2002 and rolled out in selected agencies and LGUs in 2003, replaced the outmoded half-century old government accounting system. This computerized version of the NGAS was developed to ensure uniformity in the application of government accounting rules and to facilitate consolidation of financial reports.
- ² The e-Budget system, introduced in 2004 and fully utilized and implemented in 2005, was designed to automate budget execution, particularly the processing of budget release documents.
- ³ The BPMS, introduced in 1993 and implemented in 1994, automated the processing of budget preparation documents and facilitated the generation of management reports on actual budget utilization based on the budget preparation forms submitted by agencies.
- ⁴ The GMIS, introduced in 1995, effectively served as the DBM's database for all approved positions of agencies, compensation, and their incumbents. The data generated from GMIS served as the basis for estimating the proposed Personnel Services (PS) expenses to be included in the Proposed Budget.
- ⁵ These mechanisms include the DBCC Cash Programming and Monitoring Committee.
- ⁶ NEDA planning and public investment programming; DBM budgeting and, with NEDA, performance monitoring and evaluation; DOF revenue generation, cash and debt management, government corporate sector, among others, and with DBM for cash program; COA accounting and auditing.
- ⁷ The PFM Committee is composed of officials from COA, DBM, DOF, and BTr, and is governed by a committee of PFM Principals—the COA Chairperson and the Secretaries of DBM and DOF.
- ⁸ Earlier named as the Government Human Resource Information System.
- ⁹ Before it decided to tender the CHRIS for private developers, the government attempted to develop a National Payroll System in-house through the National Computer Center (NCC). However, the pilot tests conducted in 2012 after the system was developed revealed various non-technology issues—such as the different ways used by agencies to compute their payroll—will hamper the system's roll-out on a full scale. The government decided to take a step back, address the fragmented policies on payroll management and other non-technology issues, and go straight to developing the full-scale CHRIS with a payroll functionality.
- The rollout of URS for BEDs was implemented in November 2013 for the 2014 budget execution plans and targets (DBM Circular Letter No. 2013-13 dated November 25, 2013) while the URS for BFARs was adopted by DBM in July 2014 for the harmonized budget and financial accountability reports.
- ¹¹ Joint Circular (JC) No. 2013-1 dated March 5, 2013
- ¹² COA Circular 2013-002 dated January 30, 2013
- Developed by the Organization for Economic Co-operation and Development (OECD) and promoted by the UN Statistical Division, the COFOG classifies budgetary outlays according to 10 major sectors: General Public Services; Defense; Public Order and Safety; Economic Affairs; Environmental Protection; Housing and Community Amenities; Health; Recreation, Culture and Religion; Education; and Social Protection. In comparison, the old "Budget by Sector" classification used by the Philippines identifies just five sectors: Social Services; Economic Services, General Public Services; Defense; and the Debt Burden. Moreover, in implementing COFOG, the government disaggregated each agency's budget according to their contribution to sector; as opposed to the past practice where the totality of an agency's budget is attributed to a sector. Through this, the government and the public can more accurately track how each agency's finances contribute to fulfilling multiple development goals.
- 14 A total of 645 government employees composed of executives, managers, accountants, auditors, budget and planning officers participated in the survey.

- ¹⁵ These functions of the OCG are based on the provisions of the proposed Public Financial Accountability Act. At present, the OCG and its component-units (the Public Expenditure Management Bureau and the PFM Institute) are still being fully set-up (see DBM Organizational Strengthening).
- ¹⁶ Composed of the Training Division of the former Training and Information Service.
- The data is based on 55 completed FMIS projects that the WB supported since 1984. The timeframe for each project includes project design, procurement, development of information systems, and capacity building). An exception to the five-to-ten-year range is Malawi, which completed a project after 13.4 years. The WB also noted that "[ilf viewed from a country perspective, rather than an individual project perspective, the time required to implement such systems may be considerably longer" considering that most countries have back-to-back projects (WB, 2011). Examples are Guatemala, with three consecutive projects taking a total of 16.5 years; and Ecuador, also with three projects but spanning 23.1 years.
- ¹⁸ Based on an interview with OIC-Director Vinzon Manansala and other staff of the ICTSS.
- ¹⁹ Through COA Circular No. 2015-004, the COA launched the Government Accountancy Sector Application Systems in July 15, 2015. It is composed of two systems: the Government Accountancy System (GAS)—the mother system—enables agencies to submit their Annual Financial Statements online; and the BFARS, a subsystem of GAS for the submission of BFARs.
- ²⁰ Ibid. It must also be noted that from 2013 to 2016, changes to budget preparation rules and procedures included the following: the adoption of 2TBA (i.e. the separate submission of forward estimates and new or expanded spending proposals); the move towards outcome-based PIB; and the adoption of COFOG and other adjustments to the UACS. The original plan to adopt PREXC for the 2017 Proposed Budget would have had required yet another major adjustment to the OSBPS. The DBM eventually decided to postpone the adoption of PREXC to the 2018 Proposed Budget because of limited time to recalibrate the OSBPS, revise UACS codes, and complete the restructuring of agencies' budgets, among others.
- ²¹ Ibid. To address these setbacks, the DBM at times allowed agencies to submit incomplete budget proposals (e.g. by disabling some functions of OSBPS where agencies could not submit if details to their proposals are incomplete) and beyond the deadline (i.e. the DBM had to re-open the system to accept submissions beyond the deadline, particularly for the DPWH and other agencies with very detailed budgets).
- ²² As of June 2, 2015
- ²³ Aside from the previously-stated reasons, the PREXC was postponed to the 2018 Proposed Budget in order to establish a complete three-year series (2015 to 2017) where UACS codes and budgetary data are comparable, and can thus enable a meaningful analysis of budgetary performance over time. Already, the introduction of UACS broke the time series: for one, the adoption of COFOG in 2015 (for the 2015 GAA and the 2016 NEP) broke the time series data of the budget by sector. For this reason, the DBM decided to publish the budget by sector using both COFOG structure and the old classification system.
- ²⁴ To address this problem, the DBM had to publish the GAA as signed and enacted (without the UACS codes) as well as produce a supplemental version of the GAA with UACS codes.
- ²⁵ These include the COA, the Civil Service Commission, and the GPPB-TSO relative to procurement.

INSIGHT FROM A DBM JUNIOR LEADER

The OSBP Experience

t was in 2009 when I first experienced the department-wide rationalization. I was then with the Regional Operations and Coordination Service and was transferred to the Budget Technical Service. I was initially assigned at the Standards and Policy Division and then moved to the Budget Preparation Division (BPD).

My division mates in the BPD taught me how to use the Budget Preparation Management System (BPMS), into which we input the following: actual obligations of the preceding year, current appropriations of the current year, and proposed budget for the following year. Encoding each agency's data takes about day, and three days for big agencies, such as the DPWH, the DENR, and the DepEd. We would render overtime or overnight work in order to meet deadlines.

The Budget Forum signals the budget preparation season that starts in January. By March, the agencies submit their actual obligations. By April, we at the BPD input into the BPMS these data, which are used in the Technical Budget Hearing (TBH). Consequently, the agencies submit their budget proposals in April. In June, our division enters into the system these data, which are used during the Executive Review Board. These occasions are the toughest for the BPD, most of which are spent on encoding data into the BPMS, notwithstanding we have other tasks, to name a few: We act as the technical secretariat during the Budget Forum and we sit in during the TBH. We also serve as the technical secretariat and in-charge of the minutes during the ERB. We proofread the drafts of the NEP and the BESF before and after printing, and effect all the errata.

A big change happened in 2013—the DBM, the lead agency for budget reforms, adopted the Unified Account Code Structure (UACS). To support the changes entailed by its use, the management customized the budget preparation systems.

By Zita Ann E. Cruz¹

Secretary Abad signed the Office Order No. 2013-62, creating the DBM Budget Preparation Systems (BPS) Functional Testing Team, of which I was one of the members. The Online Submission of Budget Proposals (OSBP) was likewise launched in the same year. The OSBP allowed the agencies to encode and submit their budget proposals directly to the DBM, which were automatically uploaded into the BPMS.

Our team studied and analyzed the OSBP. We provided inputs, recommendations, and suggestions to the management, which we believed would help the system work efficiently and effectively, as used by the NGAs. We encountered many trials, some failed although most were successful, before we came up with a functioning and ready-to-use OSBP. After the OSBP was established, I thought it was already the end of our special project. The Office Order 2013-62A was signed, and it indicated that we would serve as resource persons and support group in the DBM's rollout of the UACS and the OSBP training activities for the NGAs. Nevertheless, I had a great experience because I was able to share my knowledge in using the OSBP.

I faced some challenges as the OSBP was being introduced. For example, not all the NGAs agreed that they would use the system because they believed it meant additional work for them. The internet connection of some NGAs were too slow that logging in was already a problem. Some of them did not want to accept changes and reforms.

Despite the challenges we faced, we carried on. We found the reform successful because the agencies had used the OSBP in submitting their budget proposals. Today, the online system submission is fully functional. Being part of the team that helped in making the OSBP successful was truly an honor for me.

¹ As of this publication, Cruz is a Budget and Management Specialist II of the Performance Monitoring and Evaluation Bureau.

Delivering Measurable Results • Integrated PFM System

HOW WE LAID THE FOUNDATIONS OF TECH-DRIVEN BUDGETING

The government envisions an integrated financial management information system (IFMIS) to make financial reporting more efficient, transparent, and accountable. Since 2010, the government rolled out various tech-driven tools to automate processes and harmonized account codes structure, financial reports, and cash management.

More important is the capacity of the people who will operate the system.
Thus, the government introduced the PFM
Certificate Program to improve the capacity of PFM professionals throughout the bureaucracy.

Unified Accounts Code Structure (UACS)

As the IFMIS's backbone, the UACS provides a harmonized classification system for budgetary, treasury, and accounting processes across the government.

Treasury Single Account (TSA)

The TSA is a set of banking arrangements managed by the DOF-Bureau of the Treasury (BTr) that gives the government a consolidated view of its cash resources. Through the TSA, it is as if the government transacts through a single bank account.

Budget Treasury and Management System (BTMS)

The BTMS will serve as an integrated system for budgetary, treasury, management, accounting, and reporting processes of DBM and DOF-BTr.

Unified Reporting System (URS)

Like the OSBPS, the URS facilitates the online submission of Budget Execution Plans and Targets and Budget and Financial Accountability Reports (BFARs).

Enhanced Government Manpower Information System (GMIS)

The Enhanced GMIS will serve as a comprehensive and unified system to manage human resource information of agencies. It aims to expand and integrate manpower and payroll management.

Budget Cycle Analytics (BCA)

BCA enables cross comparison of UACS-based budgetary data, targets and accomplishments to support analysis and decision-making.

Online Submission of Budget Proposals System (OSBPS)

Through the online and real-time submission of budget data, the OSBPS reduces paperwork in budget preparation.



*Other components, such as agency modules to the BTMS are for development.

INSIGHT FROM A DBM JUNIOR LEADER

UACS: A Tough But Necessary Transition

akit ang daming numbers, parang mas kumplikado," was my initial reaction when the Unified Accounts

Code Structure, or UACS, was presented to us by the

UACS Consultant Team. My idea of a reform, in general, is something that would streamline a process. But in the case of the UACS, it seemed like the opposite happened.

When I joined the Department of Budget and Management in 2009, I was part of the group that administered the coding system of the government, which was then called the National Standard Agency Coding System, or NSACS. This system was composed of the department code, the agency code, and the fund code. The department code contained a two-digit numeric identifiers; the agency code, five alphanumeric characters; and the fund code, a three-digit numbered code. As an administrator then, my responsibilities included issuing these codes, based on the recommendation of the DBM bureau handling the requesting agency, as well as maintaining the databank that contained the historical and current codes.

However, in 2013, the NSACS was replaced by the UACS, which covers the funding source, organization, location, MFO/PAP, up to Object Codes. As such, the NSACS' 10 alphanumeric codes changed into the UACS' 54 digits. Imagine how we, the code administrators, felt about this massive change—we were overwhelmed because the work seemed like an overhaul.

My group faced challenges and difficulties before its implementation. First, the mapping of the old codes with the new codes was tedious. The task required days to finish because of the voluminous number of regional offices, state universities and colleges, PAROs, PENROs, Department of Education's secondary schools, as the case may be, for every department or agency of the national government, including the GOCCs. We identified inactive codes that were still being used by the agencies. We also noted the codes whose supporting documents were missing, which we

By Maria Sofia T. Tejerero¹

verified with the help of the BMBs and other DBM. Second, we spent considerable time attending meetings, seminars, and trainings. I considered this a challenge because it ate up hours that we needed for our regular functions. But, as administrators, we needed to be present, to discuss and agree on the procedure in issuing codes and address the other queries of the Consultant Team.

I enjoyed learning the UACS. In one of the trainings on the use of the UACS repository (a system used to administer and process the UACS code database), we needed to role-play as requester, reviewer, and approver—to check if the system was working or not. Since the only authorized person to approve the system should have the position of an undersecretary, some of us role-played as the undersecretary.

If not for the UACS, the maintenance or processing of request or issuance of codes would have remained manual, since the system not was linked. For instance, the use of Excel files as database for the codes would have required manual encoding of codes. Likewise, it made possible the synchronization of the DBM IT systems, e.g., BMPS, and eBudget.

The UACS improved the reporting system of the government as a whole. It helped harmonize the reports of the oversight agencies. The UACS turned out to ease up budget preparation, execution, reporting, accountability, treasury, and accounting. I feel honored to be involved in this reform that brought about a great impact on the national government process.

Today, the UACS is being used by new DBM IT systems, such as the URS which is used in the online submission of targets and actual obligations of departments and agencies; the newly-developed BCA, which would be used in generating reports; and the on-going development of BTMS.

INSIGHT FROM A DBM JUNIOR LEADER

UACS: The 54-Digit Challenge

Resistance to change is human nature. Even the calmest, most composed of people would raise hell when asked to step out of their comfort zones.

The moment I flashed my presentation slide showing a 46-digit code to unify budget monitoring and reporting—the Unified Accounts Code Structure as we know it—before a crowd of more than a hundred fellow government workers, there was deafening silence. And almost immediately, a surge of side comments that sounded like bees buzzing were upon me. It felt like I was swarmed with a colony of wild bees that I disturbed while hunting for honey.

Everyone in the room could not hold back and speak their minds right at that moment, even after I assured them I would entertain questions at the latter part of the session. I had to pause awhile because I was overwhelmed by their reactions and I needed to think about how to bring them back to focus and tell them that, 'hang on, this 46-digit code would actually make your work lives easier.'

The loudest opposition came from the operations staff, who perceived compliance to the coding system as additional workload. I understood their sentiments. After all, who would not be shocked if one were to use a 46-digit code in all the financial reports submitted to the oversight agencies? It would not help that the 46-digit code became eight digits more a year after. Hence, as a trainer, I bore the responsibility of allaying their fear of such a complex-looking code. As complicated as it seemed, the unified coding format would in the long run simplify reporting and monitoring of financial transactions and reduce time and effort wasted in duplicative paperwork.

At the end of each training, I would hope that they had agreed with my explanation that the UACS would reshape the way we do budgeting in two ways.

First, the UACS made the impossible possible: it unified previously different formats of reporting the budget as spent,

By Mary Joy O. de Leon¹

accounted for, and audited. Second, we went against the odds to involve the entire bureaucracy in learning about this reform and implementing it, unlike before when we used to involve only the agency heads and leave the cascading to their staff. Although it was a financial and logistical challenge to train all the technical staff of all national government agencies in the use of the UACS, I thought that it was the best move we made. By directly sending the message of the reform to those who would use it, we were able to get more champions of reform in our UACS trainees.

As the saying goes, the only constant thing in our life is change; and the government, no matter how stable its institutions are, will encounter changes at one point. This brings me to pointing out one major challenge in implementing the UACS, from my perspective as a trainer: it was rolled out at the height of the rationalization plan. Employees occupying redundant positions were offered retirement, while some others opted for early retirement. Since the agencies only hired new employees in 2015 after the approval of their respective rationalization plans, the new hires—thousands across the agencies under our coverage—were not able to participate in the trainings we offered. Inevitably, they would not have the same appreciation and sense of ownership as the others who we were able to train.

But I believe the sense of ownership will come naturally, especially if the UACS platform is sustained and jointly refined by the oversight agencies (COA, DBM, and DOF). Also, I believe an assessment will help in gauging if the government workforce, especially the new ones, are keeping up with the use of UACS. Despite the challenges, I am glad that change has come, and that my fellows in the bureaucracy are gradually accepting it.

Protection, and Climate Change Management Sector.

¹ As of this publication, Tejerero is a Senior Budget and Management Specialist of the Budget Technical Bureau.

¹ As of this publication, de Leon is a Senior Budget and Management Specialist of the Budget and Management Bureau for Food Security, Ecological

Empowering Citizens

Government exists through the mandate of the people—as well as their taxes. Against a backdrop of corruption and ineffective service delivery in the past, the people installed the Aquino administration in 2010, which took a fresh mandate to restore trust between the government and its people. To honor the spirit of People Power, the administration increased transparency, citizen's participation, and accountability in the way public funds were managed. Through these reforms, the Philippines became a global leader in fiscal openness.



FISCAL TRANSPARENCY

How the Government Improved Access to Budget Information

IN A NUTSHELL

- It is the government's obligation to uphold the citizens' right to access budget information.
- In the past, since the 2006 Open Budget Survey (OBS), the government had produced "some" or limited access to information on how public funds were spent:
- Inadequate information on intended results and details of spending in the Budget
- Reports had lacked detailed comparisons of actual spending against appropriations
- Information had not been presented in forms that citizens can access and understand
- Since, the administration made more information available to and accessible by the public. The 2015 OBS now ranks the Philippines 4th in Asia and 21st in the world.
- Reformed the use of lump sum funds through technology
- PFM reforms made the Budget more comprehensive and aligned with results
- Published comprehensive Mid-Year and Year-End Budget Reports
- Required agencies to disclose information via the Transparency Seal and Open Data
- Produced the People's Budget to help citizens understand complex information
- Moving forward, the government should sustain the Philippines' standing as a global leader and, more importantly, uphold citizens' right to fiscal information.
- Improve government capacity to produce highly technical information, e.g., long-term debt sustainability analyses and reliable performance targets
- Increase the comprehensiveness of Budget Reports by presenting the actual spending and performance of *all* agencies and *all* of their programs
- To uphold citizens' access, pass the FOI, expand the People's Budget, and improve agency compliance with transparency standards



Governments have the obligation to make information on the use of public resources accessible to their citizens. The High-Level Principles for Fiscal Transparency of the Global Initiative for Fiscal Transparency (GIFT)¹ asserts, "[...] everyone has a right to seek, receive and impart information on fiscal policies (GIFT, 2012)." To ensure that governments fulfill this right, global standards have been established to assess the quality, credibility, comprehensiveness, timeliness, and accessibility of information produced throughout the budget process (see Table 1).

Table 1.	Key Global Fiscal Transparency Instruments Applied to the Philippines
Open Budget Survey (OBS) International Budget Partnership (IBP)	 A biennial survey that began in 2006 to measure budget transparency, participation, and accountability in countries. On transparency, OBS measures the public availability and comprehensiveness of the Eight Budget Documents to come up with each country's scores in the Open Budget Index (OBI). Philippines: included in all five rounds of the OBS since 2006.
Fiscal Transparency Code (FTC) International Monetary Fund (IMF)	 Introduced in 1998 and last updated in 2014-2015 to establish good practices in fiscal reporting, fiscal forecasting and budgeting, and fiscal risks analysis and management. Fiscal Transparency Evaluations (FTEs) analyze performance against the three pillars of the FTC. Philippines: FTE in 2014 using the revised FTC after an evaluation in 2002-2004 using an earlier version of the FTC.
Public Expenditure and Financial Accountability (PEFA) Framework PEFA Program of World Bank (WB), IMF, European Commission, ADB, and the governments of Australia, UK, France, Norway, and Switzerland.	 A diagnostic tool introduced in 2005, with the latest version in 2016, to assess the performance of countries' PFM institutions, policies, and systems over time. Assessments measure: budget reliability; transparency; assets and liabilities management; policy-based budgeting; budget execution; accounting and reporting; and external scrutiny. Philippines: first assessment released in 2010 and a new assessment for 2016 is about to be released.

Fiscal transparency enables better management of public resources and better performance. Evidence shows that fiscal transparency has "a beneficial impact to lowering deficits or debt, borrowing costs, and directly or indirectly limiting fiscal gimmickry," and incentivises public officials to refrain from corrupt behavior (de Renzio and Wehner, 2015). It also helps build public trust by establishing an environment of public accountability, where the citizens can be assured that their voices are heard and their interests heeded by public officials.

SITUATION BEFORE 2010

Lack of Trust due to Lack of Fiscal Transparency

Even as PFM reforms had been pursued in the past to improve reporting and the quality of information on the budget, the situation in the past was characterized by low levels of public trust and investor confidence (see Introduction). As such, "[t]he Philippines present[ed] the paradox of well-defined budget responsibilities, procedures, and reporting requirements but with the international perception of relatively high corruption levels (IMF, 2002)."

In the OBS, the Philippines had languished with the majority of 104 countries surveyed with inadequate fiscal transparency² since 2006. Even if the country's OBI score improved to 55 in 2010 (see Table 2), three of the eight budget documents remained unpublished. Key gaps in the other five had also remained unaddressed. The reviews against an earlier version of the IMF FTC (IMF, 2002 and 2004) and an assessment by the PEFA held in 2006 to 2007 (WB, 2010) indicated some progress³ but also highlighted lingering fundamental gaps. The following summarizes these gaps, which were highlighted by the OBS and the IMF and PEFA assessments:

Empowering Citizens • Fiscal Transparency

Ta	ble	2.
I a	DIC	۷.

PH Scores in the OBI and in the Eight Budget Documents, 2006 to 2010 $\,$

Document and Description	OBI Sco	re (of 100)		Key Prevailing Gaps
	2006	2008	2010	
OBI Score	51	48	55	"Some" fiscal transparency (41-60)
Scores in each Document:				
Pre-Budget Statement Discusses the governments' policy framework and priorities for the annual Budget to be prepared	0	0	0	The Paper on Budget Strategy was produced but as an internal document
Executive Budget Proposal Submitted annually by the Executive to Congress, it provides detailed information and explanations on proposed revenues, expenditures, and debt, and other supporting information (e.g., performance targets, macroeconomic assumptions)	57	52	63	Key gaps include lack of medium-term fiscal estimates, expenditures by category and program, performance information, central government fiscal activities (e.g., off budget accounts), and narrative discussions of policies and estimates
Enacted Budget The Budget as approved by the legislature	100	100	100	Appropriations in the GAA are up to the level of programs, activities and projects
In-Year Reports Monthly and/or quarterly snapshots of revenues, expenditures, and debt	67	70	83	Generally comprehensive, though with gaps in timeliness and frequency
Mid-Year Review Reports on mid-year performance, explains deviations against target, and discusses any changes in the program	25	33	0	Not produced in 2010. Past editions were produced not by the DBCC, DOF, or DBM but by the BSP Investor Relations Office (IRO).
Year-End Report Reports on full-year financial and non-financial performance and compares these against enacted appropriations	23	23	23	Lacks details on revenues, debt, and spending against original program and performance information
Audit Report Produced annually by an independent Supreme Audit Institution to report on the veracity of government's accounts	62	48	48	Produced by the independent Commission on Audit (COA), though with gaps in their timeliness and coverage
<u>Citizen's Budget</u> Citizen-friendly summary of the Budget in its various stages (as proposed, enacted, implemented, and audited)	0	0	0	Summaries produced by the DBM in the past were not done in a timely and regular manner to meet OBS standards.

A detailed Budget with critical gaps

Information produced during the budget preparation and legislation phases had been generally comprehensive. However, past Budgets had failed to present essential information on their policy underpinnings and intended results. In particular, Budgets had been replete with lump sum funds which were not itemized into detailed programs, activities, and projects and were susceptible to abuse. Likewise, the Budgets had not presented adequate information and explanations⁴ on budgetary policies and the socio-economic goals they seek to achieve. The Budgets also lacked medium-term estimates of macroeconomic assumptions and fiscal targets, as well as economic sensitivities.

In relation to these gaps, the government had not also produced the Pre-Budget Statement (PBS) that should provide the policy framework in preparing the annual Proposed Budget.⁵ Moreover, the Budgets had not presented adequate information on performance: while the Book of Outputs⁶ was introduced, it had not contained complete and quality performance indicators and targets of the agencies. At times, the Book of Outputs had been produced too late to be considered during budget deliberations in Congress.

Poor reporting on Budget implementation

In contrast to the comprehensive information on the Budget, the reports on budget execution had lacked detailed comparisons of actual expenditures against approved appropriations. In particular, the Year-End Reports (YER)⁷ had been too broad to enable the detailed comparison of actual revenues, expenditures, and debt against targets. The structure and categories used for reporting actual year-end expenditure outturns in the Proposed Budget as well as in the COA Annual Financial Report (AFR) had not only been inconsistent with those of the Enacted Budget, but also lacked reporting at the level of appropriations.⁸

Moreover, the Mid-Year Review (MYR), which should explain any adjustments in the middle of the year, had remained unpublished. The "general weakness in reporting on budget execution (WB, 2010)" was also the result of the lack of consolidated in-year budget execution reports, even if the line agencies submitted budget reports to the DBM; as well as the lack of comprehensive disclosures on procurement activities and limited information flows to and from primary service delivery units. On the middle of the year, had remained unpublished.

Limited citizens' access to budget information

While available online as well as in hard copy, the Budget documents had not been in a format that citizens could easily understand, analyze, and re-use. The government also did not have clear and accountable policies and mechanisms for citizens to access budget information apart from those reflected in the Budget documents: the Freedom of Information Act had remained pending in Congress for 27 years.¹¹ Moreover, the government had not produced a Citizens' Budget in a regular and timely manner.¹² Such a citizen-friendly summary of the Budget in various stages of the budget cycle could have helped the citizens understand highly technical budget information.

KEY REFORM INITIATIVES AND ACCOMPLISHMENTS

How the Philippines Became a Global Leader in Fiscal Transparency

"It is easier to hold government and its officials accountable for the use of public funds if there are sufficient, understandable, and accessible data on which the public can assess official performance."

President Benigno S. Aquino IIIPresident's Budget Message 2011

The bold reforms that the government has initiated since 2010 established the Philippines as a new global leader in the practice of fiscal transparency. In 2015, the country's score in the OBI increased to 64, from 55 in 2010 and 48 in 2012, 13 crossing over to the elite group of 24 countries of 104 surveyed with "adequate" budget transparency 14 (see Tables 3 and 4).

Table 3. Philippine Performance in the OBI, 2006 to 2015

	2006	2008	2010	2012	2015
Score	51	48	55	48	64

Source: Open Budget Survey (2006 to 2015), IBP

Empowering Citizens • Fiscal Transparency

Table 4.

Performance for Each Essential Budget Document, 2012 vs. 2015

	OBI Score		Performance Highlights
	2012	2015	
Pre-Budget Statement	0	61	A Budget Priorities Framework is now published
Executive Budget Proposal	57	64	Budget presents new information e.g. medium-term fiscal estimates; off-budget accounts and earmarked revenues; and performance indicators
Enacted Budget	100	45	Lower score. OBS now requires the presentation of expenditures by functional and economic classifications, and revenue and debt estimates
In-Year Reports	96	74	Lower score due to delayed release and lack of details on revenue, expenditures, and debt
Mid-Year Review	0	63	Now published as the DBCC Mid-Year Report
Year-End Report	0	64	Now published as the DBCC Year-End Report
Audit Report	52	67	COA now conducts various types of audits
Citizen's Budget	0	67	Now published as the People's Budget series

Source: Open Budget Survey (2012 and 2015), IBP

Figure 1. Philippine Performance in the FTE (IMF, 2014) Not Rated Not Met Basic Good Advanced Pillar I: Pillar II: Pillar III: Fiscal Reporting Fiscal Forecasting and Budgeting Fiscal Risk Analysis and Management Coverage of Macroeconomic Macroeconomic Specific Fiscal Coverage of **Budget Unity** Risks Forecasts Institutions Risks Medium-Investment **Budgetary** Coverage of Frequency term Fiscal of In-Year term Budget Contingencies Projects Flows Sustainability Reporting Framework Analysis Timeliness of Timeliness Tax Asset and Fiscal Classification of Budget Expenditures Liability Annual Fin'l Legislation Statements Documents Management Fiscal Policy Public-Private Historical Performance Internal Guarantees Objectives Consistency Consistency Orientation Partnerships Audit of Financial Statistical Independent Natural Consistency Annual Fin'l Participation Evaluation Sector Resources Statements Exposure Comparability Supplementary Forecast Environmental Subnational Budget of Fiscal Data Reconciliation Governments Corporations Source: Open Budget Survey (2012 and 2015), IBP

The FTE conducted by the IMF in 2014 likewise validated that "the government's public financial management reforms strategy has helped initiate a wide variety of reforms, which are beginning to bear fruit (IMF, 2015)." According to the FTE, the Philippines demonstrated advanced practices in seven and good in 16 of the 36 principles of the FTC (see Figure 1). The PEFA assessment undertaken by the World Bank in 2016 also highlighted that the area of transparency of public finances performs very well because of improvements in the comprehensive information included in the annual Budget, the quality of performance information, oversight of fiscal risks, and access to fiscal information (see Table 5).

Table 5.	Philippine Performance in the 2016 PEFA – Transparency of Public Finance
	Using old methodology to compare 2010 vs. 2016 Performance

	2012	2015	Performance Highlights
Total Number of A or B Scores: Per Indicator Per Dimension	3/6 6/10	5/6 9/10	Using the 2016 methodology, the Philippines also scores A or B in 5 of 6 indicators
PI-5. Classification of the budget	D	С	Improved due to adoption of UACS
PI-6. Comprehensiveness of information included in the budget documentation	В	A	Improved as seven of nine information benchmarks were fulfilled
PI-7. Extent of unreported government operations	А	А	Score sustained due to the limited extent of financial transactions excluded from reports
PI-8. Transparency of intergovernmental fiscal relations	В	А	Transfer of resources from national to LGUs transparent and rules-based
PI-9. Oversight of aggregate fiscal risks from other public sector entities	C+	В	Improved due to the monitoring of financial performance of GOCCs and LGUs
PI-10. Public access to key fiscal information	С	А	Improved due to several reforms to disclose all six listed types of information

Source: 2016 PEFA Assessment (draft as of May 25, 2016)

The Philippines achieved these new heights in budget transparency not by merely publishing all budget documents: more importantly, the government addressed fundamental policy and technical issues in making budget information more available and accessible to the citizens.

Making lump-sum funds more transparent through technology

To rationalize the opaque lump-sum funds, particularly the controversial Priority Development Assistance Fund (PDAF), the administration launched in 2011 the Electronic Transparency and Accountability Initiative for Lump-Sum Funds (eTAILS),¹⁵ an ICT-based system that digitized the processing of allotment releases (SAROs) from lump sum funds which was proposed in 2008 for external funding

from the Millennium Challenge Corporation. The system likewise automated the disclosure of these releases through a special portal on the DBM website (pdaf.dbm.gov.ph). The DBM pursued further improvements to the PDAF portal, for example, the system integrated social media tools to allow the citizens to report and submit photos or videos of PDAF-funded projects. This portal has been online despite

Empowering Citizens ⋅ Fiscal Transparency

the abolition of the PDAF in late 2013. In addition, the government had posted, though manually, releases from other lump-sum funds through the DBM website: the DepEd School Building Program (reports.dbm.gov.ph/sbp.php), the Internal Revenue Allotment of local government units (reports.dbm.gov.ph/ira.php), and the Calamity/NDRRM Fund and Quick Response Funds (www.dbm.gov.ph/?page_id=8427).

"Through the PDAF database, citizens could keep track of fund releases of legislators for each fiscal year. This information provides people with access to information to hold legislators accountable."

Celso Alejandro Estioco

DBM INFORMATION AND COMMUNICATIONS TECHNOLOGY SYSTEMS SERVICE

PFM reforms improved the quality of the Budget

The PFM reforms introduced since 2010 have made the Budget more comprehensive. Efforts to reduce lump-sum funds and Special Purpose Funds (SPFs) have enabled the government to present in detail the appropriations for programs, activities, and projects (see Budget Integrity and Accountability). Similarly, the Unified Accounts Code Structure (UACS) has allowed the categorization and coding of these particular budget items in a clear and organized manner (see Integrated PFM System). To clearly present the budgetary policies vis-á-vis the socio-economic goals, the government since 2014 has published the Budget Priorities Framework (BPF) that presents the fiscal strategy and expenditure priorities that should guide the formulation of the Proposed Budget. The improved implementation of the Medium-term Expenditure Framework (MTEF) (see pages Linking Planning and Budgeting) and other initiatives have enabled the presentation of medium-term estimates of the economic assumptions, revenues, expenditures, and debt in the BPF and the Proposed Budget (BESF).

Moreover, since 2012, the DBCC has published the annual Fiscal Risks Statement (FRS) that discusses economic, external, climate change, and other risks to government finances; as well as information on the sustainability of national government debts, including contingent liabilities. With the FRS¹6, the IMF-FTE had said that fiscal risks disclosure was "relatively strong in the Philippines compared to other countries (2015)." With the Performance-Informed Budgeting (PIB) in place, the link between budgeting and the intended results has been clearly shown, as the agencies'

performance indicators and targets are presented in the Budget (NEP and GAA) itself (see Linking Budgeting and Results). The Technical Notes to the Proposed Budget published by the DBM since 2014 provides comprehensive narrative explanations of how financial estimates link to achieving development goals and delivering services to the citizens.

"The Technical Notes, the People's Budget, and other new publications emphasize that it's not enough for the government to make technical budget data available. It's an equally-important task for the government to thoroughly explain the story behind the data, and to translate that story into forms to which citizens can easily relate."

Director Francis Y. Capistrano
DBM KNOWLEDGE MANAGEMENT AND
FISCAL TRANSPARENCY SERVICE

Budget reporting now established

The DBCC Mid-Year Report (MYR), which had been issued since 2013, discussed the government's economic and fiscal performance as of the first semester of the year; as well as the decisions of DBCC to modify economic, revenue, expenditure, and debt targets for the remainder of the year. The report likewise provided financial and non-financial information on the performance of major departments, programs, and projects. The DBCC also produced the YER since fiscal year 2012. This document essentially contained the same structure and information as the DBCC MYR, but with additional information on program-level performance and outlook for the following years. Related to this, Congress added a provision in the GAA since 2015 requiring the Executive to submit a Post Budget Status Report.¹⁷

The DBM also improved the timeliness and level of detail of the monthly Assessment of Disbursements; and produced new regular reports, through the DBM website, on the aggregate status of allotment releases, obligations, cash allocation releases, and their utilization. Because of these and other practices, the IMF rated the Philippines' fiscal reports as "relatively comprehensive, frequent and timely, with many good and advanced practices (2015)."





"It's very important to publish that [DBCC MYR and YER], not only for the benefit of DBM, the implementing agencies, or the oversight agencies. The most important there is to inform the public what happened to what has been approved by the Congress; because above all, the citizens should know where their taxes were spent."

Director Rolando U. Toledo

DBM FISCAL PLANNING AND REFORMS BUREAU

A clearer set of agency disclosure standards

Coinciding with the 2012 GAA, the government introduced the Transparency Seal: a visual element or other hyperlink that all the agencies should feature on their official websites, conspicuously as to lead users to access key budget information¹⁸ (see box). To incentivize compliance, the government made the Transparency Seal an eligibility requirement for the agencies for the grant of performance-based bonuses (see Compensation Reform). By end-2014, 98 percent¹⁹ of all NGAs (departments and other executive offices), SUCs, and GOCCs had complied with the Transparency Seal (see Table 6).

In addition, the government had included other public disclosure requirements in the provisions of the GAA. These included a requirement²⁰ for the agencies that implement infrastructure projects to post in their respective websites for each project the project title, detailed description, nature and location, detailed estimates in arriving at the Approved Budget for the Contract, and the winning contractor and detailed estimates of the bid as awarded. Moreover, the government had required the agencies to post bid notices and awards online through the Philippine Government Electronic Procurement System²¹ (see Procurement Reform), and had made such a requirement in granting performance-based bonuses.

Information Required by the Transparency Seal

All government agencies, including Constitutional offices, SUCs, GOCCs, and LGUs should maintain a transparency seal on their official websites, to contain their:

vi.

mandates and functions, officials with designations, and contact information;

approved budgets and corresponding targets;

budget realignments;

iii.

annual procurement plan, contracts awarded, and name of contractors;

major programs and projects and their targeted beneficiaries;

status of implementation of programs or projects, including evaluation reports;

physical and financial accountability reports required by COA and DBM; and annual reports on off-budget or retained income, expenditures, and balances.

Source: Section 99 of the General Provisions, 2016 GAA (R.A. No. 10717)

Table 6. Agency Compliance with the Transparency Seal

Type of Institution	FY 2012	FY 2013	FY 2014
Departments	22	23	23
Other Executive Offices	29	32	36
Constitutional Offices	2	4	5
GOCCs covered by DBM	10	13	14
SUCs	97	97	108
Total	160/184	169/189	186/190
Compliance Rate	87%	89%	98%

Empowering Citizens • Fiscal Transparency

Let citizens play around with the data

Aside from ensuring the availability and accessibility of budget information, the government sought to make this information available in open and machine-readable formats. The DBM began to publish the GAA, the NEP, and select tables of the BESF in open data formats in 2013. A task force of the DBM, the Office of the Presidential Spokesperson, and the Presidential Communications Development and Strategic Planning Office, with the support of the World Bank, developed the Open Data Philippines portal (data.gov.ph). The portal was launched in January 2014, featuring open data sets and visualizations of budget and procurement information, among others. The Open Data Task Force also developed data portals or special topics (see box). Similarly, the DBM uploaded Budget documents on its website in open data format.

Parallel to these, the Task Force pursued policy reforms to promote open data, such as the inclusion of a general provision in the GAA beginning 2015²⁴ that required all the agencies to publish their datasets in open formats and with open licenses.²⁵ It also conducted various outreach and capacity building activities—such as master classes, seminars, and hackathons²⁶—to promote the adoption and use of open data.

"We rolled-out outreach activities to demonstrate how civil society can leverage open data for civic causes. For example, we engaged CSOs on how they can use datasets from the DILG's Full Disclosure Policy Portal to check LGUs' performance."

Gabriel Baleos
OPEN DATA PHILIPPINES TASK FORCE

Specialized Open Data Portals

- Faith.gov.ph the government launched the Foreign Aid Transparency Hub in 2013 after Typhoon Yolanda for the disclosure of foreign aid pledges and actual receipts (cash and non-cash);
- Openbub.gov.ph a transparency and monitoring and evaluation portal for the Bottom-up Budgeting program;
- Extractive Industries Transparency Initiative (EITI) Contracts
 Dashboard the Task Force, DOF, and the EITI Philippines
 Multi-Stakeholder Group developed this dashboard (data. gov.ph/eiti) to catalogue mining and oil and gas contracts;
- Openroads.gov.ph a dedicated portal for the disclosure of road construction projects and financing, initially for the Tourism Road Infrastructure Program of DPWH and DOT, and Farm-to-Market Roads of DA.





The Budget in forms that citizens understand

The DBM published the People's Budget first in 2011, an annual publication that featured plain language and graphics-driven summaries of the budget policies and reforms, the macroeconomic assumptions and the fiscal program, the dimensions of the national expenditure program, and the priority programs and projects of the GAA, as well as the citizens' guides to the budget process. Since then the People's Budget had evolved from a summary of the Enacted Budget into a package of actions that bring budget information closer to the citizens. For one, the People's Proposed Budget was introduced to summarize the Proposed Budget beginning fiscal year 2013. The DBM also translated the

publications into Tagalog and Cebuano; released audio-visual presentations (AVPs); and produced flyers, infographics, newspaper advertisements, and other materials to reach more audiences physically and via social media.²⁷ Moreover, to solicit stakeholder inputs and feedback on the publications, the DBM since 2013 had conducted research activities, such as targeted interviews, focus-group discussions, and readership surveys.

"[The People's Budget] is one of the best ways of making budget information understandable to citizens... Even [a senator] would love the graphical illustrations."

from a respondent of a People's Budget readership survey

CHALLENGES AND NEXT STEPS

Can Citizens Now Use Budget Information to Hold Government Accountable?

"As we give citizens access to information, we give them recognition that they have a stake in government concerns: that they have the right to know, to understand, to be heard, to participate, and to help make government more efficient and effective.

So far, we have opened up our government to a great extent and we have been recognized locally and internationally for so doing. We should not backslide. We should do more, because this is how we show our people that the government can be trusted."

Undersecretary Janet B. Abuel
DBM COMPTROLLER GENERAL GROUP



The bold reforms in PFM that brought the country's fiscal transparency policies and practices closer to international best practices had helped improve corruption perceptions, investor readiness, and public trust. Any reversal in fiscal transparency policies or backsliding from new practices²⁸ would not only embarrass the Philippines internationally, but also impede progress in other PFM reform areas, such as improving the government's ability to manage the performance of the agencies (see Fast and Efficient Budget Execution), and enabling a meaningful and evidence-based citizens' participation (see Citizens' Participation in the Budget Process).

In the future, the Philippines may be able to join the group of countries with "extensive" fiscal transparency in the OBI. To do so, the government must improve its capacity to produce useful fiscal information and make these accessible to the citizens (see Table 8). Furthermore, the government must address the lack of permanent enabling laws for fiscal disclosures and access to information; the delays in implementing ICT solutions that enable transparency; and the capacity of the CSOs and other stakeholders to use budget information.

Empowering Citizens • Fiscal Transparency

Table 8.	Possibilities for I	mproving the PH'	H's OBI Score			
	OBI Score		Performance Highlights			
	2015 Actual	2017 Target				
Pre-Budget Statement	61	89-100	Improve presentation of revenue, expenditures, and debt estimates (including medium-term).			
Executive Budget Proposal	64	70-77	Present expenditures according to international standards, with medium-term estimates, and allocations and targets for all programs; and highly technical information e.g., contingent liabilities.			
Enacted Budget	45	78-95	Present expenditures by classification, revenue, and debt (publish key BESF tables based on GAA).			
In-Year Reports	74	74-93	Improve timeliness and, as much as possible, present more detailed expenditures.			
Mid-Year Review	63	70-78	Improve timeliness and provide details of revenues, debt, and expenditures according to Budget classifications, by entity, by program, and include actual performance.			
Year-End Report	64	69-76	Improve timeliness and provide details of revenues, debt, and expenditures according to Budget classifications, by entity, by program, and include actual performance.			
Audit Report	67	67-72	Improve this by publicly reporting actions of the Executive to address audit findings.			
Citizen's Budget	67	75-100	Ensure timeliness, produce throughout the budget cycle (i.e., produce a People's Budget against IYR/MYR/YER, and against Audit Report), and improve citizen feedback mechanisms.			

Describilities Continues describe DUIS ONLO

Source: Estimates of the DBM Fiscal Transparency Working Group

Note: The 2017 OBS will likely cover budget documents produced from 2015 to the first half of 2016.

Information gaps in the budget now more sophisticated

To address the remaining gaps in the comprehensiveness of Budget documentation, the DBCC and its memberagencies must improve their capacity to inventory, monitor, analyze, and disclose sophisticated PFM information: financial and non-financial assets; contingent liabilities and sustainability of government obligations over the long-term; tax expenditures, including incentives to investors; and the overall public sector financial position. Steps had been taken to address these gaps, particularly the efforts of the DOF-BTr to improve its ability to manage contingent liabilities, debt sustainability, and overall fiscal risks; and the consolidation of budget preparation reforms through the Two-Tier Budgeting Approach (see Linking Planning and Budgeting).

The capacity of the agencies to produce highly technical fiscal information—from accurate future forecasts of each program's cost, to fleshing out expenditures into detail—should be improved. Moreover, the Program Expenditure Classification (PREXC), where all programs will have performance targets (see Linking Budgeting and Results), must require not only the improved technical capacity of the DBM and the agencies but also the support and capacity of Congress and the citizens. Finally, the passage of the Public Financial Accountability Act (see Proposed Philippine Public Financial Accountability Act) and the Freedom of Information Act would provide a permanent mandate to the country's new fiscal transparency practices.

Reports need more detail on finances and performance

The DBCC MYR and YER should be sustained and made more comprehensive by presenting information on the financial and non-financial performance of all the agencies and all their programs according to the same classifications in the Budget. By doing so, data and information will be comparable, which will make validation for budget integrity easier and deepen the public's understanding of such information. Therefore, the agencies should have the capacity to prepare the required accountability reports accurately and submit these on time, and the very structure of the Budget to facilitate reporting must be also considered (see Budget Integrity and Accountability). Certainly, timely and accurate submission, consolidation, and reporting should be in place, with the help of ICT tools that should eventually automate these processes (see Integrated PFM System).

Moreover, the DBM should put in place specific functions that focus on financial accounts consolidation and reporting as well as enforcement of monitoring and evaluation standards. Steps had been taken to address these gaps, such as harmonizing accountability reports and sustaining the implementation of the UACS (see Integrated PFM System); installing technology-based solutions toward a full-scale GIFMIS which is a work in progress;³⁰ and initial set-up of the Office of the Comptroller General (OCG) as well as the Performance Monitoring and Evaluation Bureau in the DBM (see DBM's Institutional Strengthening Efforts).

Build capacity to meet citizens' demand for information

To deliver easy-to-understand and useful fiscal information to the citizens, the DBM needs to build a new set of competencies: translating highly technical information into "plain language" explanations and creative graphics; packaging data into open formats; addressing the citizens' request for information; and even pushing out information through social media. However, these stakeholder-centric functions are currently performed by ad-hoc units.

The DBM must also systematize the monitoring of agencies' compliance with the Transparency Seal and other mandatory disclosure requirements, and assign permanent offices to perform this function. Moving forward the DBM must prepare for its compliance with the Freedom of Information bill before its eventual enactment—by improving information, records, and knowledge management practices. To meet the increased

demand from citizens for accessible and useful information, the DBM has begun to address organizational and systems gaps, particularly the adoption of a Quality Management System and the recent creation of the Knowledge Management and Fiscal Transparency Service (see DBM's Institutional Strengthening Efforts).

"Although budget transparency across the world has improved incrementally over the last ten years, many countries that have increased their budget disclosures are still only providing limited amounts of budget information to their citizens. In contrast, the Philippines is one of only a handful of countries to break the barrier and move into the select group that disclose sufficient levels of budget information. It also complements advances in transparency with improvements in public participation in budgeting. The challenge now for the Philippines is to maintain consistency and not regress in its practices.

As the global fiscal environment gets tighter, the Philippines faces a challenge of improving the effectiveness and efficiency of every peso spent. This challenge is more effectively combated when supported by good quality data and information. This also means tapping into citizens, legislators, and others outside the executive who may be able to make suggestions and contribute information that can lead to more effective budget implementation. Ultimately, robust societies occur when there is a very strong bond of trust between citizens and the government."

Executive Director Warren Krafchik
INTERNATIONAL BUDGET PARTNERSHIP



NOTES

- ¹ The High-Level Principles were adopted by the United Nations General Assembly in 2012. GIFT is "a multi-stakeholder action network working to advance and institutionalize global norms and significant, continuous improvements on fiscal transparency, participation, and accountability in countries around the world (GIFT, 2014)." Convened in 2011, GIFT is composed of stewards from government (including the Philippines through the DBM) and international donor organizations, nongovernment organizations, and professional associations.
- ² Countries with OBI scores below 60 have "inadequate" transparency; while those with "adequate" transparency have scores of 61 and higher. In 2010, 84 of the 104 countries surveyed (81 percent) fall under this category.
- ³ Most notably, the enactment of the procurement law (see Procurement Reform), the establishment of internal control rules (see Internal Control), and the introduction of a new volume of the Proposed Budget that presents agencies' performance targets (see Linking Budgeting and Results)
- ⁴ Until 2001, the government had been producing the Budget of Expenditures and Sources of Financing (BESF) as a technical narrative discussion of the proposed budget and prior years' performance. The "BESF tables" as it is known today is actually a volume of tables that supported this erstwhile "BESF text."
- ⁵ This unpublished document, produced by DBCC through DBM in 2009 and updated in 2010, discusses the recommended medium-term fiscal framework and expenditure policies for the preparation of the upcoming fiscal year's Budget. The OBS did not consider the National Budget Call as adequate enough to be considered as a pre-budget statement because it generally focuses on establishing guidelines and procedures for the budget preparation process. The "Budget Call 2," which presents fiscal targets and agency budget ceilings, had often been released late and did not contain sufficient information to meet OBS' minimum standards.
- ⁶ The Book of Outputs, a product of the implementation of the Organizational Performance Indicator Framework (see Linking Budgeting and Results), contains the performance targets of agencies at the level of outputs. The Book of Outputs was first introduced in 2007 covering a limited set of agencies.
- ⁷ This document, produced by the BSP-Investor Relations Office (IRO), are actually slide presentations used during the economic briefings that it held.
- 8 PI-5 on Classification of the Budget, with a score of "D," citing that "the execution and reporting system" used for reporting actual outturns in the BESF and the AFR "does not use the budget classification (WB, 2010)".
- ⁹ An earlier edition of the mid-year review, also produced by the BSP-IRO, lacked sufficient information especially the disclosure of deviations against program and midstream changes to the program.
- These gaps led to a low score of "C" on the PEFA Indicator on Public Access to Budget Documentation (PI-10).
- ¹¹ Since the first FOI Bill was filed in Congress, according to the Center for Media Freedom and Responsibility. Retrieved from https://cmfr-phil.org/freedom-of-information/
- The DBM published a Budget in Brief in 2008 and 2010; an edition for fiscal year 2009 was not published, thus the "zero" score for the Citizens' Budget in the 2010 OBS.
- The government failed to publish anew the pre-budget statement and mid-year review; it published the Book of Outputs (part of the Proposed Budget) and the 2011 edition of the People's Budget (Citizens' Budget) too late; and the document that used to be considered as the year-end report (i.e. the presentations published by BSP-IRO) did not anymore meet OBI's minimum standards.
- ¹⁴ See note no. 2. The Philippines is tied at 21st to 23rd place with Poland and Portugal; ranks fourth in Asia after Russia, Georgia, and South Korea; and ranks first in Southeast Asia, overtaking Indonesia.
- 15 The disclosure of releases from PDAF and other lump sum SPFs had begun in the previous administration, though not in an automated manner. Moreover, eTAILS takes off from DBM's attempts to develop an

- "e-lump sum fund" system during the previous administration.
- ¹⁶ Aside from the FRS, the BESF and Technical Notes now contain presentations of estimates of the sensitivity of the Budget to changes in macroeconomic assumptions.
- ¹⁷ General Provisions Section 100 of the 2016 GAA require the DBM to prepare such report on the summary of the performance of the government, to be submitted to Congress and posted on the DBM website.
- ¹⁸ It is notable that the 2011 GAA already contained a general provision (Section 97) which required all agencies to post on their respective websites a set of information similar to those required by the Transparency Seal.
- ¹⁹ The figures reflected here represent the compliance of participating agencies in the PBIS.
- ²⁰ General Provisions Section 90 of the 2014 GAA, Section 97 of the 2015 GAA, and Section 98 of the 2016 GAA.
- ²¹ General Provisions Section 19 of the 2016 GAA mandates that the System "shall be the primary source and repository of information on government procurement."
- ²² These include XLS, XLSX, CSV, HTML, and other electronic formats that are machine readable and could generally be processed by users through Microsoft Excel and other similar programs. Some PDF files could also be open and machine-readable depending on their formatting (e.g. those which are not image-based).
- ²³ JMC No. 2014-1, issued on 22 January 2014, spelled out the roles and responsibilities of the Open Data Philippines Task Force and its Project Management Office. It also required agencies to designate their respective Open Data Champions and to submit lists of datasets which they propose to publish in open format.
- ²⁴ General Provisions Section 27 of the 2016 GAA requires all national government agencies to "adopt a policy of openness for all datasets created, collected, processed, disseminated, or disposed through the use of public funds to the extent permitted by applicable laws..." The 2015 version of such provision (Section 24) mandated the Open Data Task Force to issue guidelines to implement this section.
- ²⁵ These include Open Database License, Creative Commons, and other "copyleft" licenses that enable users to freely manipulate, re-use, and share data sets as well as use these to develop applications without prior approval of the data producer as long as the latter is acknowledge. This is in contrast to "closed" licenses or "copyrights" which prohibit users from doing so without seeking permission from the data producer.
- ²⁶ In hackathons, developers and other professionals compete to develop technology applications using the data sets provided by the host. After an initial #KabantayNgBayan hackaton held in 2013 and featuring newly-published open data sets of the GAA, NEP, and select BESF tables, the Open Data Philippines Task Force held subsequent hackathons using specialized data such as climate expenditures and procurement information.
- ²⁷ The DBM also launched *BudgetNgBayan.com* in 2012, is essentially an online and interactive version of the annual People's Budget, although the site had been inactive since 2014.
- ²⁸ In the 2015 OBS, some countries suffered huge declines in their OBI scores. India's score, for instance, declined from 68 in 2012 to 46 in 2016 simply because it published the MYR and YER too late for the 2015 OBS research round: a temporary setback, as the government in subsequent years published the same documents on time.
- ²⁹ Countries with scores of 81 to 100 are rated with "extensive" transparency, Only five countries met this in the 2015 OBI: New Zealand (88), Sweden (87), South Africa (86), Norway (84), and the United States (81).
- The government is currently building the BTMS, a core component of

INSIGHT FROM A DBM JUNIOR LEADER

Transparency (and Less Overtime) via GAARD

ave you ever given up your break time just to finish your work? I have, and perhaps most of you can relate to this.

I started my stint at the DBM in March 2010 as budget and management analyst, assigned at the Budget Technical Bureau, in the Budget Execution Division. My task included the preparation and analysis of various reports pertaining to the expenditure program and the allotment releases. My very first assignment was the reporting and monitoring of manually prepared SAROs, which included their numbering, recording in the Budget Technical Service (BTS) logbook, and encoding in the BTS internal database system.

I recalled one time during my first weeks, in which I spent my lunch break to number these manually prepared SAROs. As I used a typewriter, I was noisily typing away these numbers. I eagerly continued to work, finished it, and felt a relief knowing that if my boss followed it up, I was done. However, I was completely oblivious that most of my colleagues were taking their "siesta" while I was creating so much noise working. I was not the only one actually sacrificing the lunch break, they did, too, because they were unable to rest since the noise I created bothered them. I also remember one occasion when my colleagues and I worked overnight to finish numbering a large volume of the manually prepared SAROs—packaging, sorting and barcoding—at three o'clock in the morning.

Manually prepared SAROs were not only ones we would prepare in the allotment releases report. We also generated the SARO listing from various DBM IT systems, i.e., eBudget system, Foreign-Assisted Projects (FAPs) Database system, Electronic Transparency and Accountability Initiative for Lump-sum Funds (eTAILs) system, the details of which we would record and consolidate. These multiple tasks made the processing and reporting of allotments complex and extensive. However, the eTAILs system, where allotment releases for PDAF were processed and generated, could no longer be used starting in 2014 because, as we all know, the PDAF was declared unconstitutional by the Supreme Court.

By Mary Joyce A. Marasigan¹

In 2015, manually prepared SAROs have been eliminated as well as the FAPs Database system; the e-Budget system was the only one used in processing fund releases for easy and efficient budget operation. To prevent the reproduction of the release documents and the creation of fake SAROs, a policy was created: only one copy must be printed using the security paper and upon approval, one copy is reproduced as the receiving document to the recipient agencies.

My working hours before were oftentimes extended. We would usually render overtime due to the lengthy and detailed process of releasing allotments to the department and the agencies. However, in 2014, the DBM implemented the GAARD, a new reform that would allow the agencies to obligate funds early on. This new regime brought about greater efficiency in budget implementation, thereby improving fiscal transparency and accountability in the government's expenditure program. It practically eliminated the opportunity to create fake Special Allotment Release Orders (SAROs).

The GAARD required the regular posting of monthly allotment releases in the DBM website as part of transparency seal. Also posted are the budgetary documents, i.e., GAA, NEP, BESF, etc. Because of the GAARD, the country obtained the highest rank among the ASEAN countries in good governance and transparency. This success is not only credited to the DBM employees, but also to all stakeholders who were directly and indirectly involved in the success of the budget execution. As public servant, I realized that working in the government is not easy because it demands time and effort, hard work, commitment, and dedication.


This reform should be sustained for faster and efficient budget execution. The agencies should ensure the timely implementation of their programs and projects through early procurement and timely service delivery. To the next policymakers and leaders, they should be transparent and accountable to be an effective and efficient implementer of the public expenditure.

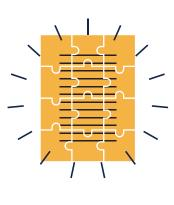
¹ As of this publication, Marasigan is Budget and Management Specialist II of the Budget Technical Bureau, formerly known as the Budget Technical Service.

Empowering Citizens • Fiscal Transparency

HOW WE OPENED UP THE BUDGET CYCLE TO THE PEOPLE

Fiscal transparency enables better management of public resources and better government performance. The Philippines adhered to best practices in fiscal transparency by publishing these eight essential budget documents regularly. Moreover, the government leveraged technology to improve the availability and accessibility of budget information to the public.

















1 Rudgat Priorit

Budget Priorities Framework

This defines estimated revenues, expenditures, and debt based on assumed economic conditions, and also discusses the priority programs and provinces that agencies' proposed budgets must reflect.

2 Propose

Proposed National Budget

This is composed of the Budget of Expenditures and Sources of Financing, the National Expenditure Program, and other supporting documents. Through major reforms, the Proposed Budget now includes detailed programs and projects, performance indicators and targets, and narrative explanations of proposed policies.

3

General Appropriations Act (GAA)

The GAA or Enacted Budget is the Budget approved by Congress and signed into law by the President.

4

In-Year Reports

These monthly and quarterly reports published by DBM and DOF track government's actual revenues, expenditures, and debt management.

Agencies also prepare and publish regular budget and financial accountability reports (BFARs).

- Regular online disclosure of:
- DOF-BTr: Cash Operations Reports, Debt Statistics, etc.
- DBM: Allotment Releases,
 Status of Obligations,
 Cash Allocations Releases,
 Disbursements
- Disclosure by agencies of Budgets, key programs, and BFARs via Transparency Seals

5

DBCC Mid-Year Report

It summarizes the government's economic and fiscal performance, along with the status of major programs and projects, as of the first semester of the year. It also explains differences between actual performance and targets, and discusses target adjustments, if any, for the rest of the year.

6

DBCC Year-End Report

This provides a complete review of the government's actual economic and fiscal performance and indicators. The performance of major programs and projects are also reported. Here, the actual outturns are reported against the original program set by the National Budget.

7

COA Annual Audit Reports

The COA publishes the annual financial report, annual audit reports, special audit reports, and others to evaluate the integrity and completeness of the financial accounts of the national government, individual agencies, LGUs, and GOCCs.

8

People's Budget

Composed of publications and varied multimedia products, the People's Budget translates technical information on the Budget into plain language and creative graphics. The People's Budget is ideally published throughout all four phases of the budget cycle.

Technology for Transparency

The government leverages ICT tools and social media to produce and disseminate budget information to the public. Technology-driven transparency initiatives include a) the Open Data project; b) the Transparency Seal; c) online disclosure of releases from the erstwhile pork barrel fund; and d) online publishing of the eight budget documents and other budget reports.

BUDGET INTEGRITY AND ACCOUNTABILITY

How the Government Strengthened the Ecosystem of Accountability in PFM

IN A NUTSHELL

- Accountability requires the Executive to implement the enacted Budget faithfully; and that Congress, the COA, and the citizens are able to scrutinize how public funds are spent.
- In the past, weaknesses in the country's PFM system made it difficult to examine how the Budget was implemented and opened avenues for the "pillage" of public funds:
- Special Purpose Funds (SPFs), Special Accounts in the General Fund (SAGFs), and Off-Budget Accounts (OBAs)
- Frequent re-enactment of the Budget and the loose definition of savings
- Fragmented reporting formats and systems of the oversight agencies
- Weak oversight, particularly the weak capacity of Congress
- From 2010 to 2016, the government has built safeguards to ensure the integrity of the Budget and strengthen accountability over the use of public funds:
- Reduced lump sum SPFs and rationalized the use of SAGFs and OBAs
- Ended Budget re-enactments by approving the GAA on time for six consecutive years
- Unified the reporting requirements imposed by the oversight agencies (COA and DBM)
- Improved the reporting of the status of Budget implementation
- Moving forward, the government should further improve budget integrity and strengthen the ability of Congress and the COA to exercise their oversight on the Budget:
- Address the complexity of the Budget structure
- Limit the leeway of the Executive in adjusting spending during budget execution
- Improve the capacity of the agencies to produce accurate and timely budget reports
- Pass a PFM law, among others, to define Congress' role in scrutinizing reports



Budget integrity means public funds are spent properly and according to the interests of the citizens.¹ Thus, Budgets must be credible: actual spending must be consistent with the approved Budget (PEFA, 2011). Likewise, the information contained in fiscal and financial reports must be reliable: accurate, consistent, readily comparable with the Budget, and independently validated (IMF, 2015). In other words, public spending must be faithful to the Budget as approved by Congress and truthful to the citizens.²

Timely, accurate, and consistent accounts of how public funds are spent vis-à-vis the approved Budget enable government managers to ensure that such funds are spent according to the Budget, address deviations in actual performance against the Budget, and assure citizens that their taxes are spent properly. Budget integrity thus enables accountability: oversight institutions—the COA and Congress—and the citizens are able to hold public institutions accountable in properly and effectively use public funds. Such "ecosystem of accountability" (IBP, 2015) establishes the foundation for efficient and effective public financial management, thereby promoting greater public trust in the PFM system and in the government in general.

SITUATION BEFORE 2010

Breakdown of Integrity and Accountability

Abuses in the use of public funds in the past are more fundamentally rooted in weaknesses in the Philippine budget system. These weaknesses were exploited in the previous administration to "pillage" public funds: in particular, the so-called pork barrel fund and other lump sum funds; the Malampaya Fund, a Special Account in the General Fund (SAGF) that sits outside the Budget enacted annually by Congress; and the frequent Budget re-enactments that were open to discretion and abuse (Abad, 2014).

The political set-up in which the President is vested by the Constitution with vast powers and discretion in the implementation of the Budget was in part the root of these vulnerabilities (Boncodin, as cited in Abad, 2014). The inability of Congress to exercise a strong oversight function also contributed to these susceptibilities. As found by the PEFA and other independent assessments of the country's PFM, these issues weakened the accountability of the budget process.

Discretionary Funds in the Budget and Off-Budget

The Special Purpose Funds (SPFs) are items included in the Budget but not yet allocated to the specific recipient-agencies during the budget preparation; these funds are released during budget execution. Certain SPFs are lump sum in nature,³ such as the Calamity Fund, because the specific activities or projects had not yet been identified during budget preparation. The lump-sum SPFs⁴ had tended to be opaque, even as rules govern their use as indicated by the special provisions for each SPF, as well as stall budget execution. Moreover, the SPFs had been presented outside the agencies' regular appropriations in the Budget and transferred to the implementing agencies during budget execution. This procedure "result[ed] in higher levels of obligations than the original departmental appropriations" and made comparisons between the agencies' approved budgets and their actual expenditures difficult (WB, 2010). The use of certain SPFs had led to abuses, such as the PDAF, which allowed corrupt practices and violated constitutional delineations between the Executive and the Legislature.

A particular type of SPF—the Unprogrammed Fund—provides the Executive with the flexibility to use additional resources when needed; but had been subject to criticism as well. Such "standby" appropriations are enacted as part of the GAA, but could only be utilized if the government incurs "windfall revenues:" collections in excess of targets, new revenue sources not originally part of the estimates used in crafting the Budget, newly approved loans for foreign-assisted projects, and savings from programmed appropriations. The conditions for its use "[we]re not followed strictly, resulting in abuse (Boncodin, as cited in HDN, 2009)."

Budget accounts that are "extra-budgetary," e.g., the Off-Budget Accounts (OBAs)⁵ and the Special Accounts in the General Fund⁶, had made accounting and reporting of government expenditures more complex. The collection of and use of funds from the OBAs and the SAGFs are not approved by Congress through the annual Budget; instead, they are authorized by existing laws.

Empowering Citizens • Budget Integrity and Accountability • Empowering Citizens

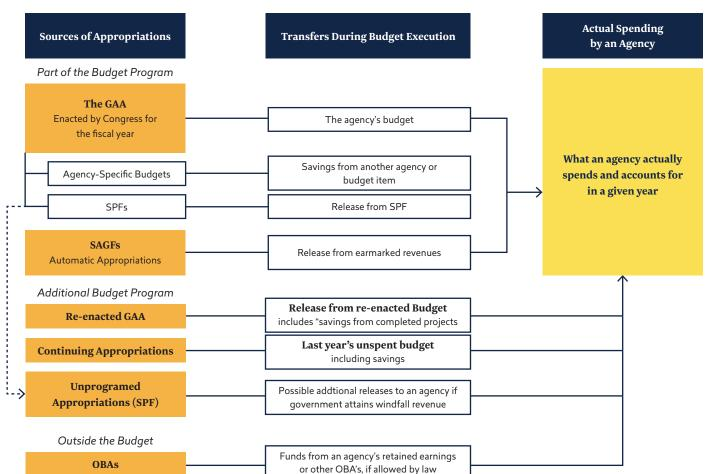
Budget Integrity and Accountability

These two types of funds are characteristic of lump-sum funds because the Executive, as authorized by existing laws, determines the specific programs and projects on which these funds are spent. These characteristics may have allowed grand-scale abuses in the past. For example, the Malampaya Fund, an SAGF intended only for energy development programs and projects, was spent instead on "priority development" projects. Certain releases from the Malampaya Fund,⁷ an SAGF intended only for energy development programs and projects, was spent instead on "priority development" projects.⁸ Certain releases from the Malampaya Fund during the past administration "opened up an arena for Napoles-type fake NGOs," as discovered by a special audit conducted by the COA in 2013 (Abad, 2014). As to the OBAs, the PEFA found that "reporting on the activities of these revolving funds is poor (WB, 2010)."

Loopholes in the Use of Flexibilities

Under the Constitution, budget re-enactment is a fail-safe mechanism that allows the government to continue to operate despite the failure of Congress to pass a Budget on time. However, budget re-enactment "strengthens the President's control over allocations, owing to larger savings that can be disbursed at his or her discretion" (HDN, 2009). During the past administration, Congress failed to enact the Budgets on time. In three fiscal years—2001, 2004, and 2006—the previous year's Budget was re-enacted in full; while in other years, the previous GAA was partially re-enacted until a new one was passed. Because of the lack of clear rules on how re-enactment must be undertaken, the previous administration re-allocated "savings" from completed projects or non-recurring budget items to new programs and projects. From 2001 to 2009, an estimated 23 percent of the P2.462 trillion from re-enacted budgets during the period could have been released under the full discretion of the former President (Abad, 2014). Budget re-enactment also convolutes the accounting of expenditures: "so long as the recurrent pattern of delayed or non-approval of the GAA continues, however, [the] accurate accounting of the 'original' budget will continue to be difficult (WB, 2010)."





The use of savings is a flexibility given by the Constitution to the President and other constitutional offices⁹ to manage budget execution. However, this power to use savings from an item of appropriation to augment other budget items had constrained budget integrity and accountability. Boncodin (as cited in Abad, 2014) had said that such power had been "commonly subject to abuse" by "forcing" savings to fund personnel benefits as well as expenditures that were unrelated to any existing item of appropriations. Additionally, how savings were to be determined was unclear: the Human Development Network (HDN, 2009) said that unused or unreleased appropriations had been converted to "savings" which, in turn, were used to fund items not originally in the enacted Budget. Moreover, the limited monitoring and reporting of the budget execution had made it difficult to determine the extent of budgetary adjustments during the year (WB, 2010). The power to use savings likewise provided that "[t]he executive has no need to return to the Congress to secure supplemental appropriations... [t]his further limits the possibility of public scrutiny of budget execution and re-allocation (WB, 2010)."

The PEFA assessment (WB, 2010) flagged another peculiarity in the Philippines' budgeting system: the continuing appropriations. Budget items for Maintenance and Other Operating Expenditures (MOOE) and Capital Outlays (CO) had a two-year validity. With frequent delays in the implementation of programs and projects, this period of validity gave the government elbowroom to utilize the appropriation in the following year without seeking new authority from Congress. However, in the succeeding fiscal year, "neither the government nor Congress ha[d] consolidated data on the continuing appropriations" as "these [we]re only reported as 'actuals' on an ex post basis (WB, 2010)."

Fragmented Reporting of Expenditures

The COA and the Executive had used differing accounting classification systems during budget formulation and execution. The use of these disparate account code systems had made it difficult to track and account for the use of funds against the enacted Budget (WB, 2010). Likewise, the accountability reports that the COA and the DBM require the implementing agencies to submit had been disparate. These reporting requirements entailed different formats as well as separate submissions to the two agencies. The compliance of the agencies with reportorial requirements had been burdened due to these inconsistencies, as well as by the lack of an electronic system through which the reports could be submitted. Moreover, the accountability reports required by the DBM were not consolidated into regular, whole-of-government reports (WB, 2010).

Weak Oversight

The aforementioned issues had compromised the ability of Congress and the COA to hold the Executive accountable in the use of public funds. Moreover, the extent of oversight by Congress was rated as "moderate" by the 2010 OBS (IBP, 2010) because of its limited internal capacity and lack of mechanisms to regularly and independently scrutinize audit reports, among others. The same survey also rated the COA's strength as "moderate" due to its limited resources to conduct audits and the gaps in its audit reports, among others. In addition, the PEFA assessment (WB, 2010) flagged the COA's dual mandate as "an independent, external audit body and an agency in charge of setting the government's accounting standards and rules," which deviates from the international standard of separating accounting and audit functions.



Empowering Citizens • Budget Integrity and Accountability • Empowering Citizens

Table 1.

KEY REFORM INITIATIVES AND ACCOMPLISHMENTS

The Groundwork to Restore Budget Integrity and Accountability

"With greater budget integrity, faster spending does not only accelerate growth per se, but also ensures that agencies implement programs and projects efficiently and with greater accountability for the outcomes."

President Benigno S. Aquino IIIPresident's Budget Message 2011

The Aquino administration had implemented key reforms consistent with the PFM Reform Roadmap, including fundamental changes in the structure of the Budget and the process of implementation and reporting. These key reforms aimed to ensure proper accounting for each peso spent according to the approved appropriations to deter corruption and abuse, as well as ensure that public funds deliver their intended results.

Thus, strengthening budget integrity and accountability accompanied the reforms, which at the same time complemented the efforts in enabling faster budget execution (see Fast and Efficient Budget Execution), integrating PFM systems (see Integrated PFM), and enhancing fiscal transparency (see Fiscal Transparency). Moreover, the improved information contained in the Budget, revised accounting and reporting standards, and the new government-wide reports enabled the COA, Congress, and the public to scrutinize how public funds were spent. With these reforms underway, the following specific reforms had laid the foundation for stronger budget integrity and accountability.

Reduction of SPFs

The SPFs had been reduced from 13 in 2010 to six in 2016. The items under Allocations to LGUs (ALGUs) had been reduced from nine to five in the same period (see Table 1). Only the National Disaster Risk Reduction and Management (NDRRM) Fund (formerly Calamity Fund), the Contingent Fund, and ALGUs (particularly the special shares) remained as lump sums, as their particular uses could not be determined reasonably during budget formulation. Other SPFs were disaggregated or had been transferred to the respective line agency implementers, such as key items under the Miscellaneous Personnel Benefits Fund and the Pension and Gratuity Fund; and the totality of the AFP Modernization Program Fund, the International Commitments Fund, the E-Government Fund, and the DepEd-School Building Program Fund. Likewise, the PDAF was abolished by the Executive and rendered unconstitutional by the Supreme Court (see End of PDAF). By fleshing out lump-sum funds in detail and by transferring key SPFs to the budgets of the agencies (see table), the government had eased the budget execution process (see Faster and Efficient Budget Execution).

Similarly, the government had rationalized the Unprogrammed Fund, first, by reducing it from P118.9 billion

in 2010 to only P67.5 billion in 2016. Second, savings from programmed appropriations under the GAA cannot be used any longer to support unprogrammed appropriations.¹² Third, after the Supreme Court's decision on the DAP (see Aftermath of DAP) as well as the recommendations of the IMF's FTE in 2015 (See Fiscal Transparency), revenue collections in excess of target that may be used to fund unprogrammed appropriations had been limited to "any one of the identified non-tax revenue sources."¹³

Rationalized OBAs and SAGFs

Even as these funds were characteristic of lump-sum funds, the government endeavored to rationalize their use and make them more transparent. The Malampaya Fund, for example, was utilized to support programs and projects related to energy development. The P15.3 billion in releases from this fund supported the Sitio Electrification and Barangay Line Enhancement Programs, as well as the purchase of defense equipment to strengthen the security of the Malampaya Natural Gas Project (Abad, 2014). In 2013, the government likewise has started to practice disclosing revenue, utilization, and balances from OBAs as part of the Proposed Budget, and improved the presentation of SAGFs and other earmarked revenues in the Budget documents.¹⁴

SPFs in the 2010 GAA and 2016 GAA

2010	2016	Notes
Budgetary Support to Government Corporations	Budgetary Support to Government Corporations	Fleshed out and with performance indicators
2. Allocations to Local Government Units (ALGUs): • Special Shares of LGUs in the Proceeds of National Taxes • Bgy Officials Death Benefits Fund • Financial Subsidy to Local Government Units (FSLGU) • Kalayaan Barangay Program Fund • Kilos Asenso Support Fund • Metropolitan Manila Development Authority (MMDA) • Municipal Development Fund (MDF) • Pasig River Rehabilitation Commission (PRRC) • Premium Subsidy to Indigents	 2. (ALGUs): MMDA Special Shares of LGUs in the Proceeds of National Taxes Bgy. Officials Death Benefits Fund Local Government Support Fund (LGSF) Special Shares of LGUs in the Proceeds of Fire Code Fees 	Sub-funds rationalized: • Kalayaan Barangay Program Fund and Kilos Asenso Support Fund scrapped after ZBB • MDF now under the DOF's budget • Premium Subsidy to Indigents now under the DOH's budget • PRRC now categorized under Other Executive Offices • FSLGU/LGSF rationalized for rules-based mechanisms, e.g., BUB and KALSADA • Special Shares of LGUs in the Proceeds of Fire Code Fees, pursuant to R.A. No. 9514
3. AFP Modernization Program		Now under the DND-AFP budget
4. Calamity Fund	3. National Disaster Risk and Reduction Management Fund	Lump sum; includes funds for Yolanda rehabilitation
5. Contingent Fund	4. Contingent Fund	Lump sum in nature
6. Department of Education – School Building Program		Now under the DepEd's budget
7. E-Government Fund		Now under the budgets of the relevant agencie:
8. General Fund Adjustments		Scrapped in 2011
9. International Commitments Fund		Now under the DFA's budget
10. Miscellaneous Personnel Benefits Fund (MPBF)	5. MPBF	Significant part (e.g., funds for creation of new positions) under the agencies' budgets
11. National Unification Fund		Scrapped in 2011; peace-building programs and projects (PAMANA) appropriated under the agencies' budgets
12. Pension and Gratuity Fund (PGF)	6. PGF	Significant part lodged under the agencies' budgets
13. Priority Development Assistance Fund		Abolished in 2013

Note: The list excludes automatically appropriated SPFs, such as Debt Service-Interest Payments, Net Lending, Tax Expenditure Fund, and ALGU-Internal Revenue Allotment. Source: 2010 and 2016 GAA.

Empowering Citizens • Budget Integrity and Accountability • Empowering Citizens

"With the availability of information on the magnitude of SAGFs, we can evaluate agencies' budget proposals more realistically and consider their respective absorptive capacities for both annually appropriated and automatically appropriated funds. Also, the policy to disclose OBAs in the BESF supports the DBM's open budget initiatives. Such information gives our stakeholders a more holistic view of the funds being used by the agencies."

Director Amanella ArevaloBUDGET TECHNICAL BUREAU

An End to Budget Re-Enactment

With the support of Congress, the administration ended the Budget re-enactments of the past. The Budget had been enacted on time for five fiscal years in a row, beginning with the 2011 GAA, the longest so far, post-EDSA. The end to Budget re-enactments had not only "closed a key means for unbridled presidential discretion (Abad, 2014)" but had ensured likewise their timely implementation. Henceforth, the administration had adopted a new budget preparation calendar, which started with the Budget Call in January and not in April, as was the past practice. As a result, the President had been able to submit consistently the proposed Budget to Congress one working day after delivering the State of the Nation Address (SONA) and not at the close of the constitutional deadline of 30 days after the SONA (see Table 2). The new budget calendar had also given Congress more time to scrutinize and approve the Budget bill.

Table 2. Timeliness of Budget Legislation

Fiscal Year	Issuance of Budget Call	Submission to Congress	Enactment
2001	March 10, 2000	July 24, 2000	2000 Fully re-enacted
2002	April 5, 2001	August 22, 2001	January 21, 2002
2003	March 8, 2002	August 21, 2002	May 12, 2003
2004	May 5, 2003	August 6, 2003	2003 Fully re-enacted
2005	April 30, 2004	August 25, 2004	March 16, 2005
2006	April 25, 2005	August 24, 2005	2005 Fully re-enacted
2007	May 8, 2006	August 23, 2006	March 22, 2007
2008	May 4, 2007	August 21, 2007	March 11, 2008
2009	May 2, 2008	August 27, 2008	March 12, 2009
2010	May 8, 2009	August 25, 2009	February 8, 2010
2011	May 12, 2010	August 24, 2010	December 27, 2010
2012	December 30, 2010	July 26, 2011	December 15, 2011
2013	December 29, 2011	July 24, 2012	December 19, 2012
2014	December 28, 2012	July 23,2013	December 20, 2013
2015	January 6, 2014	July 30, 2014	December 23, 2014
2016	January 28, 2015	July 28, 2015	December 22, 2015

Source: National Budget Call, President's Budget Message, and GAA for the relevant fiscal years.

"The UACS facilitated the generation of detailed information and the evaluation of budget proposals. The OSBPS enabled the more timely and consistent submission by agencies of their proposals. These measures enabled us to submit the Proposed Budget and ensure the enactment of the GAA on time.

Assistant Director Dante De Chavez
DBM BUDGET TECHNICAL BUREAU

Clarified Parameters for Savings

In its first three years, the administration had leveraged the President's power over savings to address underspending through the Disbursement Acceleration Program (DAP) mechanism. Through the DAP and other reform measures, the government closed expenditure shortfalls thereby boosting economic growth. In 2014, even as the Supreme Court acknowledged the positive impact of the DAP, it invalidated certain acts under the DAP and clarified that mere unreleased appropriations and unobligated allotments could not be construed as savings (see Aftermath of DAP).

Henceforth, the administration clarified the definition of savings and the parameters for their use beginning with the 2015 GAA.¹⁵ First, savings cannot be declared from the final discontinuance or abandonment, or the non-commencement, of a program, activity, or project (P/A/P) due to the fault or negligence of the agency concerned. 16 Second, savings may be used to augment a P/A/P, which is deemed deficient due to unforeseen modifications or adjustments, as well as the re-assessment in the use, prioritization, or distribution of resources. Non-existing P/A/Ps cannot be funded by augmentation; also, the particulars of expenditures to be funded from savings must be within the scope of the existing P/A/P. In the same vein, the meaning of the realignment of funds was clarified in order to provide a limited yet reasonable flexibility to the heads of the agencies in managing their budgets.¹⁷ In sum, the Budget law required the government to submit regularly reports on the use of savings and the realignment of funds to Congress.

Harmonized Account Codes and Reports

As part of the PFM Reform Roadmap, the COA, the DBM, and the DOF harmonized their account codes, charts of accounts, and reporting formats. In the process, the Unified Accounts Code Structure (UACS) was introduced in 2013,18 which provided a government-wide classification framework for all financial transactions (see Integrated PFM). Also in

2013, the COA and the DBM further improved the accounting and reporting processes and systems of the government. Specifically, they prescribed common formats for the Budget and Financial Accountability Reports (BFARs). As a result, the duplication of reporting requirements of the agencies was eliminated and the needs of the COA and the DBM was fulfilled (see Table 3). The DBM likewise introduced the Unified Reporting System (URS), an online reporting system that facilitated the submission of BFARs by the agencies. Moreover, the timely submission of BFARs and their public disclosure via the agencies' websites through their Transparency Seals was made a requirement in releasing the agencies' Performance-Based Bonuses (See Compensation Reform).

Table 3.	List of Harmonized BFARs of COA and DBM
BAR1	Quarterly Physical Report or Operation
FAR1	Statement of Appropriations, Allotments, Obligations, Disbursements and Balances (quarterly)
FAR 1-A	Summary of Appropriations, Allotments, Obligations, Disbursements and Balances by Object of Expenditures (quarterly)
FAR 1-B	List of Allotments and Sub-Allotments (quarterly)
FAR 2	Statement of Approved Budget, Utilizations, Disbursements, and Balances (for Off-Budget Funds, quarterly)
FAR 2-A	Summary of Approved Budget, Utilizations, Disbursements, and Balances by Object of Expenditures (for Off-Budget Funds, quarterly)
FAR 3	Aging of Due and Demandable Obligations (yearly)
FAR 4	Monthly Report of Disbursements
FAR 5	Quarterly Report of Revenue and Other Receipts

Source: COA-DBM Joint Circular No. 2014-1

Empowering Citizens • Budget Integrity and Accountability • Empowering Citizens

Budget Integrity and Accountability

Whole-of-Government Reporting

Since 2011, the DBM has published in its website reports on the status of allotment releases; consolidated statement of allotments, obligations, and balances; and cash allocation releases and their utilization (disbursements).²¹ This move has addressed the lack of whole-of-government reports on the status of the budget implementation. The government, through the DBCC, since 2013 has published the Mid-Year and Year-End Reports that provide a cohesive discussion on the state of the budget at these times of the fiscal year (see Fiscal Transparency). The GAA also requires the agencies and the national government to submit their respective reports regularly to Congress.²²

CHALLENGES AND MOVING FORWARD:

Fundamental Reforms for Budget Integrity and Accountability

The administration had laid the groundwork to restructure the Budget, streamline its execution, and improve the accounting and reporting of expenditures. However, the credibility of the budget continued to be undermined by the complexity of the Philippines' budget framework (IMF, 2015). "As a result, budget outturns generally deviate from the initial budget law in a way that makes comparisons difficult, although detailed data [we]re regularly published (IMF, 2015)." While the FTE noted progress through the new budget execution reports and the UACS, such reports were still incomparable with the enacted Budget. The FTE presented 12 priority recommendations, seven of which were related to budget integrity (see Table 4).

Table 4.	e 4. Priority Recommendations of the IMF-FTE related to Budget Integrity				
No.	Recommendation	Main Principle of FTC and Potential Change			
Short-Ter	m Recommendations				
1	Strengthen the executive branch's capacity to consolidate and report fiscal statistics and data	Statistical integrity: "Basic" to "Good"			
2	Present all forecasts and reports with the same budget structure and prepare reconciliation tables	Comparability of Fiscal Data: "Basic" to "Good"			
C	Prepare a comprehensive annual budget document covering the whole central government, and present mid-year and end-year reports with the same coverage	Budget Unity: "Good" to "Advanced"			
		Forecast Reconciliation: "Basic" to "Good"			
4 Pub	Publish a detailed quarterly statement on the management of budget	Supplementary Budget: "Not Rated" to "Good"			
	execution, including contingency provisions	Budgetary Contingencies: "Good" to "Advanced"			
Medium-1	Ferm Recommendations				
7	Compile and report fully consolidated data for the public sector and its subsectors in line with international standards	Coverage of Institutions: "Basic" to "Advanced"			
8	Establish a function for auditing of Annual Financial Reports (AFRs) separate from the function of preparing them	Audit of AFRs: "Not Met" to "Good"			
10	Tailor budget flexibility to actual needs by streamlining earmarking and SPFs, including the Unprogrammed Fund	Supplementary Budget: "Not Rated" to Good"			

Source: IMF (2015).

The recent PEFA assessment (WB, 2016) reported that the Philippines' performance has dramatically improved in many dimensions, though performance remained weak in areas related to budget integrity and accountability. First, the budget lacked credibility due to the significant variance between appropriations and actual obligations. Second, the downstream pillars—accounting and reporting, and external scrutiny and audit—remained weak due to delayed reporting of the agencies, the lack of a whole-of-government audit opinion, and "the absence of a formal scrutiny process at the legislature [which] leaves the oversight function in the budget cycle incomplete (WB, 2016)," though some improvements were made through the adoption of the UACS and the harmonized BFARs as well as the clearer definition of savings.

Further policy reforms would be needed, including amendments to laws, to reduce the complexity of the Budget dramatically, curb in-year changes while providing ample flexibility to government managers, and enable the accurate and timely reporting of expenditures. These policy reforms should be supported by capacity building of the agencies to improve their compliance with the required reports and continuing efforts to automate reporting via the planned IFMIS. Reforms to strengthen budget integrity and accountability may be considered a top priority by the incoming administration, as the citizens increasingly demand to know how the Budget is spent.

Simplify the Structure of the Budget

The structure of the Budget continued to hamper budget integrity and accountability even as lump-sum SPFs had been reduced in the 2016 Budget, because of a "large number of earmarking, special purpose funds, and automatic appropriations permanently authorized by other laws (IMF, 2015)," as the FTE had noted. In response, major policy changes had been proposed in the Public Financial Accountability bill. First, limit SPFs to only the NDRRM Fund, the Contingent Fund, and Special Shares of LGUs. Second, rationalize the Unprogrammed Fund, such as limiting it to only two percent of total regular appropriations: at 3.6 percent in 2016.²³ Third, empower a permanent committee, composed of the COA, the DBM, and the DOF to review and recommend regularly the termination or modification of OBAs and SAGFs. Fourth, impose a "sunset provision" of three years for every new SAGF introduced by Congress.

Furthermore, policymakers and stakeholders may need to review the usefulness of the "line item" structure of the Budget. For one, the tens and thousands of P/A/Ps make the monitoring and reporting of the actual use of these appropriations—including in-year changes through the use of savings and realignments—cumbersome and even confusing. The line items were also not organized and presented intuitively, i.e., according to the programs linked to the desired results. This issue could be addressed through the PREXC, which would reorganize the line-item P/A/Ps according to major programs with corresponding performance targets (see Linking Budgeting and Performance).

Capable Agencies Wanted

The timely enactment of the Budget and the streamlining of fund releases had significantly curbed leakages. However, issues that complicate the accounting and reporting of actual expenditures against the original Budget had remained, especially those that had given the Executive "substantial leeway to shape both the allocation and composition of spending during budget execution (IMF, 2015)." First, the planned one-year validity of appropriations for the MOOE and the CO had been reverted by Congress to a two-year validity. Second, the President still has the power to declare and use savings, though this authority had been limited after the definition of savings was clarified. Third, the gradual release of appropriations as allotments, despite the GAA-as-Release Document policy (see Fast and Efficient Budget Execution) that established the practice of releasing them comprehensively to the agencies. Lastly, the very characteristics of the SPFs, the OBAs, and the SAGFs, as previously discussed. The proposed Public Financial Accountability Act seeks to address these gaps.

Stronger budget integrity and accountability would ultimately depend on the capacity of the agencies to program their expenditures realistically, implement their programs and projects timely and efficiently, and report progress accurately against the approved Budget. By improving the capacity of the agencies to design and implement their budgets efficiently, the government would have less need for flexibilities during budget execution.

Improve Capacity to Account and Report

The DBM closely coordinates with the COA to further improve the government's accounting and reporting processes. Technology-based solutions, particularly the BTMS (see Integrated PFM), and increasing the capacity of the agencies in using these technologies would support the major PFM reforms. The UACS had significantly streamlined

the way financial accounts were classified and reported, and provided the necessary backbone for the planned IFMIS. Further refinements would be required, however, given the shift to the PREXC; and the training of the agencies' PFM professionals to use the UACS effectively should continue.

Empowering Citizens • Budget Integrity and Accountability • Empowering Citizens

Budget Integrity and Accountability

Moreover, while compliance with the "hard copy" submission of the BFARs had been desirable, the online submission of these reports via the URS should increase (see Table 5). Thus, the DBM should conduct more thorough handholding sessions to acquaint the users on the URS and other ICT-based systems, but at the same time address interconnectivity and usability issues. Furthermore, the DBM and the other DBCC agencies should increase their capacity to sustain the publication of the Mid-Year and Year-End Reports as well as improve their level of detail (see Fiscal Transparency).

Table 5.	Compliance Rate of the On-line Submission of BFARs as of 1st Quarter of 2016			
BAR1	5%			
FAR 1	12%			
FAR 1A	11%			
FAR 1B	12%			
FAR 2	6%			
FAR 2A	6%			
FAR 3	0%			
FAR 4	11%			
FAR 5	8%			

How About External Oversight?

The Executive should produce timely and accurate budget reports that are easily comparable with the approved Budget.

However, in order to strengthen its "accountability ecosystem," the Executive should also dialogue with Congress and the COA to strengthen their oversight capacity. In the case of Congress, its oversight was rated "weak" in the 2015 OBS primarily because the Executive was not required by law to seek Congress' approval or inputs before moving funds within and among the agencies (savings and realignment), using contingency funds (SPFs), and using excess revenue (Unprogrammed Fund). The proposed Public Financial Accountability Act would limit these flexibilities, and emphasize the role of Congress in regularly scrutinizing the Executive's budget reports and the COA's audit reports.

The COA's oversight strength was rated "adequate" by the 2015 OBS primarily due to its constitutional independence. However, this rating did not reflect the conflict-of-interest as again highlighted by the 2016 PEFA and the FTE. "While external auditing of individual government entities is the responsibility of a constitutionally independent Supreme Audit Institution—the COA—it is itself also assigned the task of compiling the government's AFRs, thus compromising its ability to audit them (IMF, 2015)."

To address this situation, the DBM had proposed the creation of an Office of the Comptroller General (OCG) within the department to monitor and ensure the agencies' compliance with the COA's accounting standards and audit findings, and consolidate quarterly and annual financial accounts of the government. The PFM bill seeks to formalize the OCG.

"The lack of a categorical legal basis may hamper the OCG's discharge of its functions. Moreover, consolidating these reports in a timely and accurate manner may be very challenging absent an automated system that will expedite the process and ensure the integrity of information. Some agencies still prepare their financial statements and reports manually.

"The PFM bill should be enacted to formalize the OCG. The development and operationalization of the BTMS, to be scaled into the IFMIS, is likewise imperative. Capacity development interventions must also be provided to PFM practitioners to help them appreciate and discharge their functions in a fast-paced and continuously evolving environment."

Undersecretary Janet B. Abuel
DBM COMPTROLLER GENERAL GROUP

Source: ICTSS

NOTES

- ¹ Integrity is commonly associated with honesty, which serves as "an antithesis to 'corruption' or 'the abuse of office' (Armstrong, 2005)." At the core of integrity, however, is authenticity: building on the philosopher John Rawls' definition of integrity as truthfulness, sincerity, lucidity, and commitment, Harvard law professor Lloyd Weinreb argued that "[a] democratic government has an obligation arising from its democratic nature to practice authenticity toward its citizens, those to whom it is responsible (2003)."
- ² This article defines the elements of "budget integrity" by citing global norms that relate to "authenticity" in budgeting. These global norms include budget credibility or reliability, statistical integrity, the presence of control mechanisms, and independent scrutiny, among others. Taken collectively, these norms not only emphasize "truthfulness" but also the dimensions of wholeness and functionality to "integrity."
- ³ Not all SPFs are "lump sum" in nature. For instance, the Budgetary Support to GOCCs specifies the recipient-GOCCs and the purposes for which subsidies, capital transfers, and other forms of support are to be used.
- ⁴ SPFs had been used in the past as a mechanism to draw the attention of legislators to priority programs and projects. An example would be the GATT-Related Adjustment Measures Fund: an SPF which is released to various implementing agencies for programs and projects that provided safety nets against the possible negative impact of GATT on specific sectors. Based on interview with Usec. Pascua.
- ⁵ OBAs are financial accounts that are outside the Budget: under specific laws, certain agencies are authorized to maintain OBAs—retained incomes, trust funds, and revolving funds—where they collect income from specific business-type activities and utilize these for specific purposes. Revenue and expenditures from OBAs are not accounted for as part of the General Fund. An example of OBAs are the income of State Universities and Colleges (SUCs) from tuition and other fees, which may be used to augment their capital outlays.
- ⁶ Like OBAs, SAGFs come from specific revenue sources which are earmarked for specific purposes. SAGFs, however, are considered as part of the Budget program and accounted for as part of the General Fund: revenues from these are remitted to the Treasury but segregated into "special accounts." Still, expenditures from these SAGFs need not be approved by Congress through the annual Budget as these are already automatically appropriated through existing laws. An example is the Motor Vehicle User's Charge which is collected from the registration of motor vehicles, remitted to the Treasury, and then allocated to agencies like the DPWH and DOTC to implement road maintenance, road safety, and other related purposes.
- ⁷ This SAGF is authorized by Section 8 of Presidential Decree No. 910 to be collected from royalties from the Malampaya Natural Gas project and "used to finance energy resource development and exploitation programs and projects and for such other purposes as may be directed by the President." [emphasis ours]
- Of the P23.6 billion released from the Fund by the previous administration, only one percent was for an energy development-related project: Sitio Electrification (Abad, 2014).
- ⁹ Section 25(5) Article VI of the 1987 Constitution.
- ¹⁰ In assigning a "moderate" rating of 43 on legislative strength, the 2010 OBS also cited the lack of consultations with the legislature prior to the tabling of the proposed Budget in Congress; the limited independent research capacity of Congress; and the Executive's shifting of funds and use of contingency funds (SPFs) without need to secure Congress' prior approval.
- "With a score of 60 (IBP, 2010), which also accounts for gaps in the quality of audit reports. However, in a subsequent methodology change, IBP limited the rating of audit institutions' strength to questions pertaining to their independence, while those relating to the comprehensiveness of audit reports were excluded as these were already accounted for in the transparency rating through the OBI. After a re-computation, the COA was rated "strong" with a score of 83 in 2010.
- The phrase "including savings generated from programmed appropriations for the year" was deleted from the special provision of the Unprogrammed Fund beginning the 2012 GAA. Prior to this, the 2011 GAA included additional parameters to the implementation of the said phrase.

- ¹³ Since the 2015 GAA.
- ¹⁴ Beginning with the 2014 Proposed Budget, the BESF now contains a table presenting OBAs, including revenue inflows, utilization, and balances; as well as descriptions of their sources and uses. Similarly, the DBM improved the BESF table containing Earmarked Revenues (includes SAGFs) by presenting actual and projected inflows, utilization, and balances and improving their descriptions. Similarly, the government currently discloses OBAs and SAGFs in the special provisions of the Budget.
- The parameters cited here are based on Sections 72 to 74 of the General Provisions of the 2016 GAA, which are similar, with some improvements, to the counterpart provisions of the 2015 GAA. Savings refer to "portions of balances of any released appropriations in this Act which have not been obligated" because of: i) Final discontinuance or abandoment, iii) Noncommencement, iii) Decreased cost from improved efficiency; iv) Difference between the approved budget for the contract and the awarded price. Savings may likewise come from available balances of appropriations for unutilized compensation-related costs.
- ¹⁶ Non-commencement means that the agency is unable "to obligate the released allotment and implement the PAP due to natural or man-made calamities or other causes not attributable to the fault or negligence of the agency concerned during the validity of the appropriation."
- Realignment, as defined by Section 76 of the 2016 GAA, "refers to the reallocation, modification, or change in the details within an existing PAP. In the programs with several activities, shall be limited within each of the activity." The same section nonetheless emphasized the general rule that agencies "shall spend what is programmed in their respective appropriations in this Act."
- ¹⁸ The COA, DBM, and DOF issued Joint Circular (JC) Nos. 2013-01 and 2014-01 on the introduction and on the enhancement of the UACS.
- ¹⁹ COA-DBM JC No. 2013-01 prescribes revised guidelines on the submission of quarterly accountability reports on the appropriation, allocation, obligation and disbursement. JC No. 2014-01 also modified the format of BFARs and prescribed guidelines for their use.
- ²⁰ The DBM issued Circular Letter No. 2013-13 to prescribe the use of the on-line reporting system for the submission of Budget Execution Plans and Targets for 2014 and Subsequent Years. The guidelines on the use of the Unified Reporting System served as an attachment to the circular letter.
- ²¹ The status of allotment releases and cash allocation releases and utilization are released monthly as these are based on DBM's tracking as well as reports from government servicing banks. Meanwhile, the consolidated status of allotments, obligations, and balances is released quarterly as these are dependent on agencies' submission of certain BFARs, which are likewise submitted quarterly.
- ²² Includes General Provisions Section 65 (status of allotment releases and obligations); Section 68 (funds directly released to regional offices and operating units); Section 71 (savings and augmentation); Section 84 (agencies' performance against their Monitoring Implementation Plans); Section 95 (agencies' annual reports and audited financial statements); Section 96 (agencies' report on actions taken on audit findings); Section 97 (agencies' quarterly BFARs; and government-wide quarterly reports on releases and balances from SPFs; supplemental, continuing, and automatic appropriations; and realignment of funds); and Section 100 (Post Budget Status Report).
- ²³ P67.5 billion divided by P2.071 trillion (i.e. the 2016 GAA excluding automatic appropriations).
- ²⁴ The policy of one-year validity of MOOE and CO appropriations was adopted in the 2013 GAA; however, Congress, upon endorsement of the Executive, passed a Resolution reverting back to the two-year validity of appropriations in order to secure ample funding for post-Yolanda rehabilitation and reconstruction efforts. In the same year, Congress passed a 2014 GAA which allows continuing appropriations for MOOE and CO. However, even if the Executive proposed to restore the one-year validity policy under the 2015 and 2016 Budgets, Congress reverted back to the two-year validity policy.
- ²⁵ Based on interview with ICTSS on October 2015.

Empowering Citizens • Budget Integrity and Accountability

Budget Integrity and Accountability

HOW WE BUILT SAFEGUARDS IN PUBLIC SPENDING

Since 2010, the administration had implemented reforms to strengthen Budget Integrity: government expenditures could now be clearly accounted for according to the appropriations approved by Congress. These reforms enabled oversight institutions, especially Congress, and the public to hold government accountable in faithfully implementing the Budget.



Prior Year's Appropriations

Using the past year's Budget for the current year convoluted the accounting of expenditures. The government ended this practice not only to clarify the accounting of public funds but also to curb anomalies associated with it.

By ensuring that the GAA was enacted on time for six fiscal years in a row, the government **ended the frequent re-enactment of the Budget** in the past: a practice that delayed the delivery of services and gave the previous administration a vast amount of discretion to shift funds allocated for completed programs and projects.



Off-Budget Accounts (OBAs) and Special Accounts in the General Fund (SAGFs)

The government ensured the prudent and transparent use of OBAs and SAGFs¹. For example, the Malampaya Fund, an SAGF, was now strictly used for energy development-related projects. The government also started the practice of disclosing revenue collections, utilization, and balances from OBAs as part of the Proposed Budget and improved the presentation of SAGFs in the Budget documents.

¹ OBAs and SAGFs are authorized by law to be collected from specific revenue sources (e.g., royalties from oil and gas exploration) and used for specific purposes (e.g., energy development). However, SAGFs are still considered as budgetary accounts (part of the total Budget program) but are earmarked for particular purposes; while OBAs are not part of the Budget program (e.g., retained revenue of hospitals that are collected, spent, and accounted for in addition to the National Budget).

Agencies' Programs, Activities, and Projects (P/A/Ps)

The government reduced lump sum funds and fleshed out the agencies' budgets into detailed programs, activities, and projects, which not only reduced discretion but also ensured faster budget execution.

Special Purpose Funds (SPFs)

SPFs in the GAA were reduced from 13 in 2010 to only 6 in 2016².Only three of the remaining SPFs are lump sum in nature: the National Disaster Risk Reduction and Management Fund (formerly Calamity Fund), the Contingent Fund, and Allocations to
Local Government Units (e.g., special
shares of LGUs). The three other
remaining SPFs were disaggregated:
Budgetary Support to Government
Corporations, Miscellaneous Personnel
Benefits Fund, and the Pension and
Gratuity Fund. During the fiscal year,
SPFs were transferred to agencies to
fund certain PAPs.

Similarly, the Unprogrammed Fund³ was nearly halved (to P67.5 billion in 2016). The conditions for its release were also clarified.

Savings and Augmentation

After the Supreme Court's decision on the Disbursement Acceleration Program, the government clarified the definition of savings and their use to augment deficient P/A/Ps. For instance, savings could not be declared from unused funds that result from discontinued P/A/Ps due to the fault or negligence of agencies concerned.

² The count excludes Interest Payments and the Tax Expenditure Fund, and the Internal Revenue Allotment for local governments, which are automatic appropriations. The other SPFs were eliminated or transferred under the agencies' budgets (e.g., E-Government Fund, School Building Program).

³ The Unprogrammed Fund includes appropriations approved by Congress but may only be used if the government earns windfall revenue: if it collects non-tax revenues in excess of targets, if it gains new revenue sources, or if it perfects new loan agreements (e.g., for official development assistance). The amount for the Fund is on top of the Budget program (i.e., not counted as part of the 2016 P3 trillion Budget) as revenues for and expenditures from the fund added to the Budget program.

INSIGHT FROM A DBM JUNIOR LEADER

Less SPFs, More Accountability

ess is more. When I joined the DBM in 2010, there were 13 Special Purpose Funds. This number was drastically reduced to five, and I would say that a reduction may not always mean less but can actually mean more.

The SPFs are items in the budget that provide funds for events or developments whose details are not yet ascertained in the budget proposals.

Consistent with the thrust for transparency and accountability in budgeting, the DBM had reduced the number of SPFs in the annual budget from 13 to five. The SPFs that remained were the National Disaster Risk Reduction and Management Fund (NDRRMF); the Contingent Fund; the Statutory Shares of LGUs; the Pension and Gratuity Fund (PGF) for terminal leave and retirement gratuity of optional retirees; and the Miscellaneous Personnel Benefits Fund (MPBF) for personnel-related expenses not integrated in the agency budget.

One of our division's functions is to serve as fund administrator of the multi-user SPFs. However, I will only focus on the reform relating to the PGF and the MPBF—the allocation for which have been reduced by the amount already integrated into the agency budget. Therefore, the lump sum integrated into the agency budget now includes the requirements for the retirement benefits for compulsory retirees, which was formerly under the PGF; and the creation/filling-up of positions and PS benefits, which was formerly lodged under the MPBF. To optimize the available funds, releases for these new integrations were initially charged against the lump sum provided in the agency-specific budgets, and so deficiencies emerged, necessitating the agencies to request for funding from either the PGF or the MPBF.

I admit the transition was a difficult one. We had to deal with issues that would crop up, such as those coming from the Regional Offices that would seek clarifications as to when a certain request should be charged against the agency-specific

By Sarah Jane C. Abuel¹

budget or the SPF. We would respond quickly, especially to issues that could be clearly addressed based on existing issuances. However, for cases that were not directly covered in the issuances, we discussed with, sought further clarification from, and coordinated with the DBM units concerned, particularly the OPCCB and the LS, to provide a basis for BTB responses through memoranda. For instance, a question was raised regarding the funding source for the terminal leave benefit of compulsory retirees not provided under the lump sum fund in the agency's specific budget. We resolved the issue as we prescribed to optimize the agency-specific budget first before requesting for funds from the PGF.

The integration of the funds for these benefits into the agency specific budgets likewise affected our reportorial function. Based on the Utilization Reports submitted to us by the bureaus and the Regional Offices, the charges against the particular purposes integrated in the agency budgets were lessened. Moreover, it simplified our monitoring work and gave us more time in doing other tasks.

This reform made the agencies more accountable for the MPBF allocations. The DBM's role is limited to fund release based on the agencies' validated requests, which eliminated the cloud of doubt on the manner by which DBM releases these funds. In addition, with the funds already in the agency-specific budget, the recipient personnel would have less waiting time to receive their pertinent personnel benefits, as opposed to having to wait for the DBM's evaluation and processing of agency requests.

Indeed, the reform of reducing lump-sum funds in the agency budget brought more efficiency and accountability in the government.

¹ As of this publication, Abuel is a Senior Budget and Management Specialist of the Budget Technical Bureau.

INSIGHT FROM A DBM JUNIOR LEADER

How We Improved Accountability Reporting and Collaboration with COA

magine that you work with two bosses who required you to accomplish a report with similar contents but in different formats: the first boss wanted it printed in portrait, and the other wanted the data presented in landscape – wouldn't that be frustrating? For several years the various implementing agencies suffered the same thing. They were required to submit the same reports to the oversight agencies in varying formats.

In 2013, the COA and the DBM took efforts to harmonize these reports. However, when the Unified Accounts Code Structure (UACS), the GAA-as-Release Document (GAARD) and the Performance Informed Budget (PIB) were implemented, the need to revisit the harmonized circulars turned up again.

I didn't know that this initiative would have a major significance to me. Since these reports are done at the agency level, and as a Budget Analyst, as long as I receive the reports on time and have the data that I need, I thought I would not have any problem. However, these situations have given me a valuable lesson I would never forget.

I was tasked to become the cluster secretariat of the team responsible for revisiting, for the second time, the Budget Execution Documents (BEDs) and the Budget Financial Accountability Reports (BFARs), which was headed by a Cluster Head, our Director. The cluster was composed of the Directors and Assistant Directors or their representatives from the DBM Operations Bureaus, Fiscal Planning Bureau, Financial Management Service, Regional Office NCR, IV-A and IV-B.

I was then relatively new, with only a few years in the DBM and with no experience in writing a circular. I took the challenge nevertheless. A first time for me to decide to become more involved in the reform initiatives in the government, I learned to be more empathetic to others in the process.

By Joanna C. Navarro

Besides taking down minutes of the various meetings, I also had to initially draft the circulars as well the new report forms, based on the preliminary instructions of my Cluster Head.

It was also my job to incorporate the recommendations made during the series of cluster meetings into the draft circulars and forms. I was really amazed at how intellectual and dedicated the cluster members were. In every meeting, I was always in awe on how they thought about ideas and noticed even the smallest details that have potential impact, for example, the difference between a "budget year" and "fiscal year."

Collaborating with the COA is a bit more challenging—since they are located outside of the DBM and reaching them and making sure they would come during cluster meetings, which were always held in DBM, required a bit more effort. But overall, their representatives were very responsive and they really made sure to attend the scheduled meetings.

Seeing each circular signed and implemented gave me feelings of fulfillment and pride, that all our efforts, patience, and perseverance finally paid off. It was a different experience for me knowing that for the first time, and hopefully not the last, I had been a direct part of such a great change in the whole of government.

I couldn't be more thankful for the opportunity to become a catalyst of change in my own little way. The dedication and hard work of the people in the cluster inspired and revived my hope in a better Philippine government. Within the cluster, I saw examples of great leaders whom I would emulate and hopefully become a similar kind in the future – a leader who has great passion and care for the country and for others.


² A Brief on the Special Purpose Funds in the National Budget (Notes by Department of Budget and Management), October 2013.

¹ As of this publication, Navarro is a Budget and Management Specialist II of the Budget and Management Bureau for Human Development Sector.

INTERNAL CONTROL

IN A NUTSHELL

- The heads of the government agencies are responsible for ensuring that all resources entrusted to them are managed and utilized properly and effectively. Thus, the agencies must set up robust internal controls and establish internal audit functions.
- Internal control and internal audit have been enshrined in Philippine laws since the 1960s. In recent times, the DBM, together with partner-agencies, has been putting flesh and bone to the policy for internal control and internal audit, through:
- The National Guidelines on Internal Control Systems (NGICs), issued in 2008, which provide guidance to agency heads in strengthening their internal controls
- The Philippine Government Internal Audit Manual (PGIAM), issued in 2011, which assists agencies in establishing their internal audit functions
- Initiatives since 2010 that focus on creating awareness and capacitating the bureaucracy for NGICS and PGIAM, and in setting up internal audit services or units (IAS/IAU) in agencies.
- The 2016 PEFA assessment notes that key indicators pertaining to the strength of internal controls have improved. The potential of internal controls and internal audit as good governance tools can further be actualized through the following:
- DBM's current updating of generic manuals on controls pertaining to human resource management, quality management, and risk management systems
- The scaling up of the PFM Certificate Program to include internal control and internal audit, and the establishment of means to assess the impact of trainings conducted
- The government's measurements of the baseline strength of the agencies' internal controls and internal audit
- The newly established the Office of the Comptroller General in the DBM, aimed at strengthening its oversight function on the agencies' internal control and internal audit systems



The heads of the government agencies are responsible for ensuring that all resources entrusted to them are managed, expended, or lawfully utilized and safeguarded against loss or wastage to ensure efficiency, economy, and effectiveness in the operations of government, as provided under Presidential Decree (PD) 1445, s. 1978, as amended.

Internal control, including internal audit, provides the foundation for stronger accountability and good governance in public service organizations.

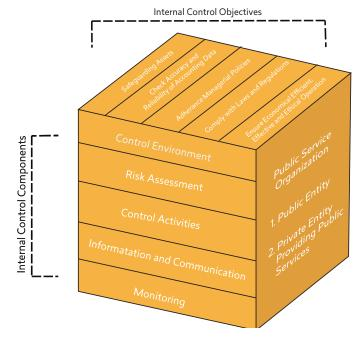
Specifically, internal control refers to an organization's plan and all the coordinated methods and measures adopted within an organization or agency to safeguard its assets, check the accuracy and reliability of accounting data, and encourage adherence to prescribed managerial policies. Moreover, the existence of a strong and responsive internal control system in an agency can significantly enhance the integrity of its operations, as well as improve its organizational outcomes to achieve the sectoral goals. In addition, it can lead to the attainment of the following:

- Stronger accountability;
- Ethical, economical, efficient, and effective operations;
- Improved ability to address risks to achieve general control objectives;
- Better systems of responding to the needs of citizens; and
- Quality outputs and outcomes and effective governance.

To achieve these objectives, the agencies need to set in place the five interrelated components of internal control: i) control environment, which is the scope and coverage of an organization's internal control system that impacts on its structural and operational framework; ii) assessment of risks that an organization faces as it seeks to achieve its mission; iii) control activities, or strategies to mitigate such risks; iv) information and communication, which are vital to managing and controlling the agency's operations; and v) continuous monitoring and improvement of the effectiveness of controls in ensuring that internal control remains attuned to the changed objectives, environment, resources and risks (INTOSAI, 2004).

The interrelated and direct relationship of said internal control objectives with the internal control components are shown in the following Internal Control Framework:

Figure 1. Internal Control Framework as prescribed in NGICS



Source: NGICS Framework 2012

On the other hand, internal audit, as an integral component of an agency's internal control system, supports the management, through independent and objective assessments of the functioning of internal controls, to help monitor the effectiveness of internal control and identify points for improvement. It is a strategic function in ensuring good governance throughout the bureaucracy, hence, helps establish transparency and accountability.

Schick (1998) defines internal control as a form of expenditure control¹ which frees the managers of the agencies from having to obtain prior authorization from a central government body before taking action. Still, internal control requires them to comply with uniform standards in the management of resources or inputs and, thus, still constrains them from exercising broad discretion.

Empowering Citizens • Internal Control

EVOLUTION OF INTERNAL CONTROL AND INTERNAL AUDIT IN THE PHILIPPINES

A Long History of Strengthening Agency Accountability

Internal control and internal audit in the Philippines have been enshrined in its laws since the 1960s.² In contemporary times, the Constitution itself and key statutes provide the broad legal framework for internal control and internal audit. Promulgated during Martial law, the Government Auditing Code of the Philippines (P.D. No. 1445, s. 1978) made agency heads directly responsible for installing, implementing and monitoring sound internal control systems.

The Administrative Code of 1987 (E.O. No. 292) also emphasized the agency heads' responsibility of ensuring that all resources are managed and utilized lawfully, safeguarded against loss or wastage and to ensure the most efficient, economical, and effective operations of the government. The said E.O. also established the Internal Audit Service (IAS) of key departments, such as the DPWH.

The subsequent issuances of the government which provided measures to strengthen internal controls and internal audit are as follows:

- Administrative Order
 (AO) No. 119, s. 1989 –
 directed government
 entities to strengthen their
 internal control systems
 in their fiscal operations
 and organize systems and
 procedures, in coordination
 with the DBM
- Memorandum Order (MO)
 No. 277, s. 1990 directed
 the DBM to promulgate
 the necessary rules,
 regulations and circulars
 for the strengthening
 of internal controls of
 government agencies
- AO 278, s. 1992 mandated the head of the agencies to organize the IAS as an integral part of their organization
- AO 70, s. 2003 reiterated the authority for the creation of the IAS and its functions

In view of the foregoing, the DBM issued Budget Circular No. 2004-4 and Circular Letter (CL) No. 2008-5 to provide the quidelines in the organization and staffing of IAS in agencies concerned.

RECENT MEASURES TO STRENGTHEN INTERNAL CONTROLS AND AUDIT

A Comprehensive Guide for Internal Auditors

Recent efforts in 2008 that were continued under the outgoing administration sought to strengthen the internal control systems and the internal audit functions of the government. In particular, the DBM sought to address policy and organizational gaps and help strengthen the capacity of the agencies for internal control and internal audit.

National Guidelines on Internal Control System

To guide the heads of the departments and the agencies in strengthening their respective internal control systems to better respond to the requirements of the publics they serve, DBM issued the National Guidelines on Internal Control Systems (NGICS) in 2008 through DBM C.L. No. 2008-8 dated October 23, 2008.

The NGICS, which contains the fundamental principles, policies and general standards, guides the heads of the agencies in designing, installing, implementing and monitoring their respective internal control systems, taking into consideration the requirements of their organization and operations, for better governance.

The NGICS likewise seeks to, among others, strengthen accountability and ensure ethical, economical, efficient and effective operations. Further, it intends to improve the quality and quantity of outputs and outcomes and enable the agencies to better respond to the requirements of the publics that they serve.

Specifically, the NGICS provided the components of internal control by surfacing the Internal Control Framework (see Figure 1).

Philippine Government Internal Audit Manual

The DBM issued the Philippine Government Internal Audit Manual (PGIAM) through DBM CL 2011-05 dated May 19, 2011, to strengthen the establishment of the internal audit function in all government agencies. The manual complements the NGICS,

The Manual primarily aims to assist agencies in establishing their internal audit functions to promote, among others, effective, efficient, and economical operations in government. It also serves as a generic guide for internal auditors to understand the nature and scope of the internal audit function in the public sector, including the institutional arrangements, protocols, and processes for the conduct of internal audit.

The PGIAM also helps internal auditors in identifying and prioritizing potential audit areas for appraisal, as they progress in the internal audit activity and describe the procedures logically from one activity to another to facilitate a structured and systematic approach in auditing.

Further, this manual clarifies the structural arrangement and administrative relationships in organizing the internal audit, detailing the process related to supervision, reporting lines, and qualifications of internal audit personnel, as it clarifies that the scope of internal audit is broad and encompasses the appraisal of the adequacy of internal controls, the conduct of management audit, and the evaluation of the results of operations (see box).

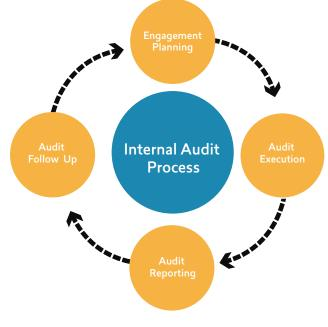
The audit process in the PGIAM involves four stages: engagement planning, execution, reporting, and audit follow-up (see Figure 2). The processes require the internal auditor to plan an audit engagement and implement the plan by using established standards or criteria. Subsequently, the auditor gathers evidence that support the given state of conditions

Three types of internal audit under the PGIAM:

- Compliance Audit an evaluation of the degree of compliance with laws, regulations, managerial policies, and operating procedures in the government agency. A necessary first step to the two other types of audit, it includes an assessment of compliance with accountability measures, ethical standards, and contractual obligations;
- Management Audit a separate evaluation of the effectiveness of internal controls adopted to determine whether they achieve the control objectives over a period of time or as of a specific date. It appraises the systems and processes, organizational and staffing structures, operations and management practices, records, reports and performance standards of the government agencies and units covered.
- Operations Audit a separate evaluation of the outcome, output, process and input to determine whether government operations, programs and projects are effective, efficient, ethical and economical. In essence, it determines whether or not targets and expected results were achieved.

or substantiate the causes of such conditions. On these bases, the auditor analyses the findings of facts and subsequently formulates the recommendations that are communicated in the form of formal reports. Afterwards, the auditor monitors the status of actions undertaken relative to the approved audit recommendations.

Figure 2. Four Stages of the Internal Audit Process under PGIAM



Source: PGIAM

Empowering Citizens - Internal Control
Internal Control

Rolling Out the NGICS and the PGIAM

Initiatives undertaken by the government since 2010 has focused mostly on creating awareness and capacitating the bureaucracy as these are imperative in creating a solid foundation for the NGICS and the PGIAM to take off.

Specifically, the DBM spearheaded the roll out of the PGIAM and the NGICS, together with COA and Internal Audit Office of the Office of the President.

To operationalize the manuals, DBM led the capacity development of internal audit personnel in various national government agencies and the GOCCs. Together with the Development Academy of the Philippines, DBM designed the PGIAM Trainers' Training Manuals that consist of eight modules, pilot-tested the same, and rolled them out through capacity-building trainings. In 2011, DBM conducted two batches of trainers' training aimed at developing a corps of trainers in the government.

From 2012 to 2014, three phases of capacity-building trainings on NGICS or PGIAM were conducted, which were attended by personnel concerned from about 85 government agencies. Similarly, selected personnel from four government agencies—DOLE, DSWD, DBM, and DENR—attended an intensive training program through learning-by-doing. The DBM also rolled out the PGIAM on a whole of department basis in DepEd and DPWH; and on a limited basis in DOF, DOH, and DOJ.

Also, in 2012, senior officials from 57 agencies attended the briefings on Risk Management System - Principles and Guidelines as covered under ISO 31000:2009 and Risk Management – Risk Assessment Techniques based on ISO 31010:2009. The briefings were meant to instill among the officials a better understanding of the risks in their respective operations, putting them in a better position to come up with adequate controls that could mitigate the risks and enable them to achieve their respective organizational goals³.

In 2015, the PFM Certificate Program (PFMCP) was launched (see Integrated PFM System). Its foundation track, which is offered to all PFM professionals, includes a course on internal control. As of writing, the Technical Working Group on the PFM Institute (PFMI TWG) is currently developing a dedicated Internal Audit track for the PFMCP.

WHAT REMAINS TO BE DONE?

A Renewed Emphasis on Strengthening Internal Controls

Have the efforts to strengthen internal controls, particularly to establish internal audit service/internal audit unit (IAS/IAU), brought strategic value to the government?

According to the 2016 PEFA assessment, key indicators pertaining to the strength of internal controls have improved⁴. While the report cited the "extensive formal structure" of the government for internal control, "[e]xternal audit observations and audit qualifications are too numerous to be fully satisfied with the implementation of these controls, thus risking budget outcomes." Moreover, an internal DBM report dated April 30, 2015 shows that 19 department-level offices, two constitutional offices, one legislative agency, one office in the judicial branch, and 52 GOCCs have IAS/IAU.⁵

From the time the NGICS and the PGIAM were promulgated in 2008 and 2012, respectively, until the end of 2015, the attempt to institutionalize internal controls and the corresponding internal audit functions has remained a challenge. At the moment, the attempt to enforce the provisions of the NGICS and the PGIAM has yet to result in substantial outputs that are beneficial to individual agencies and the government in general. As one could glean from the latest PEFA assessment, the presence of adverse or qualified audit findings by the COA betray the continued weakness of internal control systems in key government agencies.

Moving forward, several measures need to be undertaken or are currently being developed to actualize the potential of internal control systems and internal audit as crucial elements to good governance in the management of public funds. First, the DBM is currently updating the generic manuals⁶ on controls pertaining to three management systems: Human Resource Management System, Quality Management System, and Risk Management System. These initiatives fill in the dearth of specific guidelines on the establishment of these important management control systems in the agencies.

Second, most of the current initiatives concentrate on developing the capability of Internal Auditors and that they meet the necessary qualifications and competency requirements. The training programs that have been conducted must definitely be evaluated if only to find out whether the knowledge and skills gained translated into change in work behaviour and performance. As such, the PFMI TWG is currently applying the Kirkpatrick model⁷ in evaluating the satisfaction of the PFMCP's participants, and it is currently developing an evaluation of their learning and behavior.

Third, the government should scale up its measurement of the effectiveness of internal control and internal audit. Monitoring efforts are currently focused on whether IAS/ IAU are already established in the government agencies concerned. Eventually, the measurement should move into the extent of the accomplishments of internal control and internal audit units. For one, this requires the establishment of a baseline of the strength of the agencies' internal control systems, which would eventually become the basis for further assessments of how control deficiencies or gaps in the agencies have been addressed. Moreover, the success of the PGIAM can be measured by looking at the strategic plan of said units and the quality of their internal audit processes, including reports.

Over the long-term, the effectiveness of internal controls could be measured by the following: i) the amount of government assets safeguarded, and/or other measures of the judicious use of government funds and facilities in the delivery of public services; ii) the level of accuracy and reliability of accounting data; iii) the level of efficiency, effectiveness, and economy of operations of the government agencies; iv) the extent of compliance to laws and regulations of operating and support service systems; and v) the extent of adherence to policies promulgated by the management of the agencies. Meanwhile, the effectiveness of IAS/IAU could be measured against their respective performance targets as determined by the head of the agency during performance monitoring and evaluation.

Finally, the DBM should further strengthen its oversight functions on the establishment of internal controls and internal audit in the agencies. Already, the DBM has been playing this role by issuing guidelines and manuals on various aspects of the agencies' internal control systems, and by implementing capacity-building activities. Moreover, the DBM also recently made adjustments to its organizational structure with the hope of strengthening its oversight function: the establishment of the Public Expenditure Management Bureau under the Comptroller General Group, which is tasked to, among others, formulate measures on internal controls for the implementation of the government agencies to ensure the integrity, accuracy, completeness, and reliability of government financial and management systems.⁸

NOTES

- ¹ Schick (1998) defines three types of expenditure controls: i) external control, wherein central agencies, such as Ministries of Finance, first provide authorization to line agencies and managers before they can spend public funds for specific items of expenditure; ii) internal control, where "those who spend public funds have first-instance responsibility for ensuring the legality and propriety of their actions," although agency managers must still comply with "one-size-fits-all" standards for the management of personnel, assets, and other inputs; and iii) managerial accountability, which gives managers broad discretion on how to utilize resources in exchange for greater accountability for the results of the use of inputs.
- ² The earliest of such laws was the Internal Auditing Act of 1962 (RA 3456, as amended by RA. 4177), which provided for the creation, organization and operations of Internal Audit Service (IAS) as an independent staff unit in all national government agencies, GOCCs, and LGUs. The Integrated Reorganization Plan of 1972 (via P.D. No. 1) abolished the IAS and transferred their functions to the Financial Management Services of departments concerned.
- ³ During the BAICS completed in September 2014, IAS identified the adopting of a policy on risk management as an opportunity for improvement, as none has been adopted yet.
- ⁴ In particular: on payroll controls, from C+ (PI-18) in 2010 to B+ (PI-23) in 2016; on the effectiveness of internal controls on non-salary expenditures, from D+ (PI-20) to B+ (PI-25); and internal audit, from D+ (PI-21) to C+ (PI-26).
- ⁵ Report from the Systems and Productivity Improvement Bureau of the DBM. August 25, 2015.
- 6 While such manuals had been drafted in 2010, the DBM is currently revisiting and updating the same in coordination with relevant agencies concerned.
- ⁷ The Kirkpatrick model is a global standard for evaluating the effectiveness of training in terms of four levels: a) reaction; b) learning; c) behaviour; and d) results (from www.kirkpatrickpartners.com)
- ⁸ PEMB assumes this role in lieu of the SPIB, which has incubated internal control and internal audit policies and oversight in the DBM. It is also noteworthy that the SPIB led the implementation of the government-wide Rationalization Program (see Insight from a Junior Leader on Rationalization) to, among others, ensure that the Rationalization Plans of agencies include the organization of IAS/IAU in agencies concerned.

INSIGHT FROM A DBM JUNIOR LEADER

Learning Internal Audit by Doing It

t was like meeting the parents for the first time. I did not know what to expect and how it would go when I was first assigned to the DBM Internal Audit Service (IAS) in 2009.

There were no experts on public sector internal audit in DBM then, and even now. There was only the NGICS to guide the DBM-IAS, which was composed of two divisions: the Management Audit Division and the Operations Audit Division. At present, we are five internal auditors in the IAS, headed by a Director IV and supported by two administrative staff. We did a self-study of the best practices around the globe to educate us on how to do our work. The experience was intense, much like visiting prospective in-laws.

The PGIAM came in 2011. We believed it to be our own 'For Dummies' book—the ultimate guide to the conduct of public sector internal audit. We were too excited that we dived headfirst into the series of lectures and seminars aimed to provide practical skills in what were theorized in the PGIAM. In 2012, we were engaged.

We began the first of three major phases of internal audit— the baseline assessment of internal control system (BAICS). We implemented this system, first in a selected DBM unit in 2012, and then expanding to all units in the central office in 2014. Most of the issues we uncovered during this phase were housekeeping-related. The experience was nevertheless fulfilling when Sec. Butch endorsed the implementation of our recommendation and as the auditees were cooperative in taking the necessary actions.

We accomplished the second phase of internal audit—the strategic planning and the audit engagement planning—on our own, without the aid of consultancy services. This phase is not your ordinary planning session in which the previous year's accomplishments are assessed and the ensuing year's performance targets are identified. With no one to guide us—not even the PGIAM as we found it too generic at times—we dared to explore the world of control risks, significance, and materiality in order to identify and prioritize auditable

By Ma. Russell O. Figuro-Gaces¹

areas for a three-year period. We customized our templates and work papers and set benchmarks for the DBM. We were delighted that our Internal Audit Strategic Plan was approved as a whole by Sec. Butch in 2015.

We have moved on to the third phase: the audit proper, in which we learn the art of internal auditing through the conduct of management audit. Even at this phase, new questions arise, which are mostly related to whether or not we are on the right track.

Just like in a marriage, we recognize that adjustments should be made along the way. Perhaps the PGIAM may be revised or updated to include practical tips in the conduct of internal audit in order to better guide public sector practitioners. To date, there is no government agency in the country that has completed an audit the PGIAM way, and we in the DBM-IAS hope to be the first to come full circle. We would also like to document our practical experience in order to serve as a self-reminder or a reference for others. Given the strong support of top management and the cooperation of our auditees that we have today, I believe we are onto the beginning of a perfect relationship.

Internal auditors are often seen as faultfinders, and not as solution providers and good governance partners. But the internal audit function, when organized and operated in such a manner that warrants efficiency and effectiveness, can help promote transparency and accountability: especially for us in public service who are expected to do more with less, to do the right thing, and to do it properly.

¹ As of this publication, Gaces is an Internal Auditor III of the Internal Audit Service.

INSIGHT FROM A DBM JUNIOR LEADER

Aha Moment on That Thing Called "Internal Control"

ng internal control ay hindi lang pala internal audit (Internal control is not only internal audit)" is one expression of the "Aha!" moments of many of the participants of the PFM Certificate Program. I learn about their realization as I am a trainer on Principles of Internal Control, a topic under the PFM Foundation Track of the program that aims to develop the competencies of PFM staff and practitioners in the government.

The more I listen to them, the more I learn that not all government employees know what internal control is, when and where it is found in their organizations, how it works and why it is enforced. It still remains a challenge to advocate proper understanding by each public servant of their essential roles in the internal control systems of their organizations.

Internal control, it seems, is an unpopular topic among government employees. Their understanding of the concept tends to skew toward the misconception that it is a standalone system in the organization. The concept even confuses and intimidates, making them believe that this expertise is only for external and internal auditors. Internal control is often wrongly associated with and understood as the sole function of internal audit.

This misconception should be addressed because internal control is built in, rather than built on, the organization. Moreover, internal audit only a part of the bigger picture of internal control. We should understand that while the direct responsibility to install, implement, and monitor a sound system of internal control is lodged with the heads of the agencies, each of us plays a significant role in the integrity and effectiveness of internal control systems in our organizations. Our tasks, no matter how mundane they may seem, are vital parts of our agencies' internal controls. Without management's support and the employees' active participation, our offices will be like "sitting ducks," easy and vulnerable targets for fraud, errors, and corruption.

¹ As of this publication, Aromin is Internal Auditor IV of the Internal Audit Service. She is also President of the Budget Union for the Declaration of Genuine Employees' Thrusts.

By Sheryll Grace S. Aromin¹

We should remind one another that internal control is interwoven and embedded in our activities and systems. We likewise need to refresh one another's memories that installing, implementing, and strengthening internal controls are grounded on sound legal bases. We should be cognizant of our role in the internal control systems of our organizations.

With the apparent success of the rollout of the National Guidelines on Internal Control Systems (NGICS) and the installation of internal audit units in almost all government agencies, the next challenge is to amplify the roles of the management and the employees in the design and implementation of internal control systems in their organizations. Levelling the awareness of all government employees as well as their clientele and stakeholders will help make them champions of strengthening their internal control systems.

Further, capacity-building programs, such as the PFM Certificate Program, provide opportunities for awareness and information-sharing through its experiential and reflective learning strategy. This program is a courageous step toward the right direction and a deeper appreciation of the NGICS and the Philippine Government Internal Audit Manual (PGIAM) among the agencies.

I am certain that the next batches of the PFM Certificate
Program's participants will learn the true concept of internal
control and be able to confidently say, "Ako pala ay bahagi ng
internal control ng aming ahensya. (I am part of the internal
control system of my agency.)" That, in turn, will be an "Aha!"
moment for me.

CITIZENS' PARTICIPATION IN THE BUDGET PROCESS

How the Government Empowered the Citizens to Engage the Budget Process

IN A NUTSHELL

- Citizen participation in the budget process leads to a responsive budget allocation, enhances good governance, and improves the delivery of public services.
- In the past, despite a vibrant civil society sector in the Philippines, citizen engagement in the budget process has been limited due to lack of formal consultation mechanisms as well as the overall socio-political environment that constricted the democratic space.
- Since 2010, the Philippines now provides adequate opportunities for citizens to participate in the budget process—ranking 5th in the world in the OBS pillar on public engagement—because of the following reforms:
- Developed the Principles of Constructive Engagement with CSOs to jumpstart the process of creating opportunities for participation in the budget process
- Introduced the Budget Partnership Agreements (BPAs) between agencies and CSOs, a formal mechanism for the latter in budget formulation and execution
- Implemented the Bottom-up Budgeting (BuB) to empower citizens in identifying and implementing poverty reduction projects with their local government units
- COA introduced the Citizens' Participatory Audit (CPA), a mechanism by which CSOs worked with COA in conducting performance audits in several government projects
- Moving forward, the government should further deepen and strengthen citizen participation the budget by considering the following:
- Institutionalize and expand mechanisms like BPAs, BuB, and CPA that widened the spaces for citizen participation in the budget process
- Improve the capacity of agencies to respond to the demands of citizens, e.g., providing information and feedback, and in implementing programs and projects
- Set up participatory mechanisms in the legislation phase of the budget cycle



Empowering Citizens • Citizens' Participation

The GIFT¹ High Level Principles for Fiscal Transparency, which the UN General Assembly adopted in 2012, establishes public participation in the budget process as a civil right. It asserts that "[c]itizens and non-state actors should have the right and effective opportunities to participate directly in public debate and discussion over the design and implementation of fiscal policies."

Governments should provide ample spaces for citizens' participation in the budget process—directly as well as through civil society organizations (CSOs). Aside from participation being a right, it can also enhance the quality of governance and service delivery. Thindwa (2004; as cited in UNDP, 2007) said public participation gives people from the margins of society a voice to influence budgeting and governance in general, making these more responsive to their needs; enhances good governance practices as it makes budgeting more transparent and accountable; and, ultimately, improves the effectiveness of the delivery of services.

To enable public participation, Guthrie (2003; as cited in UNDP, 2007) said that the following pre-requisites must be met: a) a clear legal basis and operational framework, which clearly defines the roles and responsibilities of each party as well as the modes for their interaction; and b) capacity

building interventions, both on the demand (i.e. citizens) and supply (i.e. government) sides. International fiscal transparency instruments—notably, the OBS, the IMF-FTC, and the PEFA—have recently been updated to set benchmarks of the quality of participatory budgeting practices and to measure the extent of public participation globally².

Despite growing global consensus on the potential impact of public participation in budgeting, the OBS 2015 report said that opportunities for such remain inadequate (IBP, 2015). Glaringly, the average score on public participation of the 102 countries surveyed is a mere 25 of 100. Still, the GIFT emphasized that ambitious innovations in participatory budgeting and in fiscal openness as a whole in the last few years came from developing countries such as Brazil, Indonesia, Mexico, Moldova, and the Philippines (Guerrero, 2015)



SITUATION BEFORE 2010

Despite a Vibrant Civil Society, Limited Spaces for Participation in Budgeting

Civil society organizations in the Philippines—composed of non-government organizations (NGOs), people's organizations, cooperatives, trade unions, professional associations, faith-based organizations, media groups, indigenous people movements, foundations, and other citizen groups—are widely seen as among the most vibrant and advanced in the world. The fight against Martial Law and the restoration of democracy in 1986 brought about the broadening of civil society, and a constitutional recognition of the importance of their participation in governance (Magno, 2015). In addition, the government enacted key laws, such as the LGC and the GPRA, that established participation of CSOs in various governance areas.

However, "the democratic space for CSOs has been expanded or constricted through the years depending on the inclinations of those in power (both elected and appointed leaders and bureaucrats), the general political conditions, and the positioning of CSOs with the incumbent political leaders, among other factors (ADB, 2013)." CSOs had to fight more intensely for this space during the Arroyo administration, where political legitimacy issues hounding the incumbent put important policy issues to the back seat. Dressel (2012) nonetheless said that the difficult political environment during the Arroyo administration, as well as the truncated Estrada administration, provided the impetus for "the emergence of a set of core civil society beliefs about combating corruption and promoting good governance."

As early as 1987, CSOs began engaging the PFM process, particularly in the monitoring of local projects as well as in the lobbying for the cancellation of the Marcos regime's onerous debts.³ The difficult period under the Arroyo administration saw the formation of highly technical CSOs and coalitions⁴ that engaged the budget process, particularly in budget legislation (e.g., lobbying in Congress), and, to an extent, budget execution and monitoring (e.g., Road Watch, Philippine National Budget Monitoring Project).

However, the spaces that the government opened for formal CSO participation in the Budget process had remained narrow. Boncodin (2008) pointed out, in particular, that participation during budget formulation is limited: even as NGOs were represented in some policy-making bodies, no formal mechanisms were established to at least consult CSOs during budget preparation. She also noted that inadequate reporting by the government as well as the lack of a citizen-friendly summary or guide on the Budget had limited the ability of CSOs, more so ordinary citizens, to participate.

KEY REFORM INITIATIVES AND ACCOMPLISHMENTS

Creating an Inclusive and Participative Budget Process

"As we establish greater efficiency, integrity, and transparency in government, we must deepen the participation of citizens in the way public institutions operate. Only by doing this can we fulfil the vision of People Power."

President Benigno S. Aquino IIIPresident's Budget Message 2011

As soon as he assumed office, President Aquino (2010) declared the "immediate need to define and institutionalize mechanisms for their effective participation in the planning and budgeting processes." This declaration not only reciprocated the unrelenting support of citizens, including the CSO community, for his good governance campaign, but also recognized the indispensable role of non-government stakeholders in ensuring effective Public Financial Management.

President Aquino emphasized that the agenda of inclusive development through good governance could only be realized by empowering citizens in governance, especially in the PFM process. As he articulated in his Budget Message for fiscal year 2013, empowerment "means recognizing their power over their own government. It means giving them back that power, and, together with them, shaping the destiny of our nation (Aquino, 2012)."

At the start, the Administration had held discussions with CSOs to define the parameters of their engagement in the budget process. The first-ever workshop on CSO participation in budget work resulted in the formulation of the Principles of Constructive Engagement⁵. These principles were adopted later as the Open Budget Partnership's "Declaration of Constructive Engagement". The constructive engagement approach consequently resulted in the introduction of the Budget Partnership Agreement (BPA); Bottom-up Budgeting (BuB); and COA's Citizen's Participatory Audit (CPA), among others.

The revitalized partnership between the government and CSOs, and the introduction of formal mechanisms, quickly put the country on the map as a global best practitioner of participatory budgeting. Based on the 2015 OBS, the Philippines ranked 5th in the world for opening up wide and formal spaces for citizens to engage the budgeting process. From providing "limited" opportunities to the citizens in engaging the budget process in 2012, the country garnered a score of 67 of 100 in 2015 on public participation, which equated to providing "adequate" opportunities to citizens. Such performance was achieved through the following unprecedented reforms in participatory budgeting.

"The DBM continues to find ways to better respond to the call of this administration for people's participation in governance to improve transparency and accountability. Foremost of said efforts is the strengthening of civil society participation in the budget process."

Assistant Director Teresita M. Salud DBM KNOWLEDGE MANAGEMENT AND FISCAL TRANSPARENCY SERVICE

Empowering Citizens • Citizens' Participation • Empowering Citizens

Budget Partnership Agreements

BPAs are legal instruments that define a mechanism for CSOs' formal engagement in budget preparation and execution at the agency level. Under these agreements, active and recognized engagement of CSOs with agencies would help improve the quality of budgetary allocation by identifying inefficient and ineffective programs, refining the geographical distribution of public investments, and improving the delivery of services, among others.

NBM No. 109 first introduced the concept of the BPAs in crafting the agencies' budget proposals, which was piloted in six national government agencies and three GOCCs in preparing the proposed Budget for 2012.⁷ Subsequently, NBC No. 536 increased the coverage to 12 national government agencies and six GOCCs⁸ in preparing the proposed 2014 Budget. Furthermore, NBC No. 539⁹ expanded the BPA mechanism to budget execution by tapping CSOs to provide evidence-based evaluations of the implementation of agencies' programs and projects.

The BPA defines the roles, responsibilities, expectations, and limitations in CSO's participation in the budget process (see first box). It is noteworthy that the BPA emphasizes the need for a rigorous and collaborative analysis of an agency's programs and projects; thus, eligibility of CSOs put premium on those that had previously conducted monitoring, assessment, and evaluation of agency programs and projects. Subsequently, the partnership required agencies to provide information needed by their partner-CSOs (see second box).

Key Elements of BPAs (Per NBC No. 536)

- (i) Roles, duties, responsibilities, schedules, expectations, and limitations
- (ii) Schedules and timelines, including the dates and venue of consultations
- (iii) Communication protocols and identification of NGA/GOCC and CSO counterparts
- (iv) Other qualifying details as mutually agreed upon by the NGA/ GOCC and CSO

Basic Data Accessible to CSOs

- (i) Summary of NGA/GOCC Budget for current year, releases in the immediately preceding year, funds actually obligated or spent in the past three years; and for GOCCs, actual and proposed summary of corporate operating budgets covering five years before the budget year
- (ii) Details of programs, activities, or projects being reviewed or monitored by the partner CSO for the years abovementioned, by activity and allotment class
- (iii) Details of physical accomplishments of specific programs, activities, or projects, to the extent practicable
- (iv) Other pertinent information as enumerated in the BPA

Partner-CSOs' recommendations and proposals, substantiated through rigorous analysis, should then be given priority consideration by the partner-agencies. The BPA process seeks to supplement the ZBB approach and other reforms to improve allocative efficiency at the agency level (see Linking Planning and Budgeting). Moreover, the use of formal BPA does not preclude non-partner CSOs from submitting inputs to agencies; nor are agencies constrained from conducting consultations and other participatory budgeting exercises with CSOs that may not meet eligibility requirements for a formal BPA.

In 2013, following an assessment of the BPA process (ANSA-EAP, 2013), the DBM further improved the BPA process.¹⁰ In preparing the proposed Budget for 2014 and succeeding fiscal years, the agencies were now tasked to submit a new budget preparation form¹¹ to outline feedback and inputs of CSOs on the agencies' major programs and projects, and adjustments to these programs or projects or other feedback by the agencies in response to the inputs of CSOs. CSOs were also enjoined to focus on helping partner-agencies strengthen the linkage between inputs, outputs, and outcomes; identifying poorly performing programs; providing proposals for new or the expansion of existing programs matched with proposals to discontinue or downsize inefficient or ineffective programs. Since the BPA was introduced, the NGAs and the GOCCs entering into BPAs with CSOs has been increasing (see Table 1).

Table 1. NGAs and GOCCs with BPA

Fiscal Years	NGAs	GOCCs
2012	10	4
2013	10	5
2014	18	9

In 2016, the DBM, the Commission on Higher Education and the Philippine Association of State Universities and Colleges (PASUC) introduced the BPA in State Universities and Colleges (SUCs), where the latter consulted their respective stakeholders in formulating their budget proposals for 2017. This process required SUCs to formalize their consultations, organize assemblies, and invite representatives of students, faculty, other staff, and alumni to consult on proposed capital outlays to be prioritized. The SUCs entered into a BPA with their stakeholders, which would outline the roles and responsibilities of the parties, identify documents and references for disclosure, and specify the scope of the projects identified.

Complementary to further strengthening and institutionalizing the formal BPA process, DBM likewise recognized existing consultative mechanisms as avenues for CSO participation in the budget process: the Board of Trustees of the Philippine Commission on Women, the Tripartite Industrial Peace Council of the DOLE, the Sectoral Councils of the National Anti-Poverty Commission, the Philippine Council for Agriculture and Fisheries of the DA, and the Joint Assessment and Planning Initiative of the DOH, among others.

Bottom-up Budgeting

While the BPA process contemplated the participation of more technically capable CSOs, the government also saw the need to establish a mechanism to enable broad-based participation of citizens. Thus, in 2012, the government¹² introduced the BuB¹³ process to enable local CSOs and grassroots communities to engage the national budget process through the LGUs.

Secretary Abad (2014) said BuB sought to induce greater demand for participation in resource allocation from the communities and CSOs that LGUs served, and to push for a more meaningful process of devolution for LGUs (see article on Meaningful Devolution). For the latter, the BuB pushed for greater devolution by incentivizing LGUs to meet performance, accountability and transparency standards and engage citizens thereby preparing LGUs to take on even more responsibility for service delivery. Additionally, BuB aimed at making national government agencies more responsive to the specific needs of the communities on the ground.

Introduced through Joint Memorandum Circular (JMC) No. 1,¹⁴ BuB was piloted during the preparation of the proposed Budget for 2013. The process initially covered 609 cities and

municipalities¹⁵ that were tasked to convene Local Poverty Reduction Action Teams (LPRATs). Led by the local chief executive and composed of both CSO and government representatives, LPRATS formulated Local Poverty Reduction Action Plans (LPRAPs) containing programs and projects that directly address the needs of the poor and marginalized sectors of the LGUs. The LPRAPs should have been formulated through a widely participatory process that involved CSOs and other stakeholders in their respective communities. Moreover, these action plans would have to be consistent with a menu of priority projects for poverty reduction, and should have been endorsed not only by the local chief executive but also by at least three CSO representatives.

Subsequent issuances¹⁶ expanded the coverage of the BuB to all cities and municipalities at the time of preparation of the 2016 Budget, and enhanced the parameters of the process. The key features of the BuB process at this time included the following:¹⁷

Use of Economic and Social Data. As early as the pilot stage, the BuB process required LGUs to collate relevant information, statistics, and other data to inform the poverty reduction planning. These data were to be obtained from the Community-

Citizens' Participation • Empowering Citizens Empowering Citizens · Citizens' Participation

Based Monitoring Systems, and the National Household Targeting System, among other sources of information.

Local CSO Assemblies. Beginning with the preparation of the 2014 proposed Budget, the process required the conduct of city or municipal CSO Assemblies to be facilitated by the DILG and the NAPC. The schedule of the CSO Assembly should be announced and properly disseminated. The Assemblies included an orientation on the role of CSOs in local governance and the rationale and process of the BuB; the election of LPRAT representatives; the reporting of the status of BuB projects; a poverty situation analyses, among others.

Composition of LPRATs. Beginning with JMC No. 2, LPRATs were to be composed of CSO co-chairpersons, who were on equal footing with local chief executives. Moreover, JMC No. 3 instituted the process of electing CSO representatives to the LPRAT equal the number of government representatives. The CSO co-chairperson as well as the CSO signatories to the LPRAP were to be elected by the CSO Assembly from among the elected CSO representatives (see box).

Composition of LPRATs

- (i) Chairperson: Local Chief Executive
- (ii) Co-Chairperson: CSO Representative elected by the CSO Assembly
- (iii) Overview of Members (see JMC No. 6 for details)
 - a. Government Sector Representatives from the LGUs and NGAs
 - b. CSO Representatives (who are residents of the city or municipality and must not be elected officials or their immediate relatives and LGU employees)
 - c. Representative from the business sector
 - d. LPRATs should also be composed of at least 40 percent women

"Initially, the relationship between local chief executives and local CSOs in many areas were combative since many mayors were used to being the sole decision maker. After several cycles of BuB during which national government strictly enforced the participation conditions of the program, many mayors have come to realize that participation is good politics, and now have good relations with the CSOs involved in BuB."

Assistant Director Patrick Wilson O. Lim DBM FISCAL PLANNING AND REFORMS BUREAU Harmonization with Local Development Planning. The

BuB process applied in the formulation of the 2016 Budget included efforts to harmonize the planning processes involved in BuB, the National Community-Driven Development Program (NCDDP),¹⁸ and local development planning. First, in the case of cities and municipalities undertaking the regular BuB process, LPRATs were institutionalized as a committee of the Local Development Councils (LDCs). Second, for those undertaking the enhanced BuB process (see below) as well as the barangay-level planning, the BuB process itself was integrated into the city or municipal planning process via the Enhanced LDCs.

Linkage with Community-Driven Development. An enhanced BuB process was introduced in preparing the 2015 Budget for municipalities that had graduated from, or were currently implementing NCDDP. In this case, the LPRAT was to be composed of 10 government representatives from the Enhanced LDC,¹⁹ five Barangay Development Council (BDC) vice-chairpersons selected through the NCDDP, and five CSO representatives in the Enhanced LDC who were elected during the CSO assembly. At this time, the LPRAT served as the technical working group of the Enhanced LDC, which formulated the LPRAP and other plans²⁰ for approval by the Enhanced LDC.

Project Menu. When BuB was piloted in 2012, the national government generally only funded LPRAPs selected from a limited menu of 26 programs and projects implemented by eight departments and two GOCCs. The menu has been expanded to 38 programs and projects implemented by 10 departments, two GOCCs,²¹ and three attached agencies.²² Even so, LPRAPs could include programs and projects outside the menu but would be for the LGU's implementation through its counterpart funding. Moreover, LGUs with proven capability and that meet good governance standards were likewise tapped to implement key BuB-funded projects supported by funding from the national government.²³

"BuB is one trailblazing reform that changed the status quo in the planning, budgeting and project management in the government. It has empowered people's organizations and CSOs in addressing their plight by providing not just the mechanism but most importantly the financing for people initiated programs and projects which directly address their needs and aspirations."

Director Isabel C. Taguinod DBM-REGIONAL OFFICE II

Good Governance. Since the BuB process was introduced in 2012, it sought to incentivize LGUs that adopt good governance and financial responsibility safeguards. For one, funds for BuB projects of an LGU would be released only if it passed the Good Financial Housekeeping component of the Seal of Good Local Governance; substantially implemented of its PFM Improvement Plan (see Meaningful Devolution); provided the required counterpart funding through its Annual Budget; submitted proper financial and physical accomplishment reports for projects in previous years; and enabled meaningful CSO and community participation throughout the BuB process;²⁴ among other conditions.

Monitoring. Beginning with the 2013 Budget, BuB was expanded to the budget execution and accountability phase by tasking the LPRATs to convene quarterly to discuss and assess the status of the BuB projects' implementation, and to submit quarterly accomplishment reports to the RPRATs and the concerned regional office of the participating national government agencies. As mentioned earlier, CSO Assemblies should include a reporting on the status of the BuB projects. In 2015, the government launched the OpenBuB.gov.ph to serve as a transparency and monitoring and evaluation portal for the BuB, where projects were geotagged and their status updated regularly.

Table 2.	BuB in Numbers

Fiscal Years	LGUs Covered	CSOs Engaged	Budget Allocation
2013	595	2,975	Php 8 billion
2014	1,226	12,250	Php 20 billion
2015	1,590	23,850	Php 20.9 billion
2016	1,514	22,710	Php 24.7 billion

On BuB's third year of implementation, the GIFT cited the reform as one of the innovative cases of public participation in the budget process across the globe. The BuB was chosen along with four other countries which was awarded

the GIFT #BestPractices during the GIFT sessions at the Open Government Partnership (OGP) annual summit in Mexico City. According to GIFT, through BUB, "[c]ivil society representatives are selected in an all-inclusive assembly and join government officials in a planning committee to identify the projects to be funded (GIFT, 2015)."

Along with the GIFT citation, the Open Government Awards conferred BuB with one of 3 Gold Award in 2014 for its "radical attempt to empower citizens and at the same time shift how government operates."

"Through BuB, people suffering from poverty who can be found in the bottom portion of the social and economic strata are given a new hope in life. It uplifts people's spirit by empowering them to improve their own lives. More than the economic gains, BuB gives them dignity."

Dir. Gary R. Martel DBM-REGIONAL OFFICE XI

Barangay BuB

In 2015, learning from the experiences of BuB for cities and municipalities, as well as the NCDDP program, the government began laying the ground for BuB at the barangay level or Barangay Bottom-up Budgeting (BBuB).

Envisioned to be a performance-based direct download to barangays, BBuB began with an assessment of all 42,036 barangays on good governance conditions and the capacity to implement projects. The good governance conditions included the Seal of Good Financial Housekeeping, the presence of a Barangay Development Plan, and the conduct of the scheduled Barangay Assemblies. For the capacity to implement projects, barangays were scored according to leadership, track record and public financial management. Following these, JMC No. 8, issued in 2016, laid out the process for identifying the first batch of barangays to be covered in 2017. Identified projects should be in line with the delivery of basic barangay service and facilities and in support of disaster risk reduction and management.

Empowering Citizens • Citizens' Participation

Citizen Participatory Audit

The COA, in partnership with the Affiliated Network for Social Accountability in East Asia and the Pacific (ANSA-EAP) with support from the Australian DFAT, launched the CPA in 2012. The CPA opened up the technical audit system to CSOs and private professional organizations as members of the audit teams led by COA. The reform strategy and audit technique upholds the people's primordial right to a clean government and the prudent utilization of public resources. It is founded on the premise that public accountability can prosper only with a vigilant and involved citizenry.

The CPA's first phase covered the audit of selected infrastructure projects. ²⁵ CPA teams composed of COA auditors and CSO-nominated-and-COA-authorized or -deputized individuals were capacitated on how to conduct performance audits. Citizen participation in the work of COA was not limited to COA-led audits—it also took in the form of citizen feedback of red flags in the implementation of government projects. Through *i-Kwenta.com*, citizens could report Fraud Audits and volunteer to be part of the CPA. Aside from being a feedback portal, i-Kwenta.com also served as a knowledge-sharing site as it featured the reports from previous rounds of the CPA, along with learning manuals and other audit-related materials.

Moving towards institutionalization and mainstreaming of the CPA, COA established the Project Management Office (PMO) under the office of the Chairperson.²⁶ The PMO was designated as the lead office for projects in COA that were financed or assisted by foreign donor agencies. One of the PMO's functions²⁷ was to serve as a coordinating body within the Commission and the external stakeholders on all matters related to reform projects, such as the CPA.

The CPA led to immediate positive impact in project or program implementation and facility operation since the presence of the citizen-partners in the audit teams sent a very strong message that became the source of inspiration and pressure. Because of these feats, the CPA garnered the Open Government Partnership (OGP) Bright Spots Award in 2014. This recognizes the innovations of governments in the OGP that increase public representation and improvement of government responsiveness.

COA has further expanded the coverage of CPA through the assistance of several development partners. With

funding support from DFAT and the World Bank (WB), COA implemented the second phase of CPA in 2014. Under this phase, the CPA was expanded in scope to cover majority of COA's Regional Offices and the Audit Group of the Department of Public Works and Highways, focusing in Farmto-Market Roads projects in various regions using geotagging technology²⁸. The WB also provided CPA teams with training on data analytics and visualization which enabled them to synthesize and laymanize the CPA reports and develop People's CPA reports.

Through the assistance of the Making All Voices Count, COA was able to include the audit of Disaster Risk Reduction and Management activities of selected LGUs, and the Water, Sanitation, and Hygiene (WASH) program in public schools of the Department of Education.

"COA's experience with the CPA project has successfully developed models by which citizens can take part in the public sector audit process. This reform strategy reveals that even when two groups—state auditors and civil society groups—have different viewpoints, they can still work together to achieve shared goals and aspirations: to make sure that government agencies economically, efficiently and effectively implement programs to obtain the desired outcomes."

Chairperson Michael Aguinaldo COMMISSION ON AUDIT

Institutional Support to Participatory Budgeting Initiatives

The government, through the DBM, put in place technical teams that supported citizens' participation in the budget process. The DBM organized units to support public participation: the CSO Desk that served as official liaison with CSOs and other citizen groups and administered the implementation of BPAs; the Reforms and Innovations Delivery Support Unit that supported the implementation of the BuB; and the Public Information Unit that worked with mainstream media as well as with citizens through social media. The DBM also introduced a new Budget Preparation Form (Form D), through which the agencies identified the proposals of CSOs through BPAs, the BuB, and other participatory mechanisms, and how the agencies decided on such proposals. Moreover, DBM conducted briefings and consultations for CSOs on budgeting matters, such as the annual consultation with CSOs on the proposed Budget.

CHALLENGES AND MOVING FORWARD

Institutionalizing and Deepening Participation in the Budget Process

"The DBM initiated many important governance reforms in the past six years to promote transparency, accountability, and people's participation. The widest reaching of these is BuB. BuB enabled thousands of local CSOs in the country's towns and cities to participate in identifying their area's priority anti-poverty projects, which would then be included in the budget of the national government. BuB advanced people empowerment, transparency and government responsiveness. Local CSOs often said, 'Sa wakas, pinapakinggan kami ng gobyerno.'"

Executive Director Sixto Donato C. Macasaet

CAUCUS OF DEVELOPMENT NGO NETWORKS (CODE-NGO)

BPAs, the BuB, and other reforms introduced by the Aquino administration paved the way for the country to be hailed as one of the global leaders in public participation in the budget process. However, the 2015 OBS noted key weaknesses in the government's participatory budgeting practices.

First, the new mechanisms introduced by the executive branch, while already instituted the processes of budget formulation and implementation, were not backed by a more permanent policy mandate. Without laws governing these programs, subsequent administrations would still have to issue continuing policy at the least, or could deprioritize or eliminate participatory governance, at the worst. Several bills were filed in Congress to institutionalize participatory budgeting, including the Public Financial Accountability Act (see Proposed Public Financial Accountability Act) as well as the proposed Budget Deliberation Act.²⁹ Pending these measures, CSOs, LGUs, and other stakeholders who engaged and benefitted from these processes would need to provide the necessary political support and demand to sustain these reforms.

The second set of weaknesses underscored in the 2015 OBS pertained to the capacity of the bureaucracy to keep up with the increasing demands from citizens to participate in budgeting. One such gap was the insufficient feedback given by the government to citizens on how their inputs were considered. Another weakness emphasized was the ability of the agencies to efficiently and effectively implement programs and projects identified through participatory budgeting. On the flipside, the capacity of CSOs to participate in a sustainable manner must also be improved.

The Future of the BPAs

BPAs introduced an evidenced-based participatory budgeting process that likewise hinged on mutual accountability of both the agencies and CSOs (see Table 1). However, difficulties in implementing the BPA process by both government and CSOs were identified, including: the dearth of CSOs that could meet the registration, accreditation, and other requirements to qualify as a BPA partner; the capacity of CSOs to undertake evidence-based evaluations of the agencies' programs and projects; the inability of the agencies to readily give the information required by CSOs; as well as agencies' poor performance in providing feedback to CSOs on how their inputs were considered. In addition, ANSA-EAP (2013) noted that implementation of the BPA in the early years did not provide enough elbowroom for CSOs and citizens to come up with sound recommendations or assessments on agencies' budget proposals.

Moving forward, DBM should measure the different levels of CSO and citizen engagement in agency budget preparation and implementation, and apply policies or interventions based on those benchmarks. Agencies should likewise be further capacitated and incentivized to improve their engagement with CSOs and citizens, whether through the BPA or their existing mechanisms. A key element that should be strengthened is the feedback loop to and from stakeholders.

Improving and Institutionalizing BuB

Participation of CSOs in the BuB is likewise on an upward trend. The demand to participate did not emanate from citizen groups alone as LGUs realized they needed to engage CSOs in order to access greater resources from the national government. However, an assessment of PIDS in 2014 point to some key gaps. First, as in the case of BPAs, delays in

Empowering Citizens • Citizens' Participation • Empowering Citizens

the release of the guidelines for BuB gave CSOs and LGUs limited time to prepare their respective LPRAPs; this has been addressed with timelier release of the guidelines. Second, with the uneven rate of CSO participation across LGUs, PIDS recommended the mapping of CSOs in LGUs with scant participation in order to identify and engage existing citizen groups in their respective localities. Meanwhile, to manage the over-representation of some CSOs from the same sector, which caused imbalance in the types of projects identified, federations of CSOs could be explored. These efforts should be matched with continuous capacity-building of both LGUs and CSOs.

Another key weakness that hampered the BuB lay in the actual implementation of programs and projects identified through the process. Data from the OpenBuB portal (see table) shows the slow progress on the completion of projects. One of the factors that hindered the implementation of projects was the transfer of funds from NGAs to implementing LGUs. To facilitate fund transfer, the government had started the direct downloading of funds to LGUs by lodging the BuB funds for road infrastructure to the Local Government Support Fund (see Meaningful Devolution).

The PIDS assessment likewise pointed out the need to review whether BuB was achieving its expressed goal of alleviating poverty at the grassroots. At this time, such assessments would be difficult to undertake due to the absence of quality data at the municipal and sub-municipal level. The BuB guidelines emphasized the need to use data from community-based monitoring systems—or to install or strengthen such systems if these were weak or not present—in determining the projects to be funded and implemented. Nevertheless, it is imperative to ensure that pro-poor projects are prioritized, implemented, and monitored for results.

Overall, to maximize the potential of the BPAs and BuB as mechanisms to enable citizens to oversee the implementation of the Budget, several measures could be implemented. For one, continuous capacity-building activities for both agencies and CSOs to provide oversight should be conducted and strengthened. For the former, the capability to provide information and documents needed by CSO partners and to coordinate effectively should be improved. For the latter, the capacity to analyze budget information, monitor project implementation, among others, should be addressed given financial and other practical limitations.

Table 3. Status of BuB Projects as of 4th Quarter of 2015

Year	Total Projects (as per GAA)	% of Completed and Ongoing Projects
2013	5,890	75.72
2014	22,879	68.80
2015	14,300	36.82

*as of 4th Quarter of 2015 | Source: openBuB.gov.ph

Beyond the Executive: Participation in Oversight

The results of the 2015 OBS also showed that while the Philippines managed to move up the ranks of countries in terms of participatory budgeting, the most progress was concentrated in the executive branch via the BPAs and BuB. In contrast, participation during budget legislation and audit remained inadequate³⁰. The OBS noted, for instance, that there were limited opportunities for CSOs to testify during Budget hearings in Congress. Similarly, even if COA had instituted the CPA and other mechanisms to engage the public in the audit process, these were still limited in scope. In both cases, as in the case of participatory budgeting systems of the executive, feedback provided to citizens on how their inputs were used remained limited, although mechanisms, such as COA's i-Kwenta, had been introduced. Specifically on the CPA, the COA must continue institutionalizing the reform and expand its rollout to more programs and projects. Overall, Congress and COA should provide ample opportunity and identify strategies to complement the Executive's efforts to increase the voice and stake of ordinary citizens in the budget process.

"Citizen engagement is integral to better decision making, better planning, better budgeting, better expenditure and better accountability.

If we are to sustain and surpass this trajectory of citizen engagement in open budgeting where the Philippines is an acknowledged leader, we have to begin to put objective measures and milestones to this twin strategy of participation and performance."

Assistant Secretary Maxine Tanya M. Hamada
DBM BUDGET PERFORMANCE MONITORING
AND EVALUATION GROUP

NOTES

- ¹ See End-Note #1 of the article on Fiscal Transparency for background information on GIFT.
- ² The 2012 edition of the OBS, for the first time, included 13 survey questions on public participation; this has since been increased to 16 in the 2015 OBS. The IMF FTC and the PEFA likewise added items or dimensions that measure the extent of public participation in budgeting.
- ³ Beginning with the Concerned Citizens of Abra for Good Governance, which entered into a memorandum of agreement with the NEDA and DBM, to monitor Community Employment and Development Program projects in the province, as well as the Freedom from Debt Coalition, which was formed to lobby against the onerous debts incurred by the Marcos regime.
- ⁴ The Transparent Accountable Governance program of the Philippine Governance Forum supported the formation of consortium of CSOs who covered the engagement of the various stages of the budget cycle. The Budget Watch initiative/Budget Advocacy Group, spearheaded by the International Center for Innovation, Transformation, and Excellence in Government (INCITEGov); and the Alternative Budget Initiative (ABI), which was initiated by Social Watch Philippines (SWP). Both were notably spearheaded by former government officials.
- ⁵ Principles of CSO Engagement as discussed in NBM No. 539
- ⁶ The Declaration was signed in September 2010 by DBM Secretary Florencio B. Abad, representatives from Congress, as well as representatives from CSOs, among others.
- ⁷ The Memorandum was issued on February 17, 2011 and piloted BPAs in the DA, DAR, DepEd, DoH, DPWH, DSWD, NFA, NHA, and NHMFC.
- 8 Issued on January 31, 2012, with the following agencies added: DENR, DILG, DoJ, DOLE, DOT, DOTC, LRTA, NEA, and NIA
- 9 Issued on March 21, 2012
- The modifications were effected through the National Budget Calls for the particular proposed Budgets to be prepared, though NBC Nos. 536 and 539 remained in effect as the framework for the BPA process.
- ¹¹ Summary of RDCs/CSOs Feedback on Agency Major Ongoing Programs and Projects; form C in the preparation of the 2014 and 2015 Budgets. For the preparation of the 2016 Budget, the feedback from CSOs was unbundled into a separate form (Form D).
- Through the Cabinet Clusters on Human Development and Poverty Reduction (HDPR), and on Good Governance and Anti-Corruption; specifically, the DBM, DILG, DSWD, and the National Anti-Poverty Commission (NAPC)
- ¹³ For a time (during the implementation in 2013), the BuB was called the Grassroots Participatory Budgeting Process (GPBP). The government, however, reverted back to the use of BuB given its name recall.
- 14 Issued on March 8, 2012 by DBM, DILG, DSWD, and NAPC
- ¹⁵ Identified by the HDPR Cluster as focus LGUs based on poverty incidence and magnitude.
- ¹⁶ JMC No. 2 on implementation and monitoring of BuB projects in 2013, issued on December 19, 2012; JMC No. 3 on the 2014 Budget preparation, issued on December 20, 2012; JMC No. 4 on the 2015 Budget preparation, issued on November 26, 2013; JMC No. 5 on the 2016 Budget preparation and succeeding years; and JMC No. 6 on the implementation of BuB projects for 2015.
- $^{\rm 17}$ The processes described in the succeeding paragraphs are based on JMC No. 6 unless otherwise stated.
- ¹⁸ Implemented by the DSWD with the support of the World Bank, the NCDDP—an iteration of the Kapit-Bisig Laban sa Kahirapan – Comprehensive and Integrated Delivery of Social Services (KALAHI-CIDDS)—seeks to improve the access of citizens to basic services through promoting inclusive local planning, budgeting, implementation and disaster risk reduction and management.
- ¹⁹ In addition to the regular LDC members (mayor, all barangay chairmen, the chairman of the committee on appropriations of the sanggunian,

- the congressman or his representative, and NGO representatives), the Enhanced LDC includes the vice chairs of the barangay development councils elected through NCDDP, at least five CSO representatives elected during the CSO Assembly, and a representative from a local business group.
- ²⁰ Comprehensive Development Plan, Local Development Investment Plan, Executive-Legislative Agenda, and Annual Investment Plan
- ²¹ DA, DAR, DoE, DENR, DSWD, DoH, DepEd, DILG, DoLE, PhilHealth and NEA. JMC No. 1 allowed LGUs to identify proposals outside the menu, subject to the determination of HDPRC and DBM if these can be accommodated by national government agencies.
- ²² In addition to those listed in footnote no. 21: DTI, DOT, TESDA, NAPC, NCIP, NIA, but excluding PhilHealth
- ²³ Community-Based Monitoring System and Community Food Production, Basic Education, Health, Disaster Risk Reduction Management, Local Roads, Water Supply, Irrigation, and Other Local Projects. In the 2015 Proposed Budget, a total of P11.7 billion under the Local Government Support Fund was earmarked for such BuB projects.
- ²⁴ LGUs are required to submit documentary proof (attendance sheets, photos, minutes or highlights, etc.) of the CSO Assembly, LPRAT preparation of the LPRAP, and quarterly LPRAP meetings to report on projects' status.
- ²⁵ Namely, the Caloocan-Malabon-Navotas-Valenzuela (CAMANAVA) Flood Control Project of the Department of Public Works and Highways, the Solid Waste Management Program (Garbage Sweeping and Collection) in Quezon City and the barangay health centers located in barangays with Conditional Cash Transfer beneficiaries in Marikina City
- ²⁶ Through COA Resolution No. 2014-002
- ²⁷ Other functions of COA's Project Management Office include: (1) providing timely relevant and accurate information to COA and its government partner agencies to facilitate decision-making; (2) coordinating resources within COA and stakeholders to support project planning and implementation; (3) monitoring and updating plans and status reports of project implementation and progress and; (4) performing other functions the Chairperson may assign.
- ²⁸ The World Bank, in particular, has provided technical assistance in Geotagging training and creation of the Geostore, a computerized system for storing geotagged data and other reports, a work space for audit teams to facilitate analysis and report preparation, and a medium for public viewing of geotagged data and results of audit (when the data and reports are made public).
- ²⁹ House Bill (H.B.) No. 4113, the recommended bill from the House Committee on People's Participation after deliberating on H.B. No. 283 by Representatives Cresente Paez, Anthony Bravo, and Ma. Leonor Gerona-Robredo. Similar bills have been filed in the Senate by: Senator Teofisto Guingona III CSOs' Participation in the National Budget Process Act (Senate Bill or S.B. No. 75), Bottom Up Budgeting Act (S.B. No. 1524), and Grassroots Participatory Budgeting Act (S.B. No. 2388); and Senator Jinggoy P. Ejercito-Estrada People's Participation in the National Budget Process Act of 2013 (S.B. No. 1285).
- ³⁰ The Philippines scored 67/100 overall on public participation, ranking it 5th in the world. Drilling down further, the Philippines actually ranked 1st in the world, with a score of 86/100, if only the questions on participatory budgeting by the Executive is considered. In contrast, the Philippines scored only 47/100 and 59/100 in questions regarding public participation by the Legislature and the Supreme Audit Institution, respectively.

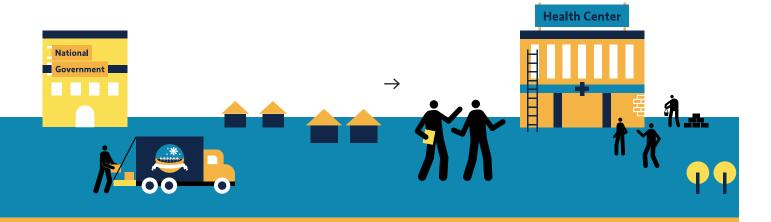
Empowering Citizens • Citizens' Participation Citizens' Participation • Empowering Citizens

HOW BOTTOM-UP BUDGETING EMPOWERED CITIZENS

In 2010, the administration began to open up the budget process to the participation of citizens, including civil society organizations (CSOs). It established formal mechanisms for participatory budgeting, such as the Bottom-up Budgeting (BuB), the Budget Partnership Agreements, and COA's Citizen Participatory Audit. Through these mechanisms, the Philippines ranked 5th in the world for participatory budgeting as per the 2015 Open Budget Survey.

BuB was the most notable among these reforms. It empowered people in the grassroots with a greater voice and stake in crafting and implementing the National Budget. It also supported meaningful devolution by incentivizing LGUs to adopt good governance standards and engage their citizens.





CSO Assembly

BuB requires LGUs to hold CSO assemblies open to all CSOs in the locality. The assembly is conducted to: 1) select the CSO representatives to the Local Poverty Reduction Action Team (LPRAT); (2) discuss their locality's poverty situation; (3) identify projects to propose to the LPRAT and; (4) discuss the status of ongoing BuB programs and projects.

Identification of Poverty Reduction Programs

The LPRAT, composed of equal number of representatives from the LGU and CSOs, convenes a series of workshops to formulate their LGU's Local Poverty Reduction Action Plan (LPRAP). The LPRATs may choose from a menu of programs and projects in developing an LPRAP that suits their locality's poverty situation.

Submission of Proposed Programs and Projects

The LPRAP must first be signed by at least three CSO members of the LPRAT before it may be considered for funding in the National Budget. These plans are submitted to the Regional Poverty Reduction Action Team (RPRAT) for checking and validation.

Funding the Programs and Projects

The respective RPRATs and the National Poverty Reduction Action Team (NPRAT) review and approve the proposed programs and projects. Once approved, these projects may be funded in the Budget, through either of the following:

- Integration to the budget of participating national government agencies that will implement the projects (e.g., Department of Health for health facilities)
- Direct download to LGUs for implementation, provided that they have:
- Seal of Good Financial Housekeeping
- Proof of progress in the Public Financial Management Improvement Plan
- Timely implementation of past BuB projects

LGUs are also required to provide counterpart funds for the

Project Implementation

CSOs and citizens continue to be engaged during the implementation of BuB projects:

- CSO members of the LPRAT can observe the procurement of BuB projects.
- A group composed of LGU and CSO representatives visit BuB project sites for monitoring.
- Quarterly LPRAT meetings about the progress of BuB projects are conducted.
- Reports on the progress and status of all BuB programs and projects are submitted and posted online at OpenBuB.gov.ph.

implementation of the project.

INSIGHT FROM A DBM JUNIOR LEADER

The Bottom Line of BuB

y first impression of handling an agency that implemented a BuB project would entail the regular tasks of a budget analyst like me. I was mistaken. I thought I would not be involved in targeting the areas where BuB projects would be implemented because the agencies' regional offices do just that. I also thought that my skills and expertise would not be needed to do budget attribution since the agency identifies the components of a project or a program that would be undertaken under BuB. I thought it would be easy.

Like other reforms, BuB experienced birth pains, facing seemingly insurmountable challenges. There were cases when the projects identified by LGUs in their Local Poverty Reduction Action Plan (LPRAP) would be disapproved for not including them in their Annual Investment Plans. In other cases, projects would not correspond to their development needs as identified in the LPRAP workshops. At other times, some LGUs would not receive information from their NGA counterparts that there had been changes in their proposed projects. The attendance of civil society organizations (CSOs) in the planning workshops had tended to be uneven. Some project proposals would not be as detailed as needed.

LGUs had also proposed projects that were not in the BuB funding menu: even as those projects would benefit their constituents, they would be disapproved. Other proposals would fail to meet the minimum requirements set by the NGAs, apart from the LGUs' incapacity to provide counterpart funding. To address these challenges, coordination meetings were conducted with the NGAs. These meetings resulted in this consensus, as recommended by DBM: work within the menu and follow the criteria set by the NGAs.

In the following years, the stakeholders became more receptive to the process. The menu for developmental projects was expanded to be more responsive to the needs of the communities. Discussions were held about including more BuB projects in an agency's budget program for the year 2017 to encourage the CSOs to participate fully in prioritizing and

¹ As of this publication, Mendoza is a Senior Budget and Management Specialist of the Budget and Management Bureau for Food Security, Ecological Protection, and Climate Change Management Sector.

By Vanessa R. Mendoza¹

implementing the projects in the communities. Implementing the BuB had not been easy. The guidelines issued and the series of workshops conducted to educate the stakeholders about the reform seemed inadequate to encourage them to participate. We need time to capacitate them in terms of complying with the process and the requirements. We need time to get the stakeholders—the government and the CSOs— to internalize the values and principles of the BuB.

Moreover, an effective monitoring and feedback system should be in place so we could measure the real success of the implementation. A strong network of CSOs should also be created; and government leaders should ensure that the guidelines are followed and project implementation is managed as well.

Even as it is hailed as a best practice in fiscal transparency, the story of the BuB does not end here. While I did not see firsthand the implementation of projects at the grassroots, the feedback of the stakeholders made me more open and receptive to change. "Hindi sayang ang bawat piso ni Juan," so to speak, when the financial and physical targets of projects were being met, and when they did, I would recommend the continuation of such projects. The BuB had been one of the meaningful undertakings in reaching out to our fellow Filipinos in the poorest communities.

BuB is an extraordinary reform. The next administration should continue to support it. BuB promotes transparency, accountability, and responsiveness to the needs of the poorest LGUs and their communities. Likewise, it helps achieve convergence among the stakeholders. It strengthens the capacity of the LGUs to make better plans, ensure that the budget achieves the targets, and effectively implement projects. Through the BuB, we institutionalize the participation of all stakeholders in the budget process.

How BUB helped weave a Davao family together

Based on anecdotes contributed by Director Gary Martel of the DBM Regional Office XI

A year ago, the Almagro family of Sitio Lubo in Santa Cruz, Davao del Sur was on the brink of falling apart.

Dennis and Jocelyn, parents to four children, would often fight over their failure to pay bills and to put enough food on the table. It did not help that despite being too hard-up to buy basic needs, Dennis would kill time drinking with his neighbors and playing tong-its: a card-based game that involves money which, albeit of little amount, could have bought them a kilo of rice.

Dennis' gambling and drinking problems would have turned for the worse if not for a livelihood project that rang its curtain up in May last year.

The project, funded through BuB, was among those approved for funding under the 2015 Budget. Confident that their curtains—woven with buoyant hues and patterns—could compete with the more commercially available ones, the local Curtain Producers Association (CPA) proposed for funding for sewing machines, threads and textiles, and other materials needed to increase their production.

On May 5, 2015, the Department of Labor and Employment, through the local government of Santa Cruz, turned over to CPA 11 sewing machines, 32 rolls of plain cloth, and 35 rolls of printed cloth, and other tools and raw materials needed for making the curtains. All in all, the project cost P300,639.00.¹

The increased volume in demand and production of the curtains gave Jocelyn and Dennis an opportunity to earn bigger. Together with their 41 other residents who are CPA members, they took turns in producing curtains. Seamstresses like Jocelyn get P300 for sewing an average of 50 standard curtains a day, and her husband Dennis, P840 for cutting 12 bundles.

Introduced in 2012, BuB revolutionized budgeting by giving people a greater stake in budgeting. This rules-based mechanism ensured that a significant part of the people's taxes would fund the needs that communities themselves chalked up and proposed through the CSOs. Ermie Lyn Gerona, BuB focal person for Santa Cruz town, saw how the initiative helped communities help themselves to break free from an entire life of poverty. "BuB not only made them productive, but also proud of what they have contributed both to their families and their communities," she said.

In the case of Jocelyn and Dennis, the project tacked the loose seams and stitches that could have ripped their family apart. They do not bicker over unsettled bills anymore, and their earnings are now more than enough to live more comfortably than before. On weekends, they would even bring their children and grandchildren to picnics.

Indeed, through BuB, people who lie at the bottom pit of the society found a renewed hope to improve their lives. Beyond gains in terms of economic progress, the Almagros and other BuB beneficiaries gained dignity.

¹ Of the total amount, P261,426.00 was proposed by the local government unit and P39,213.00, by CPA, the civil society counterpart.

Conclusion

"Improving fiscal transparency has been a priority in the Philippines over recent years. The government's [PFM] reform strategy has helped initiate a wide variety of reforms, which are beginning to bear fruit. In light of this, the evaluation against [the IMF Fiscal Transparency Code] is broadly favorable."

IMF Fiscal Transparency Evaluation
June 2015



CONCLUSION

The main challenge for the new President and his Cabinet lies on building on the gains in the last six years in order to ensure his government can bridge more Filipinos to self-sufficiency; tackle the new and even more complex challenges to sustainable development; and ease the manner of doing business to attract robust investments from here and abroad. In other words, the next leadership must ensure more Filipinos, regardless of birth, gender, and origin, will share in the country's progress.

The National Budget will continue to be at the center of achieving such progress.

Because of the reforms implemented so far, the new administration will inherit a much better PFM system: one that underscores the need to spend within means, invest in the right priorities, deliver measurable results, and empower citizens. However, six years is too short a time to bring irreversible progress. Much remains to be done in the government's continuing effort to build a modern, world-class, and responsive system in managing the people's taxes.

The new President and his socioeconomic team—in particular, the new Budget and Management Secretary, who will undeniably play a lynchpin role in the pursuit of further PFM and broader governance reforms¹—are expected by the people to sustain and expand the gains over the last six years, and decisively address lingering gaps or new challenges. The chapters and articles of this publication, hopefully, provide the next administration with key pointers for reflection and action as it crafts the next phase of the PFM reform agenda. This concluding chapter synthesizes the challenges that cut across the various reform areas and identifies possibilities for further reform.

A RECAP OF ACCOMPLISHMENTS THUS FAR

A New Baseline for Efficient, Effective, and Open PFM

No less than recent independent international evaluations of the Philippines' PFM system—notably, the draft 2016 PEFA assessment, the 2015 IMF FTE, and the 2015 OBS—highlight significant progress in various areas, as discussed throughout the chapters of this publication and in this concluding chapter.

It is worth highlighting that the draft PEFA assessment—a comprehensive evaluation that cuts across all phases of the PFM cycle—saw marked improvements beginning in 2010: of the 28 indicators of the PEFA framework, the Philippines is now rated "A" or "B" in 17, from just eight in 2010 (see Table 1). Bold improvements in the transparency of public finances, the stronger link between development strategies and performance goals with expenditures, and the streamlined budget execution process made these gains possible: gains which were also observed by the IMF FTE and the OBS.



PEFA Distribution of Ratings by Indicator (Using 2010 Framework)

Core Dimensions of Performance	A/B		C/D		Total	
	2010	2016	2010	2016	Indicators	
Credibility of the Budget	1	1	3	3	4	
Comprehensiveness and transparency	3	5	3	1	6	
Policy-based budgeting	1	2	1	0	2	
Predicability and control in budget execution	2	6	7	3	9	
Accounting, recording, and reporting	0	1	4	3	4	
External security and audit	1	2	2	1	3	
TOTAL	8	17	20	11	28	

Source: 2016 PEFA Assessment (draft as of May 25, 2016)

Results of budget reform

Table 1.

The new administration may hinge on these accomplishments brought about by the bold budget and management reforms over the last six years:

Better financial health by spending within means - Strategies to consolidate revenue collection, resource allocation, and debt management resulted in a more sustainable Budget, a more credible Budget forecast in the medium term, and a greater budgetary space to fill the gaps in social and economic development. Bold efforts to improve tax collections resulted in increased revenues without imposing new tax burdens on the people, save for the long-overdue reform of sin taxes on tobacco and alcohol. Through its debt management strategies, the government progressively reduced its debt stock in proportion to the GDP, towards below 40 percent by 2017. These efforts also cushioned the economy from external shocks and, more importantly, gained the renewed confidence of investors as evidenced by the investment-grade credit ratings. Moreover, the government managed to broaden the fiscal space and nearly-double the Budget in just six years.

Greater strides in attaining progress by investing in the right priorities – The government ensured that public funds only go to programs and projects that address long-standing constraints to social and economic progress. By scrutinizing programs and projects for impact, fostering

collaboration among the implementing agencies to achieve shared outcomes, ensuring that the budget responds to the pressing needs of sectors and geographic areas, and establishing a more precise estimate of overheads to make way for a bigger fiscal space, the government was able to increase socioeconomic spending to P65 of every P100 of the Budget, and infrastructure to 5 percent of the GDP. The result: classroom gaps were closed, the entire national road network was finally paved, universal healthcare was pursued, and the economy's major drivers, such as tourism, were better supported; while those that have historically lagged, such as agriculture and manufacturing, were given greater assistance.

Making every peso count by delivering measurable results

– The last six years saw dramatic improvements not only in the pace of releasing funds and implementing projects, but also in establishing the link of financial performance with the agencies' desired goals. These accomplishments were done through groundbreaking reforms such as transforming the GAA into a release document for most expenditure items; dismantling roadblocks to seamless release and use of the budget, which included the DAP as a stimulus to faster spending when it was needed; refining the OPIF to create a Performance-Informed Budget hinged on measurable results; creating a rewards and compensation scheme that places merit on performance while making it at par with the private

Conclusion Conclusion

sector; and leveraging systems, technology, and people to consolidate every step of the PFM process. The draft PEFA report noted that in between the two assessment rounds, "it is clear that the government of the Philippines has improved its PFM performance markedly." In particular, the Philippine government made great strides in improving the predictability and control in budget execution.

Creating greater spaces to empower citizens – The 2015 round of the Open Budget Survey placed the Philippines among the global leaders in fiscal transparency and participation: among 102 countries, it ranked first in ASEAN, fourth in Asia, and 21st in the world for producing substantial information about the budget. The country also managed to rank fifth in terms of participation, thanks in part to Bottom-up Budgeting and similar "revolutionary" initiatives. Likewise, the IMF FTE lauded the country's improved state in terms of fiscal transparency. Seven of the FTE's 36 indicators were rated "advanced": public participation, fiscal legislation, frequency of in-year reporting, environmental risks, specific fiscal risks, coverage of stocks, and coverage of flows. On the other hand, 16 indicators—among them, timeliness of budget and medium-term budget framework—were rated "good."

Impact so far

A decade ago, the Philippines lagged behind other countries in terms of achieving and spending for development. The PFM reforms rolled out in the last six years have enabled the government to invest heavily in poverty reduction and inclusive growth.

Economic development – From decades of anemic economic growth, the Philippines has now emerged as among the fastest-growing in the region and will soon be among the largest economies in the world. From 2010 to the first quarter of 2016, the country's GDP growth has averaged 6.22 percent, 38 percent higher than the previous decade (i.e., 2000 to 2009) and two and a half times bigger than the average GDP between 1980 and 1989. Spending on infrastructure, one of the main drivers of economic growth, also witnessed significant growth from the previous decade, now at 5.0 percent of the GDP from languishing between 1 and 2 percent in the past two decades.

Poverty reduction and human development – Massive investments in improving education, healthcare, housing, and social welfare, as well as the creation of more jobs, have enabled the recovery of the "lost decade" in poverty

reduction. Investments in Mindanao and Visayas have seen double-digit increases in the last few years, in line with the government's bias for areas that need the most urgent interventions in terms of magnitude of poverty and disaster risk. Additional investments in health, education, and social protection have likewise improved. So far, poverty incidence among individuals has been reduced to 26.3 percent in the first semester of 2015, from 28.4 percent in the same period of 2009. If sustained, inter-generational poverty can further be reduced.

Governance and anti-corruption efforts – A great number of PFM reforms implemented in the last six years have improved the country's state of governance. Policy and fiscal decisions that allowed the intensified pursuit of tax evaders and corrupt officials have restored public trust in the government and hence afforded it a greater legroom to institute more critical reforms. The Philippines saw an improved performance both in Transparency International's Corruption Perceptions Index (from 134th place in 2010 to 85th place in 2014), and in the World Governance Indicators, particularly in critical bellwethers such as Government Effectiveness, Rule of Law, and Voice and Accountability.

Toward inclusive development

Considering the gains discussed in this report, it cannot be denied that the country has managed to sustain the growth trajectory, lift more families out of poverty, and restore citizens' trust in public institutions. However, the greatest challenge remains: address inequality by ensuring equitable growth and redistributing wealth. For one, the Gini coefficient, which measures income inequality,² while marginally better than in the 1990s, has remained nearly flat in the last 10 years.

Moreover, a task that shares the same importance as building on the current economic gains is to take advantage of being on the cusp of an economic transformation. On this higher plane of progress lies a slew of challenges—keeping afloat amid the ASEAN Integration, and reinforcing the agencies' capability to meet the new set of demands from an emerging middle class.

The Philippines, hence, still has a long way to go to make inclusive and broad-based development an achievable goal.

Achieving inclusive development requires strengthening the existing governance reforms through capacity building, wider devolution of power, and institutionalization of reforms through the passage of key laws, among others. The government also needs to target the structural weaknesses that bar the efficiency and development of governance and political institutions, including red tape, and the prevailing oligarchy of political dynasties. A study from the Asian Institute of Management noted that still at least 70 percent of incumbent local government officials and 80 percent among the youngest members of the House of Representatives hail from political clans (Mendoza, 2012).

The lingering gaps and emerging challenges to development—and the continued underdevelopment of the country's political institutions and culture—only illustrate the need for sustained budget and management reform. In particular, how can fiscal consolidation be sustained, and investor confidence be secured, over the medium—to long—term? How can reforms that disciplined the resource allocation process and enabled recent socio—economic achievements be set firmly in place in the budget process? How can the government facilitate the pace and quality of budget utilization and service delivery to strengthen the agencies' capabilities to deliver services? What strategies can be done to make fiscal information and spaces for participation more accessible and useful to citizens so they could better influence budgetary decision—making?

CROSS-CUTTING CHALLENGES

The Road That Lies Ahead

The reforms rolled out and the results they yielded in the last six years spark a general optimism from the public, the international community, and other stakeholders. Still, a lot more needs to be done in other areas of PFM reform. In particular, the draft 2016 PEFA assessment highlighted critical areas that need to be addressed: the reliability of the Budget, where the expenditure plan is implemented faithfully and serves as an accurate gauge of performance; and accountability systems, particularly accounting and reporting practices and the strength of independent oversight, particularly by Congress (see Table 1).

Apart from consolidating the gains and addressing the gaps, the government should continually adapt its PFM system to the changing demands of the economy and the society.

In crafting a new PFM roadmap, it will be naïve however for governments to think that reforms should lead to the creation of a "perfect" system. While the core elements of a good PFM system should be institutionalized, reforms should be nimble and flexible enough to respond to the evolving challenges in public finance that any government faces and equally evolving approaches to solve such challenges. The following synthesize the cross-cutting challenges to the sustainability of reforms established by the Aquino administration as well as the gaps that require further and bolder reforms:

Policy strength

Many of the bold PFM reforms introduced in the last six years do not yet have a permanent policy basis in law apart from the annual GAA. At the same time, there are contradictory elements in the Philippines' policy environment for PFM.

Push for a Public Financial Accountability Act – In order to institutionalize beneficial reforms, there is a need to enact a fresh and comprehensive legal framework on PFM for the Philippines. Thus, towards the latter part of its term, the administration developed and proposed a Public Financial Accountability Act that modernizes the legal framework for PFM, addresses gaps especially on the balance of powers between the Executive and Legislature, and institutionalizes key reforms or the principles that these reforms seek to fulfill (see Proposed Philippine Public Financial Accountability Act). Unfortunately, the bill was not passed in the 16th Congress. It is hoped that the new administration and the 17th Congress will support and even further improve upon the proposed landmark measure.

Marry Line-item Budgeting and Program Budgeting - A

cross-cutting structural issue that resides in the country's policy framework for PFM is the existing structure of the Budget. Indeed, the decades-old "line item" structure supported some key reforms: for instance, the disclosure of specific items of expenditure in the Budget, improved transparency, and curbed abuses related to "lump-sum" funds forced the agencies to plan better and specify their expenditures, and bolstered the implementation of the GAA-as-Release Document policy. However, the "line item" structure has created challenges in the allocation and accounting of funds (see Budget Integrity and Accountability) as well as the reporting of their use (see Fiscal Transparency); in tying the hands of the Executive from being able to utilize available funds during contingencies (see Budget Integrity and Accountability); and the attribution of performance indicators to expenditures (see Linking Budgeting and Results).

Conclusion Conclusion

Likewise, line-item budgeting — in the sense that Congress needs to approve each program, activity, or project (P/A/P) as an appropriation, and that the Executive needs to release funds on the basis of specific P/A/Ps—runs counter to the direction of modern public expenditure management to strengthen managerial accountability by loosening the grip on "line item" controls. Achieving such is certainly easier said than done, for the legislators themselves expect to see the line items in the Budget—in particular, which programs and projects will be implemented in their respective jurisdictions and for their constituents—and to exercise their power to make modifications to the Budget, particularly to "insert" P/A/Ps that benefit their constituencies.

The arguments for retaining line items in the Budget are indeed valid. But equally, if not more, compelling are the benefits of moving towards the international practice of program budgeting: where expenditures are appropriated at the level of major programs which have set performance indicators in terms of outputs and outcomes. However, it is not as if line item budgeting and program budgeting cannot be synergized—at least for the moment, until the agencies' internal controls and accountability systems are strengthened, and until Congress grasps the benefits of program budgeting. PREXC (see Linking Budgeting and Results) which reorganizes all "line item" P/A/Ps according to major programs—is a move towards that direction. Such a reform may also help achieve efficient planning, fund utilization, monitoring and evaluation, and accountability reporting of spending and performance.

Institutional capacity

As one may glean throughout the chapters, the success of PFM reforms more and more require efforts to strengthen the capacity of public institutions and individual public servants to roll out new PFM policies and standards and, ultimately, deliver services to citizens better than before.

Strengthen the capacity of implementing agencies – The implementation of reforms have remarkably streamlined and strengthened the PFM processes at the level of the central or national government. However, reform efforts needs to be intensified at the level of the implementing agencies for greater impact. Specific PFM functions—from the formulation of forward estimates and design of programs to the establishment of internal controls and reporting of financial and non-financial performance—need to be strengthened in each implementing agency. In a way, reforms also need to

be suited to the unique situation of each agency (see Linking Planning and Budgeting and Priority Expenditures).

As such, DBM and other oversight agencies should strengthen their ability to handhold the implementing agencies to strengthen their financial management practices. Toward this, DBM established the Comptroller General function to strengthen, among others, the oversight of the agencies' internal control, internal audit, accounting, and reporting systems (see Integrated PFM System); the PFM Certificate Program and the proposed creation of the PFM Institute to intensify capacity building efforts for PFM professionals; the Monitoring and Evaluation function, to help the agencies strengthen their respective M&E systems (see Linking Budgeting and Results); apart from other efforts to strengthen its institutional capacity (see DBM's Institutional Strengthening Efforts).

Help agencies speed up their spending – To decisively address the problem of underspending, an increased effort to strengthen the service delivery capacity of the national agencies is required. After the central government has already streamlined its budget execution processes (see Fast and Efficient Budget Execution) and improved the availability of funds (see Fiscal Management), it is now more evident that the slower-than-expected pace of fund utilization and service delivery are hinged upon the weak capacity of the individual agencies to implement programs and, in the first place, to design effective and implementation-ready programs and projects (see Linking Planning and Budgeting) with embedded M&E systems (see Linking Budgeting and Results).

Broad reforms, such as Account Management Teams and, later on, the Full-Time Delivery Units, need to be scaled up into institutionalized spending and performance monitoring processes. Agency-specific interventions—such the strengthening of DPWH as the infrastructure agency by, among others, creating more positions for civil engineers and other crucial professions—need to be scaled up. In doing so, the actual organizational structures of key service delivery agencies may need to be reviewed and, if necessary, revamped.

Empower local governments to deliver services – But perhaps a more fundamental issue is this: why is the national government saddled with so many service delivery functions, down to the very retail level, such as the construction of barangay health centers and local roads? The problem of

sluggish spending provides an impetus to speed up the devolution of resources and basic service delivery functions to local governments. The Local Government Units (LGUs) are, after all, in a better position to know their localities' and constituents' development needs and to deliver basic services on the ground. Shifting such functions to the LGUs allows the national government a greater focus on its core functions: such as economic growth through investment, national defense, and foreign relations and trade.

Certainly, the LGUs — much like the national government agencies, if not to a greater extent—are also beset with problems of poor capacity and, in the first place, poor financial management practices. As a way of preparing the LGUs to absorb more resources from the national government as well as to capacitate them to generate resources on their own, DBM and other agencies implemented key reforms to help improve their financial stewardship, service delivery capacities, and the state of transparency and participation in their respective communities (see Meaningful Devolution and Citizen's Participation in the Budget Process). Such efforts may also be intensified in light of the announced plans of the new administration to eventually shift the government to a federal form.

Strengthen Congressional Oversight – the PEFA, the OBS, and the FTE highlight the glaring gaps in the ability of Congress to scrutinize the Executive's finances and the results delivered (see Budget Integrity and Accountability). It is certainly incumbent upon Congress, as a constitutionally independent pillar of the government, to implement policies and establish mechanisms for PFM oversight: from the regular scrutiny of financial and audit reports (e.g., the public accounts committee mechanisms of the United Kingdom and other Westminster systems), to strengthening the technical ability of Congress as an institution to analyze, and even challenge, the macroeconomic forecasts, cost estimates, and other budgetary assumptions of the Executive (e.g., the Congressional Budget Office of the United States).

On the side of the Executive, many of its PFM reforms seek to help strengthen Congress' power of the purse: the improvement of financial disclosure and reporting practices (see Budget Integrity and Accountability), the inclusion of performance indicators in the Budget itself (see Linking Budgeting and Results), and the production of new publications—both technical and in layman form—that provide narrative explanations of the Executive's Proposed

Budget (see Fiscal Transparency), among others. Also requiring a deep reflection is the relationship between Executive and Congress: not only in terms of the balance of powers between these institutions, but also in terms of the dynamic political culture that underpins such a relationship. While this documentation does not attempt to expound on the needed change in the politics of budget legislation, a special article (see The End of Pork As We Know It) presents possibilities on how the parochial yet valid concerns of legislators (i.e., the needs of their districts and constituents) could be addressed within the boundaries set by the landmark decision of the Supreme Court on the "pork barrel" system, within the fiscal framework and development priorities of the national government, and in line with moves to further decentralize fiscal authorities to the LGUs.

Technology and innovation

While the government leveraged technology to the widest extent possible in order to improve certain areas of PFM, one of the main components of the PFM Reform Roadmap—that is, the envisioned information system for the whole of government—has been downscaled, if not stalled altogether.

Continue the IFMIS – As recommended by the draft 2016 PEFA assessment, the next administration should sustain the "development of a comprehensive, integrated accounting and financial information system" as it is seen to dramatically improve the efficiency, transparency, and accountability of the Philippine PFM process. However, in doing so, the next administration needs to take cognizance of the lessons from the outgoing administration's attempts to build an IFMIS.

Key ICT solutions that will form the backbone of GIFMIS are in place or, in the case of the BTMS, currently being rolled out. It must be emphasized that additional components or modules to be installed to complete the IFMIS need to be robust and comprehensive yet flexible to allow eventual updates to the system in the event of adjustments to PFM policies and processes, as well as technological advancements. In other words, the development of IFMIS require the government to adapt to and leverage new technological developments that could enhance PFM practices. For instance: cloud computing has been leveraged in the development of ICT systems; and likewise, social media has been tapped to promote budget information and engage the citizenry online.

Conclusion Conclusion

The "Non-Tech" Side – However, the foremost lesson is this: the non-technological side is of equal, if not greater, importance as the technological tools.

Among the crucial "non-tech" issues are the fragmented accounts coding and treasury cash management systems, which the UACS and the TSA currently address. The ability of the bureaucracy to procure such a sophisticated system should likewise be strengthened. And once rolled out, the most important component of such ICT systems—the people who will process data, manage transactions, generate and make use of reports, among others—need to be capacitated. Such people-centric efforts include bureaucracy-wide intensive training programs (e.g., the PFM Certificate Program) and opportunities for continuous learning and innovation through, among others, knowledge management tools. Overall, ambition and technical feasibility need to be balanced (see Integrated PFM System).

Stakeholder support

The success of reform initiatives hinge significantly on the support and demand of citizens for such reforms, as well as the willingness of the implementers in the bureaucracy to adopt and adapt to new policies and practices.

Build a stakeholder base for reform – To better assess the impact of the gains secured in the public expenditure front during the last six years, one question needs to be asked: is there greater public appreciation for the reform initiatives? As such, it will be useful for the new administration to conduct a deeper scoping of public opinion as an important input in mapping out the next phase of the PFM reform agenda.

It could be argued that the turn of events midway into the Aquino administration only indicate the increased public demand for a more transparent, efficient, and effective manner of utilizing public funds. Despite these crises, independent opinion surveys show that the public, particularly the investment community, appreciated the reforms introduced in the last six years. In the Social Weather Stations' Enterprise Survey on Corruption, DBM's sincerity in fighting corruption has improved from "bad" in 2009 to "neutral" in 2015 (SWS, 2015). Likewise, the latest Global Competitiveness Index (GCI) saw improvements from 2010 to 2015 in the country's overall rank—by a cumulative 38 places—as well as in indicators on reducing the wastefulness of public spending and the diversion of public funds. More broadly, the country's rank in the Corruption Perceptions Index (CPI) has improved by a cumulative 39 places from 2010 to 2015 (see Table 2). All three metrics, however, show backsliding from 2013 to 2015, although the end-2015 performance is still better than at the beginning of the Aquino administration's term. Such improved perception should be sustained and further improved—and the setbacks regained—in order to solidify the support of stakeholders for further reforms.

Bureaucracy supports reforms when benefits are clear – As for the government workforce, there seems to be a broad support in the bureaucracy for the continuation of fundamental PFM reforms. An internal study conducted by DBM in 2015³ shows a generally good perception of respondents for the continuity of governance and budget reforms: overall, 42 percent of responses are for the continuation of such reforms, while an additional 29 percent of responses are also for continuity but the reforms should be improved. Feedback from the client agencies of the DBM was also generally positive—28 percent positive, compared to 12 percent negative.⁴

It is equally necessary to put in place clearer and stronger incentives for the implementation of new policies and changing the old ways of planning, budgeting, spending and monitoring the budget. Gleaning from the results of the internal study of the DBM, the reforms which received broad support from DBM and other agencies seem to be those that provide a clear and immediate benefit to their work. The best example is the GAA-as-Release Document—69 percent of DBM employees said it should be continued, and 58 percent of them received positive feedback from client-agencies on the reform—as it removed duplicative steps in releasing allotments and thus eased the work of PFM professionals (see Insights from Junior Leaders). Other reforms which gained broad support from both DBM's employees and other agencies include the early preparation and enactment of the budget and PIB.

It will thus be useful for the next administration to scope the opinion and sentiments of the PFM practitioners within and outside the DBM on the reforms implemented thus far and how existing PFM reforms be sustained, improved, and scaled up.

Table 2.	Philippines Rank in the CPI and GCI, 2010 to 2015						
	2010	2011	2012	2013	2014	2015	
CPI	134	129	105	94	85	95	
Of countries surveyed:	178	183	176	177	175	168	
GCI Overall Rank	85	75	65	59	52	47	
Of countries surveyed:	139	142	144	148	144	140	
Select Indicators in the GCI Institutions Pillar							
Public Institutions	124	121	99	81	75	83	
Diversion of Public Funds	135	127	100	79	78	100	
Wastefulness of Government Spending	118	109	86	63	60	61	
Transparency of Government Policymaking	123	120	97	92	85	85	

Sources:

Corruption Perceptions Index (2010 to 2015), Transparency International Global Competitiveness Report (2010 to 2015), World Economic Forum

PROSPECTS FOR FURTHER PFM REFORM

Finding the Optimal Pace, Manner, and Impact

The abovementioned options or considerations are being presented by DBM under the Aquino administration based on the lessons it has gained in the implementation of reforms over the last six years. Overall, it is hoped that this documentation project helps the newly elected administration and newly appointed Budget Secretary in taking stock of the baseline situation from which they will formulate the next phase of the PFM reform agenda.

Apart from the considerations on the strength of the PFM policy, the capacity of institutions, the robustness of the ICT backbone, and the support of stakeholders both external and internal, the new leadership of DBM should also consider lessons on the pace, manner, and impact of implementing the PFM reforms as a crucial input to the new reform agenda.

The "reform fatigue"

An important concern raised by officials and staff of DBM in the internal survey, as well as the PFM practitioners in the other agencies, is the so-called "reform fatigue." Though welcome, the high level of ambition of the PFM Reform Roadmap itself, in addition to the frequent and usually concomitant introduction of "opportunistic" reforms, had resulted in a lack of proper pacing and sequencing.

The successive implementation of reforms—which entail frequent adjustments in policies and processes—have caused confusion among PFM practitioners who have had little time to understand, implement, and embrace these reforms. The fast pace of the reform has left little room for DBM and other oversight agencies to handhold the implementing agencies in implementing new policies and processes.

Managing Reforms


Given the experience in the last six years, it would be advisable for the new administration to come up with a bold yet realistic agenda for further reform, with focus on managing their pace and sequence, rolling out the crucial ones first. Moreover, such a reform roadmap should incorporate a deliberate change management and information, education, and communication (IEC) strategy that gives sufficient time and attention to help the bureaucracy adopt and adapt.

More broadly, the level of ambition of the reform effort may be managed through prioritization—that is, training focus on the institutionalization of key big-ticket reforms that have yielded or will have the greatest impact in modernizing the Philippines' PFM system; and setting a window period to allow the bureaucracy fully adopt the reforms and see the gains from such. Certainly, the fundamental gaps seen so far—the reliability or credibility of the budget, and the "downstream" accountability indicators; gaps which the Aquino administration had begun to address but have not fully solved—will require decisive action to solve.

Ultimately, the process of shaping the next phase of the PFM reform may, at the least, require a thorough and open discussion with key stakeholders. After all, the budget process is not merely technical or managerial in nature. It is primordially social and political: as such, the citizens who must benefit from the prudent use of their taxes should continue to lie at the heart of the process of reforming PFM.

NOTES

- ¹ In particular, the DBM Secretary is chairman of the DBCC; a principal of the PFM Committee under E.O. No. 55 s. 2011; and chairman of the GPPB; among many other leadership or membership roles in other collegial committees of the government which steer good governance reforms.
- ² A value closer to zero means decreasing inequality.
- ³ In 2015, the DBM-IAS conducted a series of surveys and focus-group discussions to gauge the perception of DBM employees, as well as the feedback they gather from client agencies, on budget reforms.
- ⁴ A total of 60 percent of DBM respondents either answered that they did not receive feedback or did not answer the survey at all. Because of this, the DBM-IAS recommends that a baseline survey of client agencies' perception of the reforms need to be pursued.



THE PROPOSED PHILIPPINE PUBLIC FINANCIAL ACCOUNTABILITY ACT

How This Law Can Help Cement PFM Reforms

IN A NUTSHELL

- A PFM law sets the policies and rules on how the Budget is formulated, legislated, enacted, and reviewed. It should enable the effective management of the Budget to meet a country's development objectives.
- To review and revise the Philippines' currently-outdated and fragmented legal framework on PFM, the administration proposed a Public Financial Accountability Act in 2015 to:
- Address gaps in the country's PFM system, in line with international practices
- Provide a permanent basis for reforms introduced since 2010
- Strengthen Congress' power of the purse
- The proposed measure, composed of nine parts and a total of 79 sections, seeks to:
- Establish fiscal responsibility principles that any administration must uphold
- Mandate the stronger link between planning and budgeting
- Strengthen Congress' power of the purse by limiting the Executive's discretion and emphasizing the legislature's role to scrutinize the Executive's Budget performance
- Institutionalize reforms for efficient budget execution and financial management
- Strengthen accountability and reporting through, among others, the Comptroller General
- Uphold transparency and participation throughout the budget cycle
- · To date, the bill remains pending in Congress. To prepare for its enactment, the government:
- aligned current policies and regulations with the bill's provisions
- invested in capacity-building efforts for PFM professionals in public service
- in particular, DBM completed its institutional strengthening efforts to better monitor the performance of the agencies and enforce standards of fiscal openness



"What matters now is to ensure that PFM reforms are sustained and even further escalated beyond the present Administration. It is, thus, the duty of Congress—who holds the power of the purse—to pass legislation that enforces greater accountability in the use of public funds."

Senator Ralph G. Recto

SENATE BILL NO. 2719, FILED IN THE 16TH CONGRESS

A PFM law or budget system law¹ is "a formal expression of the rules that govern budgetary decisions made by the legislature and the executive (Fainbom and Lienert, 2010)." Such a law defines the roles, processes, timelines, and standards that govern the PFM process. These laws define countries' budgeting systems according to their unique governance and political systems, as well as their different socio-economic and cultural settings. As such, it is inappropriate to set a model or "one-size-fits-all" law for countries; instead, these laws may be based on certain basic principles (see Table 1) (Lienert and Jung, 2004).

Table 1.	Ten Basic Principles of Budget Systems Laws (Adapted from Lienert & Jung, 2004)
Iable I.	ren pasic i inicipies di puddet systems Laws (Adapted nom Elenert & Jung, 2004)

Principle ²	Summary Description
1. Authoritativeness	Decision-making authorities are clearly specified in each stage of the process.
2. Annual Basis	The Budget is provided for a 12-month period.
3. Universality	All revenues and expenditures are included in the Budget.
4. Unity	The Budget presents all receipts and payments at the same time.
5. Specificity	Revenues and expenditures are presented in detail.
6. Balance	Expenditures are balanced by revenues and financing.
7. Accountability	Accountabilities of the Executive to the Legislature, within the Executive, and to an independent external audit body are clear.
8. Transparency	Roles and definitions are clear and Budget information is made public.
9. Stability	Budgetary objectives are set through a medium-term framework.
10. Performance	The expected and past results of programs are reported in the Budget.

Source: COA-DBM Joint Circular No. 2014-1

A PFM law should enable the effective management of the Budget to meet a country's development objectives. As such, countries enact new laws or amend existing ones for various reasons: "to introduce budget reforms – perhaps as a result of a budget crisis; to change the balance of power between the legislature and the executive; to enhance macro-fiscal stability; to enhance transparency and accountability in the budget system (Lienert and Jung, 2004)."

Conclusion • The Proposed Philippine Public Financial Accountability Act

The Proposed Philippine Public Financial Accountability Act

REFRESHING THE OUTDATED AND FRAGMENTED LEGAL FRAMEWORK

The Need for a Modern and Reform-Oriented PFM Law

PFM in the Philippines is currently governed by a collection of laws, executive decrees and orders, implementing rules and regulations, and other policy issuances (*see sidebar*).³ The Fiscal Transparency Evaluation (FTE) on the Philippines has stated that the Philippines' PFM framework "suffers somewhat from fragmentation... full transparency would suggest that it also be clear, self-consistent, and easily accessible (IMF, 2015)." More recently, the draft 2016 PEFA Assessment on the Philippines' PFM system highlights the "review and revision of the legal framework for PFM to ensure clarity, control, and comprehensiveness" as a crucial step to address weaknesses in budget credibility, legislative oversight, internal controls, accounting, and financial reporting. It is also noteworthy that the last comprehensive law on PFM was enacted in 1987, as Book VI of the Administrative Code⁴.

Thus, the legal framework on PFM in the Philippines needs to be updated to reflect the new policies that have been introduced since 2010. These reforms include those that enhance budget preparation, fast-track budget execution, restructure the budget to emphasize performance, and introduce best practices in fiscal openness. As discussed in the concluding chapter, many of these new reforms require a permanent mandate through law to be made irreversible. A number of these reforms are also still being completed, and a law will help ensure that these initiatives will continue toward their full evolution.

Moreover, gaps in the legal framework surfaced throughout the implementation of PFM reforms. Most significantly, the landmark decision of the Supreme Court on the PDAF (see The End of Pork Barrel as we Know It) brought to fore the need to clearly delineate the roles of the Executive and Congress in PFM. The parameters on the use of savings have been clarified through the GAA; though there are other areas of "power of the purse" reforms, such as addressing the proliferation of off-budget accounts (OBAs) and special accounts in the general fund (SAGFs).

The origins of the PFM bill

The work to develop a proposed PFM bill began in mid-2014, in the aftermath of the Supreme Court rulings on the PDAF and the DAP.⁵ At that time, the initial results of the FTE were presented to DBM and other PFM oversight agencies. While it validated the results of bold PFM reforms that had been introduced since 2010, the FTE report highlighted lingering policy gaps that needed to be cured: from core problems with data integrity and comparability in fiscal reporting to the lack of long-term fiscal sustainability analyses.

To help institutionalize recent PFM reform efforts and bridge gaps between law and praxis, DBM spearheaded initial work to determine the potential elements of the proposed measure. Shortly after, an inter-agency working group—composed of DBM, DOF, BTr, GCG, and COA—developed the proposed PFM bill. International development partners assisted the government in developing the measure, such as the Australian Department of Foreign Affairs and Trade (DFAT) through the Australia-Philippines PFM Program and the IMF through a technical assistance mission in October 2014.6

In early 2015, the inter-agency working group produced a draft bill and began engaging legislators who could be potential champions of the bill. After several discussions between the working group and the legislators, the following legislators filed their versions of the bill: Senators Ralph G. Recto, Franklin M. Drilon, and Juan Edgardo M. Angara, and Representatives Henedina Abad, Kaka Bag-ao, and Leni Robredo.⁷

The current legal framework on PFM in the Philippines

The 1987 Constitution itself provides the foundation for PFM as it defines the roles of institutions and how these relate to each other as well as sets fundamental budget and management policies. Foremost of such policies are that the disbursement of funds must be based on appropriations provided by law (Article VI, Section 29.1); and that the President must annually submit to Congress a Budget of Expenditures and Sources of Financing as basis for the GAA (Article VIII, Section 22).

These foundational policies in the Constitution are further fleshed out through law. The most comprehensive of such laws is Executive Order (E.O.) No. 292 or the Administrative Code of 1987, which sets aside an entire book to national government budgeting.⁸ The Administrative Code also defines the PFM functions of key oversight agencies.

Book VI covers chapters on budget policy and approach, preparation, authorization, execution, accountability, and expenditure of appropriated funds. The law also introduces the fundamental link between planning and budgeting, which underscores the sound use of the budget as a tool for long-term development. Book VI of the Administrative Code of 1987 is patterned after the Budget Reform Decree of 1977, Presidential Decree (P.D.) No. 1177.⁹

Specific laws relevant to the PFM process include the Government Auditing Code of the Philippines, P.D. No. 1445 of 1978, which defines the policies and guidelines on government auditing and the accounting of public funds, as well as the functions of COA. The Local Government Code of 1991, Republic Act (R.A.) No. 7160, mandates that 40 percent of the national government's internal revenue taxes be distributed to the local government units (LGUs) as internal revenue allotment (IRA), and sets forth rules on the fiscal administration of the LGUs. The Government Procurement Reform Act of 2003, R.A. No. 9184, unifies the country's previously fragmented regulations on government procurement and makes it competitive and transparent (see Procurement Reform).

Another important aspect of the Philippines' legal framework on PFM is the annual GAA itself. It contains general and special provisions¹⁰ (GPs and SPs) that set rules on how the Budget should be released, spent, and adjusted if necessary. These provisions also highlight other fund sources of the agencies and ensure their proper release and use. However, these GPs and SPs can be changed annually depending on the policies to be proposed by the Executive and approved by Congress. These many GAA provisions also illustrate the fragmentation of the PFM legal framework in the country, as "in many instances [these provisions] mention the various regulations the NGAs must abide by to avoid them from being overlooked (IMF, 2015)." In addition, a number of SPs pertain to SAGFs and OBAs which, as the FTE noted, "are created by separate laws outside the budget process and tend to define one-off regimes that do not always appear to be consistent with the overall budget framework (IMF, 2015)."

The Executive and its oversight agencies on PFM issue rules, regulations, and guidelines on how to implement these laws. The President, for one, issues Executive Orders (E.O.s), Administrative Orders, and other directives on the management of public finances. Key orders issued by President Aquino include E.O. No. 43, which directs all the agencies to align their expenditures with the key result areas of his Social Contract with the Filipino People; and E.O. No. 55, which organizes the PFM Committee, composed of COA, DBM, DOF, and BTr. The DBM, as an oversight agency, also issues memoranda, circulars, and guidelines to ensure that the National Budget is prepared, executed, and accounted for efficiently and effectively. Perhaps the most important issuances that DBM produces annually are the Budget Call and Budget Priorities Framework to guide the preparation of the Budget, and the guidelines on the release of funds.

Conclusion • The Proposed Philippine Public Financial Accountability Act • Conclusion

Objectives of the Public Financial Accountability Act

As Senate President Drilon has emphasized, "the passage of this bill will fortify the government's accountability to the people for its use of public funds through a more efficient public financial management that facilitates greater transparency and the delivery of direct, immediate, and substantial services (Drilon, 2015)."

The bill, as filed, has three main objectives. First, this landmark bill aims to address the gaps in the country's PFM system and adhere to international standards and best practices. As Senator Angara has pointed out, "lack of clarity opens the opportunity not just for sub-par implementation, but also for outright abuse. The foregoing measure aims to rectify this situation by clarifying via law—a veritable first—the country's public finance management policy framework (Angara, 2015)."

The bill also promotes the permanence of PFM reforms introduced thus far. Representatives Abad, Bag-ao, and Robredo have said that reforms that require government to promote sound fiscal management—from crafting the medium-term fiscal strategy, to submitting regular fiscal reports—should be institutionalized through law as these "will ensure that people's needs are addressed and government services reach their intended constituents (Abad, Bag-ao, and Robredo, 2015)."

Last but not the least, the proposed legislation strengthens Congress' power over the purse and increases its authority to oversee the management of the Budget. In his version of the bill, Senator Recto has stressed that strengthening Congress' oversight on the Budget will enable it "to better scrutinize the President's budget proposal and to hold agencies accountable for the propriety and the results of the use of their public funds (Recto, 2015)."

LET PFM REFORMS TRANSFORM

Summary of the Proposed Public Financial Accountability Act

"It is hereby declared the policy of the State to ensure accountability and integrity in the use of public resources by ensuring transparency, fiscal responsibility, results-orientation, efficiency, and effectiveness."

The Proposed Public Financial Accountability Act SECTION 2, DECLARATION OF POLICY AND OBJECTIVES (ALL VERSIONS)

As a pioneering legislation in PFM, the proposed Act aims to be comprehensive in its approach. Its scope encompasses the entire PFM cycle, from budget preparation to budget accountability. If enacted, the law will not only apply to the NGAs but also to the GOCCs and the LGUs. In addition to those already set forth in the Constitution and existing laws, the proposed Act defines additional functions of the key players of the PFM process: from Congress and COA, to the Presidency and its oversight agencies, and down to the NGAs.

This section summarizes the key features and provisions of the bill as filed by Representatives Abad, Bag-ao, and Robredo (H.B. No. 6117).¹¹

Fiscal Responsibility¹²

To institutionalize reforms for the prudent management of the Budget, the bill enshrines Principles (see box) to which any administration must adhere. Against these principles, an administration must identify policy objectives that it seeks to achieve, and which will be monitored by Congress and the citizenry.

Fiscal Responsibility Principles

- Implement fiscal policies and strategies consistent with the achievement of macroeconomic stability and inclusive economic development;
- Manage resources in a fiscally and environmentally sustainable way;
- Maintain prudent levels of public debt;
- Maintain an appropriate balance between government revenues and expenditures; and
- Manage fiscal risks in a prudent manner.

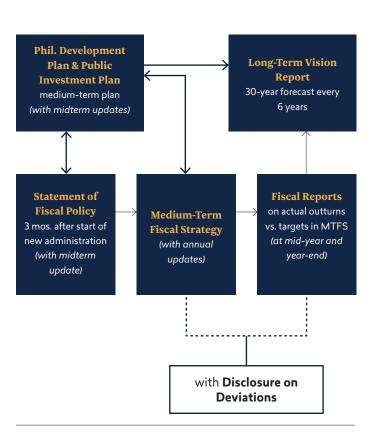
The proposed Act will require any new administration, through DBCC,¹³ to issue a Statement of Fiscal Policy. This document, which must also be updated at the midterm of the administration, must set realistic and measurable macroeconomic and fiscal targets to be achieved during the six-year term. The bill also requires the government to publish a Medium-Term Fiscal Strategy (MTFS) annually to flesh out these fiscal policy goals in detail and the measures to achieve

such goals. The MTFS should, among others, include policies, strategies, and targets for revenue, debt, deficit, expenditure, and fiscal risk management. The setting of medium-term fiscal goals—an international best practice—also enables the linking of the government's fiscal program with its medium-term PDP.

The proposed measure requires the government to report its performance against the targets and plans stated in the aforementioned documents. Thus, the proposed Act requires DBCC to produce the Mid-year Fiscal Report and the Annual Fiscal Report. Both reports must present economic and fiscal outturns for the period against the targets stated in the MTFS; as well as actual expenditures against their approved appropriations. The proposed Act also recognizes the need to provide the government with enough flexibility to address the impact of economic shocks, natural disasters, and other exigencies on its financial health. Still, it requires the President to report deviations to Congress, their reasons, and strategies to address these through the MTFS and the Fiscal Reports.

To address the issues of macroeconomic fiscal sustainability over a longer period, the bill requires NEDA, with DBCC, to prepare and publish a Long-term Vision Report. This report will evaluate whether existing government policies will continue to be effective over the next thirty years, considering a variety of changes that may take place. It must be first

Figure 1. Fiscal Planning and Reporting: How it works



published within two years after the PFM law is enacted, and updated every six years thereafter. The Long-term Vision Report enhances the government's current practice of publishing the medium-term PDP by providing it with a 30-year outlook on the country's development.

Linking Planning and Budgeting¹⁴

A stronger link between planning, budgeting, and performance ensures that the government spends public funds on the right priorities and with measurable results. Thus, the proposed Act aims to institutionalize reforms introduced in the last six years to ensure that the allocation of resources is consistent with the government's development goals and performance in the past.

First, the proposed Act binds the new policies and practices that changed the way the Executive had prepared the budget. Foremost of which is the Budget Priorities Framework, which translates the PDP into the budget preparation process (see Linking Planning and Budgeting). The Framework must spell out the fiscal targets consistent with the MTFS, priority areas for expenditure, the available fiscal space, and other requirements. The bill also establishes governing principles for budget preparation: agencies' proposed budgets must be hinged on the PDP; these are thoroughly evaluated against the agencies' capabilities; and all sources of funds available to an agency must be considered in determining its recommended budget.

Second, the bill institutionalizes key PFM reforms by setting the minimum requirements for the form and content of the Proposed Budget submitted to Congress. For instance, it scales up Performance-Informed Budgeting by requiring the National Expenditure Program (NEP)—the document that is in the form of the GAA to be enacted—to follow the Program Expenditure

Conclusion • The Proposed Philippine Public Financial Accountability Act

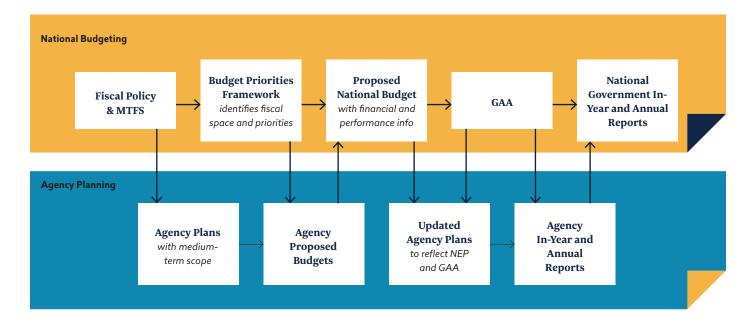
The Proposed Philippine Public Financial Accountability Act

Classification (PREXC) structure (see Linking Budgeting and Results). To provide Congress with information on the economic, environmental, and other risks to the budget program, the bill also mandates the government to include the Fiscal Risks Statement among the supporting documents that it must submit to Congress. The bill also mandates the use of the Unified Accounts Code Structure (UACS) in identifying all items of appropriation (see Integrated PFM).

Third, the bill strengthens the planning and budgeting linkages within each agency. At the level of the NGAs, such linkages have been weak and have resulted in poorly designed spending plans and underperformance. Thus, the proposed Act requires the NGAs to produce Annual Plans, which must have a medium-term scope, be consistent with the PDP, and contain detailed information on their budgets, projects, and performance. To emphasize the supervision of the executive departments over their attached NGAs and GOCCs, the bill mandates all departments to incorporate the plans of their attached entities in their respective Annual Plans.

Fourth, the proposed Act establishes a clear cycle from budget preparation to reporting at the agency level. For one, the bill requires the routine Monitoring and Evaluation of the agencies' spending on their programs and projects. Feedback from the evaluations will be used to inform succeeding budget proposals, thus ensuring a practice of rational budgeting. Moreover, the proposed measure mandates the agencies to produce Annual Reports on their finances and their non-financial performance compared against the Annual Plan. The agencies will also be required to submit monthly and quarterly reports on their financial and non-financial performance.

Figure 2. From Planning to Budgeting to Performance:
Linking National Government and Agency-Level Processes



Congress' Power of the Purse¹⁵

The Constitution enshrines the core PFM principle that the disbursement of funds must have the imprimatur of Congress through appropriations laws. Various provisions in the proposed Act seek to increase the involvement of Congress in the management of the State's coffers. Together, these

provisions strengthen Congress' check-and-balance role with the Executive in budgeting and management.

First, the proposed Act rationalizes funds that have, in practice, been excluded from closer scrutiny by Congress and have given discretion to the Executive on how these funds

should be spent. It limits the types of SPFs that Congress may include in the Budget to only the National Disaster Risk Reduction and Management Fund (NDRRMF), the Contingent Fund, and the Statutory Shares of LGUs. Other SPFs may only be created if the details of expenditures under each could not be determined during budget preparation. The bill also reforms Unprogrammed Appropriations by clarifying their coverage and the parameters for their use. Among others, it limits such standby appropriations to two percent of the GAA; requires that expenditures from such are spelled out in the GAA in detail; and constrains the Executive from activating such if doing so will compromise its fiscal targets.

Second, the bill further clarifies the definition of savings and the parameters for their use, consistent with the Supreme Court's decision on the DAP. For one, savings may not be declared from discontinuance, abandonment, or noncommencement of a program, project, or activity (P/A/P) if it is due to the fault or negligence of the agency. The use of savings may be applied to augment a deficiency in any existing P/A/Ps that arises from unforeseen modifications or adjustments or adjustments to costs for justifiable reasons. Moreover, the President and other constitutional officers are required to report the use of their respective savings to Congress and the public on a regular basis. The bill also sets rules on realignment, defined as "the limited flexibility given to NGAs to reallocate, modify, or change the details within an existing [P/A/P] which shall not entail any augmentation (Part V, Section 39)." This rule recognizes the need to provide leeway to managers in the agencies to move funds within a P/A/P based on their assessment on how funds should be used. Funds cannot be transferred or realigned across P/A/Ps.

Third, the bill limits the extent of Budget re-enactment to curb the Executive's discretion in using the previous year's GAA in the event Congress fails to pass a new Budget for the year. For one, the aggregate level of the Re-enacted Budget is limited to the same total amounts in the previous GAA or the BESF, whichever is lower. Appropriations for completed P/A/Ps are also excluded from the re-enacted GAA. As a Re-enacted Budget will tend to have a lower amount overall than the original GAA, and thus limiting the ability of government to deliver services, the bill effectively creates an incentive for both the Executive and Congress to ensure that a new Budget is enacted on time (see Fast and Efficient Budget Execution).

While the bill enhances Congress' power of the purse

through the abovementioned provisions, it also enhances the legislature's responsibility over the proper management of public funds. First, it fleshes out its role of monitoring and reviewing the government's financial and non-financial performance against the appropriations it approved. As the bill requires the Executive and individual NGAs to submit plans and reports at various stages of the PFM process, the bill explicitly gives Congress the responsibility of reviewing such documents. To facilitate this additional responsibility, it authorizes Congress to use any of its existing committees or bodies, or to create new ones, in order to fulfil this function. ¹⁶

The proposed Act also introduces the new practice of requiring a Financial and Budgetary Information Sheet for each proposed revenue-eroding or expenditure-adding bill filed by legislators. The information sheet must include estimates of the financial impact of such bills over the medium-term. Simply put, Congress must provide a supporting document that elaborates on the proposed bill's impact on the country's financial health,¹⁷ for the sake of transparency and better-informed decision-making on fiscal matters.

Efficient Budget Execution and Financial Management¹⁸

Better financial management enables faster and more efficient budget execution and service delivery. Thus, the proposed Act supplements recent reforms that streamline and clarify financial management processes to ensure speed and integrity (see fast and Efficient Budget Execution).

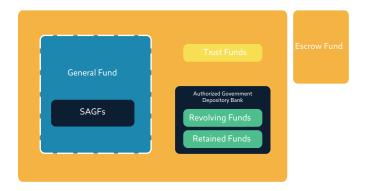
The bill institutionalizes the GAA-as-Release Document policy by mandating the government to "commence release of Public Funds covered by an Appropriations Law as soon as such law comes into force (Part IV, Section 31)." It also authorizes the agencies to undertake early procurement activities even prior to the passage of the GAA. The measure also provides a legal framework for further reforms that streamline budget execution, such as the one-year validity of appropriations and the shift to cash-based budgeting. Meanwhile, to facilitate the implementation of programs and projects that take more than a year to complete, the bill authorizes the agencies to enter into Multi-Year Contracts upon an agency's adherence to DBM's guidelines and issuance of a multi-year obligational authority.

Conclusion • The Proposed Philippine Public Financial Accountability Act

The bill also contains provisions that enforce the One-Fund Concept, where all public monies ideally accrue to the General Fund or, at the very least, are visible to the Treasury. Enforcing this concept will provide more efficiency in the management of cash resources—whether these are in the General Fund or are "off-budget." Furthermore, the proposed bill rationalizes SAGFs and OBAs by mandating their review for modification or termination every three years. New SAGFs may only have a maximum lifespan of three years, subject to extension only if their purpose still needs to be served.

Moreover, the bill institutionalizes the Treasury Single Account (TSA) to enable the BTr to manage the government's cash resources in real time. The bill defines the TSA as a banking set-up handled by the BTr "wherein the government transacts all monies collected, received or paid by NGAs in one bank account or a set of linked bank accounts and gets a consolidated view of its cash position on at least, a daily basis (Section 46, Part V)." To implement the TSA, the bill gives the BTr the authority to transfer balances from an agency's bank account to the TSA, close any NGA bank account, or revoke the authority of an NGA to open bank accounts.

Figure 3. What's in the TSA?



Accountability and Reporting19

A PFM system will only be truly functional if responsibilities are fulfilled at each level of the government. Thus, the bill seeks to strengthen the ecosystem of accountability in PFM by enhancing oversight functions and accountabilities (see *Table 3*).

As previously mentioned, the proposed Act enhances the oversight functions of Congress to enable it to hold the government and individual agencies accountable. COA already has the Constitutional duty to independently audit the financial accounts of the government and its individual agencies. In fulfilling this role, COA has the power under the Constitution and the law to set accounting and reporting standards. At the lowest rung of the accountability chain, the heads of the agencies are responsible for attaining successful financial management in their respective agencies, particularly by fulfilling these accounting and reporting standards, and implementing internal controls.

However, a significant gap in the accountability chain exists: the lack of a function within the Executive that enforces these accounting standards, reporting requirements, and internal control mechanisms across all agencies. To bridge this gap, the bill proposes the creation of the Office of the Comptroller General (OCG) under DBM. This office is envisioned to assist COA in enforcing the accounting and auditing rules that it sets, as well as to monitor how the agencies address COA's audit findings. Apart from this, the bill tasks OCG to set internal control standards and ensure their implementation in all the agencies: a function that COA, as supreme audit institution, cannot be expected to fulfil. According to DBM Usec. Abuel, such a function strengthens accountability in the PFM system "by putting in place the working framework, policies, structure, rules and processes, among others" to hold government accountable.

The OCG will also take charge of producing the consolidated financial reports of the government on a quarterly and annual basis, for reporting to the President, Congress, and COA.²⁰ The OCG will prepare these consolidated accounts based on the in-year and annual reports that all the agencies are required to submit (see Table 2). To facilitate the reporting process, the proposed Act mandates OCG to oversee the implementation of an integrated FMIS for the government and to capacitate PFM professionals throughout the bureaucracy.

Table 3.	The PFM Accountability Chain: from Congress to Implementing Agencies
Agency	Additional Responsibilities in the Accountability Chain
Congress	 Monitor and review government performance against requirements of appropriations and relevant laws. Scrutinize reports submitted to it and consider these in reviewing the proposed budgets of agencies
COA	 Set accounting and auditing standards, and conduct independent audits of government agencies' accounts. Enforce timely accounting and reporting of public funds, in coordination with DBM.
DBM-OCG	 Formulate measures on effective internal controls to be implemented by individual agencies. Enforce accounting and reporting rules set by the COA. Consolidate annual financial statements and reports for submission to the President, Congress, and COA
Heads of Government Agencies	 Fulfil accounting and reporting requirements. Implement internal controls, risk management, and performance review. Submit annual plans, in-year reports, and annual reports to Congress, COA, and DBM (via OCG).

Transparency and Participation²¹

As the primary stakeholders in their country's development, the Filipino people must have a say on how their taxes are allocated and spent. Thus, the bill locks in the reforms that have made the Philippines a global leader in fiscal openness.

First, to increase public access to budget information, the bill mandates the government to publish the public the various plans and reports it is required to produce. In addition, the bill requires DBM to publish a Calendar of Disclosures that shows a timeline of the publication of all budget documents and information to be mandated by the bill and its implementing rules. The bill also institutionalizes the People's Budget that helps the public understand budget information easier. Apart from sustaining the current practice of publishing citizenfriendly summaries of the Proposed and Enacted Budgets, the proposed measure also requires DBM to publish summaries of the Statement of Fiscal Policy and the Annual Fiscal Report. The proposed Act also establishes basic standards for the accessibility of budget information: plans and reports should be automatically posted online; and statistics should be published in open data format.

Second, the bill obliges the government to develop and enforce mechanisms that enable the participation of citizens—including the CSOs and other stakeholders—in all stages of the budget process. In particular, the proposed measure institutionalizes the award-winning Bottom-Up Budgeting (BuB) process (see Citizen's Participation). The bill tasks DBM and DILG to lead the implementation of such process to empower grassroots organizations and communities in identifying local poverty reduction and development needs to be considered in preparing the Proposed Budget. The bill also instructs DBM and other relevant Executive agencies to develop participatory budgeting policies on budget preparation, execution, and accountability; the House of Representatives and the Senate on participation in budget legislation; and COA, on participatory audit.

Conclusion • The Proposed Philippine Public Financial Accountability Act

The Proposed Philippine Public Financial Accountability Act

AS THE PFM BILL IS STILL PENDING IN CONGRESS

Steps Taken to Prepare for the Public Financial Accountability Act

"To encourage the passage of the proposed PFM Act, we have to show to our legislators the benefits and successes that we have had with the implementation of the PFM reforms, which the Bill aims to institutionalize."

Assistant Secretary Amelita D. Castillo
DBM POLICY AND STRATEGY GROUP

By narrowing policy gaps and scaling up landmark reforms introduced by the Aquino administration, the proposed law will put into place a comprehensive and modern legal framework on the PFM, which is aligned with international best practices. Unfortunately, the bill remains pending in Congress at the committee level. Director Rowena Ruiz of DBM's Legal Service states the difficulty in securing the consensus from all stakeholders as a primary challenge in the passage of the bill. Thus, it is hoped that the next administration will consider the bill a priority measure in the 17th Congress.

Given the extent of policy changes to be made through the bill, the government has started to prepare for the implementation of the law by aligning current policies and regulations with its provisions and capacitating PFM professionals in the various agencies. It must also be noted that the bill, once enacted, will also require the government to formulate Implementing Rules and Regulations (IRR) to give flesh and bone to the broad principles and policies established by the bill. It will also require the government to develop a Transitory Plan for provisions that may not be implementable immediately after the bill's enactment.

Thus, DBCC is in the process of creating a Fiscal Calendar that incorporates key reforms in the budget cycle. In addition, DBM has ensured that the general and special provisions of the 2016 NEP²²—as well as the consequent Proposed Budget for 2017—are aligned with the provisions of the pending bill. The PFM Certification Program (see Integrated PFM) is likewise being implemented and scaled. In addition, DBM is completing its institutional strengthening efforts (see DBM's Institutional Strengthening Efforts) to strengthen its new functions: from performance monitoring and evaluation to the enforcement of fiscal openness standards.

NOTES

- ¹ Such budget system laws include but are not limited to Public Finance Acts, Organic Budget Laws, Financial Management Acts, Fiscal Responsibility Laws, among others (Lienhert and Fainboim, 2010).
- ² Lienert and Jung (2004) refer to principles 2 to 6 as "classical principles," which are mainly associated with budget preparation and approval; and principles 7 to 10 as "modern principles," which pertain to budget reporting and the Executive's obligations to report to the legislature on the results.
- ³ Fainbom and Lienert (2010) argued that while it is not possible to prescribe the optimal number of laws that should constitute a country's legal framework on PFM, "in general, there is a strong case for consolidating all functional areas of the budget system into a single law, although other 'specialist' laws may be adopted to cover particular areas of budgeting, such as procurement, debt management, and local government finance."
- ⁴ Book VI I on "National Government Budgeting" of the Administrative Code contains over seventy provisions similar to those found in the Budget Reform Decree of 1977.
- ⁵ The SC rulings on DAP are dated July 1, 2014 and February 3, 2015.
- ⁶ Aside from IMF and DFAT, the World Bank was also actively involved in providing assistance to the endeavour.
- ⁷ All of these bills had the long title "An Act to Enforce Greater Accountability in Public Financial Management (PFM) by Strengthening Congress' Power of the Purse, Instituting an Integrated PFM System, and Increasing Budget Transparency and Participation, and Other Purposes."
- 8 The E.O. was promulgated during the "revolutionary government" stage of the administration of President Corazon C. Aquino, and before the 1987 Constitution took effect; thus, it has the force of law.
- 9 Up to 77 sections out of 92 sections in the PD 1177 and 80 sections in Book VI of the EO No. 292 are essentially identical.
- ¹⁰ General Provisions (GPs) pertain to policies and regulations that apply to all appropriations in the GAA. The GPs cover receipts and income, expenditures, personnel amelioration, and the release and use of funds. Special Provisions (SPs), meanwhile, are policies and regulations that apply to specific appropriations.
- ¹¹ Rather than through a linear fashion, this section discusses the key provisions of the bill according to key principles. For brevity, many of the provisions of the bill are not discussed in detail, e.g. the penal clauses.
- ¹² Provisions discussed here are Part III, Sections 12 to 17.
- ¹³ The bill specifies that the DBM, in coordination with the DoF, NEDA, and OP, should prepare the Statement of Fiscal Policy and the MTFS for approval by the President. The DBM serves as chair of the DBCC.
- 14 Provisions discussed here are Part IV, Sections 19 to 25; and Part VI, Section 59 to 60.
- ¹⁵ Discussed here are provisions spread out through the bill which seek to strengthen Congress' oversight function: Part III, Section 18; Part IV, Sections 19 and 25 to 24; and Part V, Sections 38 to 40)
- ¹⁶ Apart from the House Committee on Appropriations and Senate Committee on Finance, a Joint Congressional Oversight Committee on Public Expenditures (JCOCPE) had also been organized by Congress to regularly examine the budget performance of the government. Meanwhile, key legislators have proposed new mechanisms—notably, House Speaker Feliciano R. Belmonte, Jr. had called for the creation of a public accounts and audit committee that will, among others, review audit reports and hold agencies accountable for these address audit findings. The Executive's inter-agency committee deemed it fit to craft the relevant provisions of the bill in a manner that gives Congress the flexibility to organize itself to fulfil its oversight roles.
- ¹⁷ The Financial and Budgetary Information Sheet is a "softer" requirement that is designed to be more acceptable to Congress. In contrast, an

- earlier-proposed Fiscal Responsibility Bill or "pay-go" bill requires that each revenue-eroding or expenditure-adding bill be filed with a measure that compensates for its projected fiscal impact (i.e. a new tax or other revenue-generating measure, or a measure that reduces other expenditures).
- ¹⁸ Provisions discussed here are Part IV, Sections 19, 29, 30 and 33; and Part V, Sections 40 to 48.
- ¹⁹ Provisions discussed here are Part II, Section 8; and Part VI, Sections 58 to 68
- ²⁰ The creation of the OCG seeks to address a key issue highlighted by the PEFA (WB, 2010) and the FTE (IMF, 2015): the COA is also assigned by the Constitution to compile the government's Annual Financial Report (AFR). This set-up puts COA in a conflict-of-interest situation, as it could not reasonably be expected to independently audit the AFR (see also Budget Integrity and Accountability).
- ²¹ Provisions discussed here are Part VII, Sections 69 to 71.
- While DBM has revised the special provisions of the 2016 NEP due to recent developments, these are still more or less aligned with the provisions of the pending bill.

Conclusion • The Proposed Philippine Public Financial Accountability Act

The proposed Public Financial Accountability Act¹ seeks to modernize the Philippines' legal framework for PFM, which is governed by a mix of laws and regulations on Budget management. The proposed law seeks to align the country's PFM practices with international standards, institutionalize reforms in budgeting, and strengthen Congress' and the public's oversight on the budget through greater transparency, accountability, and participation. In particular, the bill will cement the following reforms and practices under each of the four phases of the budget process.

Requires a national Medium-Term Fiscal Strategy (MTFS)	Links the PDP with the annual Budget through the Budget Priorities Framework	Institutionalizes Performance-Informed Budgeting, which links proposed appropriations to agencies' performance targets		Clarifies the form and content of the Proposed Budget, which includes the Fiscal Risks Statement	Requires agencies to formulate Annual Plans with strategic priorities, performance targets, programs and projects, etc., to support their budget proposals	HOW TH CEMENT
Phase 2: Legislation	Strengthens Congress' powe	r of the purse				
Rationalizes lump sum SPFs and the Unprogrammed Appropriations	Clarifies the parameters for Savings, Augmentation, and Realignment, in line with the Supreme Court's decision on DAP	Clarifies parameters for the re-enactment of the GAA to reduce discretion of the Executive	three until their	s SAGFs to a -year period, or the fulfillment of purpose, whichever s earlier		
			·			
Institutionalizes the GAARD to streamline the budget execution process	Authorizes Early Procurement and Multi- Year Contracts	Sets a one-year validity for appropriations		Regularly reviews Special Funds (OBAs) and SAGFs which are funds not subjected to the annual budget legislation process	Enforces the <i>TSA</i> to enable the effective and real-time management of available cash resources	
Requires the government to publish <i>Fiscal Reports</i> against its MTFS	Requires agencies to publish quarterly reports on their performance, and to enforce internal controls	Creates the OCG to enforce public accounting and internal controls, and to prepare consolidated financial reports		Institutionalizes the People's Budget and fiscal transparency practices	Sustains BuB and requires other participatory budgeting mechanisms	Mandates Congress to monitor the government' performance against the GAA, and to review repormandated by the Act

¹ Filed in the 16th Congress by Senators Ralph G. Recto (SB No. 2719), Franklin M. Drilon (SB No. 2750), and Juan Edgardo M. Angara (SB No. 2777); and Representatives Maria Leonor Gerona-Robredo, Arlene J. Bag-ao, and Henedina Abad (HB No. 6117).

DBM'S INSTITUTIONAL STRENGTHENING EFFORTS

Beefing Up an Institution That is at the Center of PFM Reform

IN A NUTSHELL

- Since 2010, DBM has been at the forefront of implementing PFM reforms which have profoundly changed the way public funds are managed today.
- Thus, DBM pursued institutional strengthening efforts that entailed three lines of action.
 Below are the major initiatives and key changes in each:
- DBM institutional strengthening efforts
- Formation of six functional groups and designation of group heads to streamline the rollout of reforms in and outside of the agency
- Creation of new organic offices to perform specific PFM functions and additional positions to support the implementation of reforms
- Improvement of systems and processes
- Digitization of processes in the budget cycle and everyday work of the employees
- Obtaining the ISO Quality Management System Certification, which put a stamp of quality on the entire budget and management process
- Building the capacities of DBM's workforce
- Rollout of DBM 100 and DBM Tibay as a series of capacity development initiatives for DBM staff and leaders
- Expansion of HR functions to improve recruitment and management of employees, through strategic partnerships
- Moving forward, DBM should monitor the effectiveness of the reorganization efforts, manage trends in attrition and the looming retirement of one-third of its workforce, maintain and eventually upgrade its standard of service to the new requirements of the ISO.



"The DBM has been adopting institutional strengthening measures to fortify and upgrade its organizational capability to lead the implementation of various public financial management reform initiatives, and ensure that DBM's efforts are sustained, become irreversible and scaled-up."

DBM Department Order No. 2016-9

The bold PFM reforms implemented since 2010 has profoundly changed the way public funds had been managed. The DBM was at the forefront of introducing such reforms, and it would be incumbent upon the people who championed these reforms to keep up with the challenge of constantly innovating for change.

In DBM's case, these reforms required it to strengthen its "M" function more.

For instance, various fiscal management reforms increased revenue collections and widened the fiscal space (see Fiscal Management). "The concern, unlike before, was not about where to get money but how to use it," said Director Cristina B. Clasara of the BMB for Human Development Sector. In the past, DBM had been accustomed to a culture of control: they had been fixated on reining in on expenditures in the last decade, when revenues constantly fell short. Today, the glut of resources compels it to shift gears: to streamline processes so that funds can move faster, make sure that these funds are used effectively to deliver results, and improve transparency and accountability throughout the PFM process.

Thus, DBM took various initiatives to strengthen its capacity as an institution that was leading PFM reforms throughout the bureaucracy.

"The rationale behind DBM's institutional strengthening initiatives is the commitment to improve service delivery," said Undersecretary Richard E. Moya, head of the Technical Working Group (TWG) on DBM's Institutional Strengthening Efforts. These initiatives included enhancing DBM's organizational structure, streamlining its processes to adhere to international standards of quality, and, perhaps most importantly, investing in the capability of its people. These efforts should bolster DBM's ability to sustain, strengthen, and scale innovations beyond 2016.

REORGANIZING DBM TO BUILD ITS MUSCLE FOR PFM

"The reorganization is meant to provide the institutional structure to address gaps in the budget process."

Assistant Secretary Myrna S. Chua

DBM ORGANIZATION AND SYSTEMS IMPROVEMENT GROUP

In 2014¹, DBM through its TWG on Institutional Strengthening Efforts conducted a thorough review of the department's existing structure, mandate, and performance goals to determine areas of improvement.² The assessment revealed that its organizational structure needed enhancement so that it could sustain and scale up PFM reforms.

Key strategies were taken to modify the organizational structure, functions, and operations of DBM.³ First, the responsibilities of DBM Senior Officials were recalibrated, which effectively created six functional groups⁴. Related functions were then aligned by regrouping existing organizational units.⁵ In addition, organic offices were created to perform PFM functions essential to sustaining PFM reforms, which at that time were underdeveloped.⁶

The DBM used a two-stage approach to pursue these strategies: an Interim Set-Up and a Re-organized Set-Up. The Interim Set-Up, which was rolled out in April 2015,⁷ instituted key organizational changes immediately to support ongoing reforms. This stage entailed adjustments in the names, functions, and staffing complement of existing DBM units, which did not require approval by the President.⁸ The Reorganized Set-Up involved the creation of new operational units, sub-units, and additional positions, as well as new bureaus or services that would need authority from the President.⁹

Conclusion • DBM's Institutional Strengthening Efforts

DBM's Institutional Strengthening Efforts

Both stages of the reorganization were inclusive: functional group heads were required to cascade the plans to their units and personnel, and consultations on the proposed changes were held with officials and staff and the union of employees¹⁰.

The department is now composed of six functional groups: Budget Policy and Strategy (BPS); Budget Preparation and Execution (BPE); Organization and Systems Improvement (OSI); Budget Performance Monitoring and Evaluation (BPME); Comptroller General (CG); and Internal Management (IM). The functions of these groups and key changes to their operational units are described as follows: (see organizational chart on page 284 to 285).

Budget Policy and Strategy

The BPS Group¹¹ leads the formulation of fiscal policies that shape the annual Budget and serves as DBM's arm in leading the DBCC. It also coordinates the implementation of PFM reforms, and in fact has incubated many of these: from the ZBB (see Linking Planning and Budgeting) to the new DBCC fiscal reports (see Fiscal Transparency).

To sustain such reforms, DBM strengthened the BPS Group's ability to conduct fiscal policy and research, access international best practices, and incubate innovations in PFM. First, the Fiscal Policy and Reforms Bureau (FPRB)¹² had been expanded from four to six divisions as it absorbed the functions of the Reforms Division.¹³ concerning the conceptualization and management of the rollout of budgeting innovations, the enhancement of its core fiscal planning functions, and the sustainability of new practices.

The Department Legislative Liaison Office (DLLO) has been lodged under the BPS Group¹⁴ to help it better coordinate the formulation of DBM's official position on proposed new laws with fiscal implications.

Budget Preparation and Execution

The BPE Group⁵ would continue to lead the core of DBM's operations: the preparation of the annual Budget, the release of the approved budgets of agencies, and the analysis of agencies' financial and physical performance. The group had been essential to mainstreaming key PFM reforms, notably the GAA-as-Release Document, the PIB, and the UACS, among others.

A landmark change in the BPE Group mirrored DBM's efforts to deepen the link between the development plan and the annual Budget: the regrouping of the Budget and Management Bureaus (BMBs) according to the five priority sectors. ¹⁶ BMBs A to E¹⁷ were renamed and the sectors and agencies that they cover were regrouped (see Table 1).

The Budget Technical Bureau (BTB) has been renamed¹⁸ to better reflect its expanded role in developing, promulgating, and coordinating budget preparation and execution guidelines and processes. The BTB would continue to administer the Contingent Fund, the Miscellaneous Personnel Benefits Fund, the Pension and Gratuity Fund, and the Unprogrammed Fund.

The DBM has likewise strengthened its sixteen Regional Offices (ROs) through additional technical positions. An additional RO was created for the new Negros Island Region. While the head of the BPE Group would continue to give technical supervision to the ROs on budget preparation and execution, the ROs had been placed under the general supervision of the head of the CG Group.

Organization and Systems Improvement

This new group handles the development of policies and guidelines on organization, staffing, compensation and position classification, as well as systems and productivity improvement-related measures that are intended to achieve efficiency and enhance productivity in government.

The Organization, Position Classification, and Compensation Bureau (OPCCB) and the Systems and Productivity Improvement Bureau (SPIB), which were formerly under the Policy Group has been transferred to the OSI Group.

Moreover, as part of the implementation of the DBM's institutional strengthening efforts, the supervision of the Budget and Treasury Management System (BTMS)¹⁹ Project and other PFM IT systems of the DBM has been transferred from the OCIO to the ICTSS. In addition, the provision of technical and administrative support services to the PFM Steering Committee will now be under the supervision of the FPRB.

Finally, the activities being undertaken by the DBM relative to the implementation of the Medium-term Information and Communications Technology Harmonization Initiative (MITHI) Program have been transferred to the SPIB.

Table 1.	Regrouping an	uping and Renaming of BMBs ²⁰			
From	То	Coverage			
ВМВ-А	BMB for Economic Development Sector (EDS)	Agencies: DOF, DPWH, DOT, DTI, DOTC, NEDA, MinDA, Joint Legislative-Executive Councils; SPFs: Feasibility Studies Fund			
ВМВ-В	BMB for Human Development Sector (HDS)	Agencies: DepEd, DOH, DOLE, DSWD, CHED, KWF, FDCP, HLURB, HUDCC, MTRCB, NAPC, NCCA, NCIP, NHCP, NLP, NAP, OMB, PCW, PSC, PCUP, SUCs (policy supervision)			
вмв-с	BMB for Good Governance Sector (GGS)	Agencies: OP, OVP, Congress, CSC, COA, COMELEC, DBM, PCOO, PCDSPO, PLLO, PMS AMLC, GAB, GCG, NTC, PhilRacom, GOCCs (policy supervision and review of corporate budgets) ²²			
BMB-D	BMB for Security, Peace and Justice Sector (SPJS)	Agencies: The Judiciary, Ombudsman, CHR, ARMM, DFA, DILG, DOJ, DND (including OCD), CFO, DDB, NCMF, NICA, NSC, OPAPP, PDEA, SPFs: International Commitments Fund, Allocations to LGUs (administration of IRA, Special Shares, and other allocations) ²³			
ВМВ-Е	BMB for Food Security, Ecological Protection and Climate Change Management Sector (FS EP CCMS)	Agencies: DA, DAR, DOE, DENR, DOST, CCC, ERC, FPA, PRRC, SPFs: NDRRM Fund, E-Government Fund			

Source: Section 4.4 of D.O. No. 2015-7, as amended

Performance Monitoring and Evaluation

The reforms that DBM has introduced, notably the PIB, reoriented budgeting from input-based to results-based (see Linking Budgeting and Results). This fundamental shift has required DBM to strengthen its monitoring of the implementation of the agencies' budgets and evaluation of the results achieved. The BPME Group²⁴ was thus created to be DBM's arm in leading, with the NEDA, the formulation of an M&E policy framework and its implementation across the agencies.

To give flesh and bone to this functional group, a BMB²⁵ was converted into the Performance Monitoring and Evaluation Bureau (PMEB): a bureau whose primary role is to strengthen policies, standards, and methodologies related to M&E. The PMEB was also tasked to supervise the program evaluations²⁶ that DBM should regularly conduct. Furthermore, DBM organized an ad-hoc Strategic Performance Delivery Staff (SPDS)²⁷ to monitor and fast track the implementation of priority programs.

Comptroller General

The DBM took initial steps in realizing the proposed Office of the Comptroller General (OCG): a new function under DBM that would strengthen its oversight and management of PFM policies and the reporting of the government's consolidated finances (see Budget Integrity). Toward this end, a BMB²⁸ was converted into the Public Expenditure Management Bureau (PEMB), tasked to formulate and enforce internal control standards²⁹; oversee the agencies' implementation of accounting and auditing rules set by the COA as well as rules on financial reporting; operationalize the IFMIS (see Integrated PFM); and develop competency-based policies for PFM positions throughout the bureaucracy.

On the latter, DBM took steps toward creating the proposed Public Financial Management Institute (PFMI) under the Comptroller General Group. The DBM convened a PFMI Technical Working Group (TWG) as an interim set-up. Composed of the staff from the Training and Information Service (TIS)³⁰, the said TWG would continue to implement PFM capacity-building initiatives such as the PFM Certificate Program (PFMCP, see Integrated PFM). In June 2016, D.O. No. 2016-9 created two additional divisions under PEMB for the PFMCP pending the creation of the PFMI.

The OCG and PEMB were also tasked to formulate PFM policies and guidelines for the implementation of the LGUs (see Meaningful Devolution). The ROs and the Regional Coordination Unit were also placed under the supervision of the head of the CG Group to emphasize the need to strengthen PFM practices of LGUs.

Internal Management

As DBM enhanced its core functions and organization, it must likewise strengthen the management of its internal affairs and its ability to cater to the needs of its staff. Thus, the operational units under the IM Group were strengthened so that DBM could manage its internal affairs.

In particular, the Administrative Service (AS) was beefed up with the creation of two new divisions. First, its Human Resources Development Division (HRDD) was unbundled into the HRDD and the new HR Management Division (HRMD). In doing so, the HRDD could invest more effort in managing the performance and career development of DBM's workforce; while the new HRMD would take charge of recruitment, compensation management, and personnel relations. Second, a Procurement Management Division

(PMD) was created under the AS to conduct activities such as procurement planning, the provision of secretariat services to the department's Bids and Awards Committee, and postaward contract management and administration, pursuant to A.O. No. 46 and NBC-558 (see *Procurement Reform*).

The Corporate Planning and Reforms Service (CPRS) was also reshaped before it was renamed into the Planning and Management Service (PMS): it absorbed the Management Division;³¹ and its Reforms Division was transferred to FPRB. These changes would enable the PMS to focus on preparing and consolidating the annual plan and targets of the Department, and monitoring and evaluation of the performance of the different DBM units under the annual plan and targets.

With a stronger focus on database and network management, as well as IT support to DBM offices, the Information and Communication Technology Systems Service (ICTSS) was transferred to the IM Group from the OSI Group. ICTSS likewise provides support to agencies on the use of technology tools such as the OSBPS, GMIS, and URS for budgeting and reporting.

The Finance Service (FS)³² would focus on improving the formulation, implementation, and accounting of DBM's budget. The FS and the PMS would continue to tighten their coordination in order to deepen the link among planning, budgeting, and performance monitoring in DBM.

The DBM's Legal Service (LS) was also strengthened by adding Lawyer positions and creating an additional division to support the provision of legal services required by DBM.

The DBM likewise restructured the TIS to effect a new strategic direction: to capacitate the PFM practitioners across the bureaucracy through the PFMI; and to strengthen knowledge management within DBM to support the institutionalization of reforms. For the latter, the TIS was renamed the Knowledge Management and Fiscal Transparency Service (KMFTS)³³ to serve a dual role.³⁴ First, as an internal support function, KMFTS would lead the organized capture, documentation, storage, retrieval, and use of DBM's knowledge assets³⁵. Second, as an externally oriented function, it would support policy and operations, to institutionalize fiscal transparency improvements (see Fiscal Transparency) by enforcing budget transparency policies and institutionalizing DBM's publications, including the People's Budget.

Strengthening the Office of the Secretary (OSEC)

The OSEC³⁶ has played a key role in implementing PFM Reforms in the Aquino administration. For one, DBM strengthened the Internal Audit Service (IAS) through providing additional staff so that it could adequately help strengthen internal controls in the agency (see Internal Control).

Since 2010, ad-hoc units has been created under the OSEC to perform new functions: the CSO Desk for DBM's engagement with CSOs and the development of participatory budgeting mechanisms (see Citizens' Participation); the Public Information Unit (PIU) to proactively communicate the Budget through the mainstream media, social media, and other means; the Strategic Communication Unit (StratComm) to develop the People's Budget and other materials that promote PFM reforms; and the Reforms and Innovations Delivery Support Unit (RIU) as the secretariat of the Cabinet Cluster on Good Governance and Anti-Corruption (GGAC) and coordinator of the Philippines' engagement in the Open Government Partnership (OGP).

IMPROVEMENT OF SYSTEMS AND PROCESSES OF DBM

"When we aim for our government to spend within its means, on the right priorities, and with measurable results, our procedures and practices for doing so should be well-documented, regularly monitored, and further improved."

Secretary Florencio Abad

The DBM enhanced its systems and processes, through technological innovations, to lessen clerical work and make way for more analytical work. Moreover, these internal reforms streamlined and strengthened the agency's processes to adhere to international standards, most notably those of the International Organization for Standardization (ISO).

Digitization of Processes and Systems

The incorporation of technology in the budget processes was one of the highlights of the reforms implemented by DBM during the Aquino administration (*see Integrated PFM*). Initiatives to digitize the PFM processes not only facilitated the work of DBM employees but also embedded transparency in their work. For instance, the UACS—the backbone of the IFMIS—properly tagged the programs, activities, and projects in the Budget for their easier monitoring. According to Mr. Rainier Diaz of the PEMB, this initiative cut the time previously spent on asking data from each bureau in order to monitor projects³⁷. The OSBP and the URS likewise lessened the need for DBM staff to encode data manually from the agencies' budget proposals and reports, thus enabling them to save time and focus on analysis.³⁸

The DBM likewise implemented internal ICT reforms that transformed the work of its staff. First, DBM in 2011 adopted Google Enterprise for its email and other cloud-supported needs. The Gmail and Google Drive facilities, for instance, continued to be heavily used by DBM in disseminating memoranda, circulars, and internal orders.³⁹ In 2013, the DBM also set up the Document Management System (DMS): a customized facility that would handle the receiving, routing, tracking, releasing, and archiving of official documents issued or received by DBM. The DMS enabled easy follow up on and tracking of the numerous documents that circulate within the agency (DBM, 2015).

DBM's ISO Quality Management System (QMS) Certification

On October 29, 2015, DBM made history by being the first to obtain a department-wide ISO⁴⁰ 9001:2008 QMS Certificate on its first try. The certification aims to make an organization more effective and efficient. The DBM's ISO certification puts a stamp of quality on its entire budget and management process: policy formulation, preparation and management or administration of the national Budget, and the monitoring and analysis of performance (DBM, 2014; Almazan, 2015).

As the Chair of the Government Quality Management Committee,⁴¹ which oversees the agencies' adoption of ISO Quality

Management System (QMS) standards, the time was right for DBM to secure an ISO QMS certification. More importantly, DBM's application for ISO certification was inevitable and likewise a testament to its vision of being a "World Class" PFM agency by 2016 (DBM, 2014).

Thus, DBM began preparing for the ISO QMS certification in 2012. With the technical guidance of the Development Academy of the Philippines, the department established a QMS Organization, headed by a designated Overall Quality Management Representative and Deputy Overall QMR. They were assisted by the QMS Core Team, which is further subdivided into Documents and Records Control, Workplace Organization, Training and Education, and Internal Quality Audit Teams, is composed of personnel from different Bureaus/Services/Offices (B/S/Os) from the Central Office and Regional Offices to ensure the smooth implementation of the QMS in the Department. The DBM QMS implementation required the Core Team together with other DBM selected personnel, to attend related trainings and workshops, which made the Internal Quality Audit and Management Reviews at the B/S/O, Functional Group and Executive Committee levels implementable.

The Certification International Philippines, Inc. (CIP), a third party Certification Body, conducted the Stage 1 (Document Review) Audit on December 1 to 3, 2014 and Stage 2 (On-site) Audit in DBM's Central and Regional Offices (ROs) in three batches, i.e., first two batches for ROs on February 18 to 24 and March 16 to 19, 2015, and Central Office on August 25 to 28, 2015, using a sampling method of three Budget and Management Bureaus and seven Regional Offices. The Stage 2 (On-site) Audit resulted in two major and seven minor nonconformities which DBM addressed by submitting to the CIP the Action Request Response detailing the correction, root cause analyses and corrective actions, and supporting documents. After the review of the CIP, the ISO 9001:2008 QMS Certification was conferred to DBM (DBM, 2015).

The DBM QMS is not to be understood as an entirely new system, but as standards of quality while performing one's daily work. Director Clotilde Drapete of the SPIB emphasized that the ISO certification was "built on" DBM's current practices and not "built in" as a new reform. In the CY 2015 Management Review, DBM's units cited positive effects brought about by the QMS which emphasized how to best solicit feedback from customers, including client agencies; adherence to deadlines; development of tools for monitoring; proper documentation of processes; opportunities for professional and personal growth; and maintaining an orderly working environment (DBM, 2015).

BUILDING THE CAPACITIES OF DBM'S MOST IMPORTANT RESOURCE

"One of the major roles of management is to provide the best possible environment for their people so that they, in turn, can produce their best possible results or even surpass expectations."

Undersecretary Clare G. Amador
DBM OFFICE OF THE SECRETARY CHIEF OF STAFF

Investing in the professional growth of public servants is key to improving the overall performance of an agency. To encourage both dedication and innovation in their work, a public sector organization must identify employees as essential to the organization's success and develop their leadership capabilities (Paschane, 2012; Yusoff, 2005).

Indeed, without the commitment and talent of the officials and staff, the reforms pursued in the last six years would have been fruitless. While the leadership provided strategy and direction of the DBM, the employees concretized the vision of change. Therefore, DBM's management encouraged various efforts in human resource (HR) and organizational development: from more training opportunities to changes in HR management policies.

Making DBM a Learning Organization: DBM 100 and DBM Tibay

To sustain reforms, it is necessary to invest in the current and future leaders of DBM. However, no department-wide program had been in place in the past administrations to cater to the personal and professional development of its employees.

Thus, in 2012, the agency launched DBM 100, a pilot program on organizational development. The program aimed to lay the groundwork for DBM to become a learning organization, in which human resources were developed to their fullest potential,

and where continued learning was used to improve its overall performance (Yusoff, 2005). It opened with the two-day Foundations of Leadership Excellence (FLEX) module, which included sessions to identify the individual employees' personal visions and collective aspirations for the team, how one behaves and interacts in a team, and how different elements of an organization influence each other. Directors of DBM at the time also went through additional training on Systems Thinking⁴² and how this approach was relevant in implementing PFM reforms. The Committee on Organizational and Human Resource Development (COHRD) and the AS-HRDD worked with the OSEC to run DBM-wide activities from 2012 to 2013.

Employees who participated in the first run of FLEX gave positive feedback, which included an expression of support for the agenda of reform pursued at the time. Almost two and a half years later, in a post-project assessment, graduates of FLEX were able to recall leadership concepts introduced during the program and continued to appreciate the ongoing reforms (Bombarda, 2015). Apart from FLEX, other initiatives included the Alternative Learning Sessions, which provided DBM staff a venue to gain and share knowledge on topics and issues relevant to them: from Technical Writing and Complete Staff Work to the foundations of Inclusive Development.

Taking off from the momentum gained by FLEX, the OSEC re-conceptualized and improved DBM 100 to create DBM Tibay. Launched in 2015, it employed a two-tiered approach in instilling a culture of performance in DBM. For mid-level managers⁴³, the program sought to enhance their ability to coach and mentor their staff. For the staff, the program provided training on personal leadership, effective communication, shifting paradigms, and on giving and accepting constructive feedback (OSEC, 2015).

DBM Tibay entailed three waves of capacity development initiatives. First of these was the Executive Coaching Program which aimed to create a culture of coaching. The six-month intensive program featured a process where the participants develop and implement action plans on their respective leadership and personal goals, guided by professional coaches in meeting these goals. It also included modules on coaching and mentoring methods, sessions on the Philippine political economy, and other learning activities to acquire soft leadership skills, such as effective communication. The participants who completed the program were then certified as DBM Executive Coaches.

"The Executive Coaching Program, the first of its kind in the department, shows that there has been a paradigm shift in DBM to be more people-oriented."

Director Carmela S. FernanDBM REGIONAL OFFICE VI

Second, the Performance Excellence Seminars (PES), which builds on FLEX by reinforcing the values of integrity, responsibility, teamwork, commitment, and nation building both in their personal and professional development. PES is a two-day session that focused on deepening interpersonal and intrapersonal relationships, systems thinking and creative problem-solving, and other skills that enhance the self-leadership of employees. After undergoing the PES, the 1,200 staff of DBM Central Office and the ROs who participated in the program were also assigned to formulate professional and personal goals. Their superiors who underwent the Executive Coaching Program were tasked to coach them.

"PES reminded me that each budget I prepare for a port or airport isn't just about the numbers, it's about the welfare of the people—how we maximize allocation of limited funds will affect their well-being."

Andrew G. Ursolino

DBM BUDGET AND MANAGEMENT BUREAU FOR ECONOMIC DEVELOPMENT SECTOR

Third, the Junior Leadership Development (JLD) Program, which was initiated for the young leaders who have the potential to assume management positions in the future. The five-month program featured workshops, ideation sessions, exposure trips, and other similar activities. One assignment given to the participants was to write essays on their personal experience and insights in implementing reforms—all of which are featured in this publication. The JLD participants also implemented special projects, such as organizing a good governance and PFM reform forum for students and the youth; and producing an audio-visual presentation, which was featured during the 80th Anniversary Celebration of DBM.

"The JLD Program was an effective laboratory where leadership skills were further honed, friendships were built, and networks were strengthened. It has inspired us to commit to a life of servant leadership and to become genuine 'Lingkod Bayanis'."

Sheryll S. Aromin
DBM INTERNAL AUDIT SERVICE

Moreover, DBM Tibay involved more partners, and on a stronger partnership with senior officials and administrative officers to encourage training to the staff. It was designed based on two assessments. 44 The program heightened the use of social media and email for continued interaction within DBM community, which facilitated communication with and the involvement of the ROs in the program. DBM Tibay provided a people-centric complement to the institutional strengthening measures of DBM as the employees underwent training and capacity development.

Usec. Clare G. Amador, who spearheaded DBM 100 and DBM Tibay, emphasized that the programs were "part of a bigger platform of empowerment and capacity development."

Boosting HR Development

The expansion of DBM's HR functions reflected its new approach to HR development and management: more in-depth and strategic rather than transactional. These efforts allowed DBM to compete with private companies in providing benefits to employees in the workplace. "Reforms were done to empower HR and make it a vital part of the institution, so we could focus more on DBM's best capital—its people," said Lolita P. Matias, Chief Administrative Officer of HRDD.

The creation of the new HRMD builds on the recruitment innovations that were jumpstarted in 2010. At that time, Secretary Abad recognized a gap in the manpower needs of the department, created by the freeze hiring by the previous administration in light of fiscal constraints. To close this gap, DBM opened up applications for positions to younger people with diverse backgrounds, which resulted in a staff portfolio of not solely accountants, but also those adept at various fields.

For mid-level manager positions, DBM opened application to anyone who was willing, whether from the private sector or within the ranks but were not "next-in-line." Alongside this innovation, the HR was employing a more open yet rigorous recruitment process. Beyond the CSC's minimum requirements, DBM now administered a battery of tests with selected psychometricians on interested applicants. These tests were a form of quality assurance for DBM to attract and hire the best candidates for a job.

In 2015, DBM forged a partnership with Kalibrr, an online job search and recruitment platform. Beyond merely providing an online bulletin board for job openings, the platform makes use of data analytics and leverages social networks to help DBM reach more potential and appropriate candidates for their openings. In addition, the agency produced more creative recruitment material and participated more actively in job fairs of the top universities in the country. Through these and other initiatives, DBM aims to inspire more young Filipinos to consider jobs in the public sector, as it is as viable a working place as the private sector.

The HRMD also recently developed a Competency-based Recruitment Selection and On-Boarding System, which was supported through training from the Australian Government⁴⁶. This system requires the profiling of almost two hundred positions in DBM to identify the specific competencies each position requires. The system enables DBM to recruit applicants whose technical competencies match with those of the "ideal" candidate. Moreover, it allows the HRMD to test for equally important factors, such as dedication, teamwork, and other soft skills.

While DBM built its recruitment activities, it also doubled its efforts to provide incumbent employees with more training and career growth opportunities.

When the Australian Government saw DBM's commitment in pursuing PFM reforms, it approached the department to offer scholarship opportunities to its staff. In 2015, seven scholars were sent for further studies in Australia through the Australia Awards Program. In 2016, 10 candidates went for the scholarship. The DBM provides qualifications for applicants to apply then the OSEC accepts nominations for the award, which are usually for graduate studies on public financial management. One of the requirements for nominated candidates is to take an English proficiency test administered by the Australian Government. This scholarship is one of the concrete opportunities that DBM provides its employees for further professional development.

The HRDD has made efforts to become a strategic training hub as it strengthened its coordination with Directors, Assistant Directors, and Division Chiefs in determining the training needs of and improving the trainings programs for the employees. In addition, the HRDD has established measures to provide training opportunities to employees.

HOW TO MANAGE CHANGE FOR THE LONG TERM?

"The biggest challenge that the management is confronted with is how to improve its ability in keeping up with the demand to develop and maintain a pool of competent employees as key performers to DBM's success."

Assistant Secretary Sofia C. Yanto
DBM INTERNAL MANAGEMENT GROUP

For DBM, change is necessary to keep up with the simultaneous implementations of PFM reforms. So far, efforts to strengthen DBM's organization, systems, and people have strengthened the agency's capacity as a leader for reform in the bureaucracy. However, in sustaining these various changes, DBM faces a number of emerging challenges.

In addition, for these efforts to continue will depend largely on the agency's incoming leadership—and the people it will inspire to stay in or join the organization. Interviews with its staff and officials revealed that its character is hinged on the values of diligence, professionalism, and stewardship.⁴⁷ Many of the reforms and other changes it had instituted have been fruitful because the employees themselves took ownership of its vision to become a "World Class" PFM agency, as well as recognized the direct impact of such reforms on the way they work.

Constant Change?

The DBM made significant changes to its staffing pattern, created new offices, transferred functions, and redefined roles of existing positions. Given their relatively recent implementation, DBM faces the challenge of properly monitoring and evaluating the effectiveness of the reorganization efforts undertaken during the outgoing administration. Moreover, the creation and expansion of offices meant more physical space requirements, although the AS has been taking steps to address this constraint. The succeeding management should evaluate the effectiveness of the organization's structural changes for continuous improvement and innovation in order to meet future demands.

Retaining Talent and Attracting New Blood

Yet another key challenge that the institution faces is a potential bleed of talent due to anticipated retirements and other trends. In a study conducted by the KM TWG and the AS-HRDD, about a third of DBM's incumbent permanent officials and staff are aged 55 and above and would retire within the next five years. 48 At the other end of the age spectrum are the "Millennials" who are now 34 years old and below and comprise about a third (32 percent) of DBM's population. The same shows for those who were born in 1980 and later, and who were hired by DBM beginning 2001: 60 percent have stayed with DBM. However, the 40 percent have left the service after staying for an average of about three years.

Table 2.	Permanent DBM Officials and	
	Staff by Age Group	

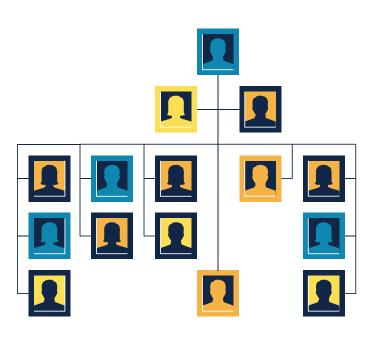
Age Group	Population	Share of Total	Average Years in Service
Baby Boomers			
60-64	98	13%	35
55-59	141	19%	32
50-54	102	14%	26
Generation X			
45-49	42	6%	22
40-44	50	7%	15
35-39	65	9%	11
Millenials			
30-34	87	12%	6
25-29	100	14%	3
20-24	48	7%	1

Source: AS-HRDD data as of January 2016

Should these trends continue, DBM faces the risk of losing a significant part of its current workforce and knowledge base. The situation, however, presents an opportunity: to pay attention to the need to properly document and share the "institutional memory" of senior staff; move deserving staff up the ranks; and in doing so, strengthen succession planning practices, adapt to the trend of attrition and attract new blood by continuing to promote innovative practices, and enhance DBM's credibility as a reform champion. To take advantage of these opportunities, DBM must sustain its efforts in strengthening HR development, as well as in scaling up organizational learning and knowledge management endeavors. These efforts, as well as how the new phase of PFM Reforms will take shape will also be instrumental in addressing the so-called "reform fatigue" among DBM officials and staff.

Further improvement of systems and maintaining the DBM QMS Certifiable to ISO 9001 requirements

Efforts to digitize processes in budgeting and DBM's internal management modernized the way work gets done in the department. However, glitches in technology still need to be addressed and smoothened out. While the effectivity of the DBM ISO QMS Certificate is until September 14, 2018, the implementation of the DBM ISO 9001:2008 QMS has to undergo Surveillance Audits by the CIP in 2016 and 2017 to ensure the department's continued compliance with the ISO standards and the department's policies and processes. However, the ISO 9001:2008 QMS standards would be globally phased out effective at the end of September 2018. Hence, the DBM should start working out its migration to the new version of ISO 9001:2015 before the DBM ISO 9001:2008 QMS Certificate expires. Though the re-certification process may be just as tedious as the original, DBM officials and staffs have embraced the need for an ISO Certification: in the realization of the Department's vision to be an institution composed of highly competent and motivated public servants who observe the highest standards of professionalism and integrity to provide quality delivery of services.



INSIGHT FROM A DBM YOUNG SENIOR OFFICIAL

From Fear to Trust: A Reflection

They said that public service is thankless—more so, if you work in a strategic and powerful agency as the DBM. You would nearly have a love-hate relationship with the public you serve: the agencies, with whom you need to be strict, like a parent as we set rules, monitor performance, and execute punishment when needed; and the general public, for whom you ought to be transparent and open, but opening yourself up for criticism and misinterpretation.

Six years of this kind of experience, nevertheless, strengthened my heart.

Despite international recognition for budget transparency and participation,unprecedented public investments in social and economic services, and institutionalizing frameworks and performance metrics for budgeting, the DBM sits alone, unrecognized for much of the work it has done here locally.

Historically, the DBM has been a silent worker that draws strength from its professional and diligent workforce.In its silence, however, there are cracks. My experience here involved sensing some fear, some distrust, and some silos. Gaps were perceptible: between the decision-makers and the implementers, the leaders and the staff, the "organic" staff and the so-called "outsiders," the central and the regional offices, and among and within teams.

Perhaps these dynamics developed over the years—over changes in the leadership, the political climate and the people's needs; over the lack of capacity building, or the lack of basic support systems for government employees. There was basic trust (or perhaps, courtesy), a modest platform.

But to move forward, we needed more than the technical competence our jobs required of us. We had to improve our relationships, work on these relationships with one another, with each office and team, with our client agencies, and with the public we serve—to do our work purposefully despite our limited time and circumstances.

The DBM embarked on the difficult task of rebuilding trust in government: from becoming part of the Open Government Partnership to publishing layman versions of

By Undersecretary Clare G. Amador¹

the GAA; from welcoming CSOs to the budget process to handholding the government agencies for performance budgeting to creating a culture of empowerment for the people we serve and the people in government. We pursued capacity building and team building activities across units and locations. We strengthened the connection between the staff and the management. We opened access to information and scholarships. We organized town hall meetings and dialogues at various levels, and we established an internal communication system. The result was far from perfect, but it was a good start.

The DBM Tibay, the unfriendly deadlines of the reforms we have set, and the obligatory engagement of the DBM with our stakeholders forced us to know the people we work with and the people we serve. Despite the unsettling relationship-building, the results have shown that conversations, ideas, and the networks amongst us have been enriched: work is now easier to do.

Thus, we moved from fear to trust, from silence to empowerment, from merely working to rediscovering meaning in our work. The DBM emerged at the heart of governance reforms: vilified, but holding strong with integrity.

I have learned that the joy of experiencing life is about why you do what you do, your connection to the people you're with, and who you become in the process, and not so much about what you have achieved. The DBM has strengthened my heart—to face crazier challenges, take greater risks, and be consistently sincere—making it even more formidable and ready for public service. I know I am not the only one.

Thank you, DBM.

The DBM—a team of genuine public servants—will keep building trust in government. From merely calling themselves "good soldiers," they now form the stronger family of empowered Filipinos who will stand for good governance. And that is just the beginning.

¹ Amador served as Chief of Staff of the Office of Secretary Florencio B. Abad from June 2010 to June 2016. She spearheaded the DBM Tibay, which includes the Junior Leadership Development (JLD) program.

A REVITALIZED DBM

The DBM had pursued institutional strengthening efforts to support the sustained rollout of reforms. Aside from investing in its human resources and streamlining its systems, DBM also fine-tuned the organization of its bureaus, offices, and units to enhance the agency's service delivery and performance.

Internal Audit Service (IAS)

Attached Agencies:

Government Procurement Policy Board- Technical Support Office (GPPB-TSO)

Procurement Service (PS)

Office of the Secretary

Oversees the exercise of the mandate of DBM and the discharge of its power and functions

Comprised of the DBM Secretary, his Undersecretaries and Assistant Secretaries, and their respective offices

Internal Management (IM) Group

Oversees the provision of administrative, internal planning, legal, human resource management and development, knowledge management, finance and management services within DBM.

Administrative Service (AS)

Finance Service (FS)

Information and Communications Technology Systems Service (ICTSS)

Knowledge Management and Fiscal Transparency Service (KMFTS)

Legal Service (LS)

Planning and Management Service (PMS)

Comptroller General (CG) Group

Develops and reviews public expenditure management policies, standards, and internal controls, for compliance of DBM and other agencies, including LGUs

The Group is also tasked to strengthen the capacity of agencies and PFM professionals in implementing such policies and standards.

> Public Expenditure Management Bureau (PEMB)*

Regional Coordination Unit (RCU)**

Budget Preparation and Execution (BPE) Group

Conducts budget preparation activities and supervises budget execution in coordination with other DBM units, oversight and other agencies

Budget Technical Bureau (BTB)

Budget Management Bureau (BMB) for Economic Development Sector (EDS)

BMB for Human Development Sector (HDS)

BMB for Good Governance Sector (GGS)

BMB for Security, Peace and Justice Sector (SPJS)

BMB for Food Security, Ecological Protection and Climate Change Management Sector (FSEPCCMS)

Budget Performance Monitoring and Evaluation (BPME) Group

Develops and implements monitoring and evaluation (M&E) frameworks and systems that link the expenditures of agencies with measurable results, and provides strategic M&E reports for policy recommendations and decision-making

Performance Monitoring and Evaluation Bureau (PMEB)

Budget Policy and Strategy (BPS) Group

Conducts fiscal policy research and planning, oversees the review of legislation and executive issuances that impact budget allocation, conceptualizes and manages budgeting innovations, and acts as Secretariat of the DBCC

Fiscal Policy and Reforms Bureau (FPRB)

Department Legislative Liaison Office (DLLO)**

Organization and Systems Improvement (OSI) Group

Develops policies and guidelines on organization, staffing, compensation and position classification, as well as measures on systems and productivity improvement to enhance efficiency and improve service delivery in government

Organization, Position Classification and Compensation Bureau (OPCCB)

Systems and Productivity Improvement Bureau (SPIB)

283

Regional Offices (ROs) (17) This fine-tuned organizational structure enables DBM to continue championing reforms. In addition, DBM must maintain compliance with ISO efforts, sustain human resource management initiatives, and strengthen knowledge management.

Sources: SPIB, DBM Department Orders Nos. 2014-4 and 2015-7, as amended

 $^{^{\}star}$ PEMB includes two (2) divisions to handle the PFM Certificate Program

^{**} Items are currently lumped or straight listed under OSEC

Conclusion • DBM's Institutional Strengthening Efforts

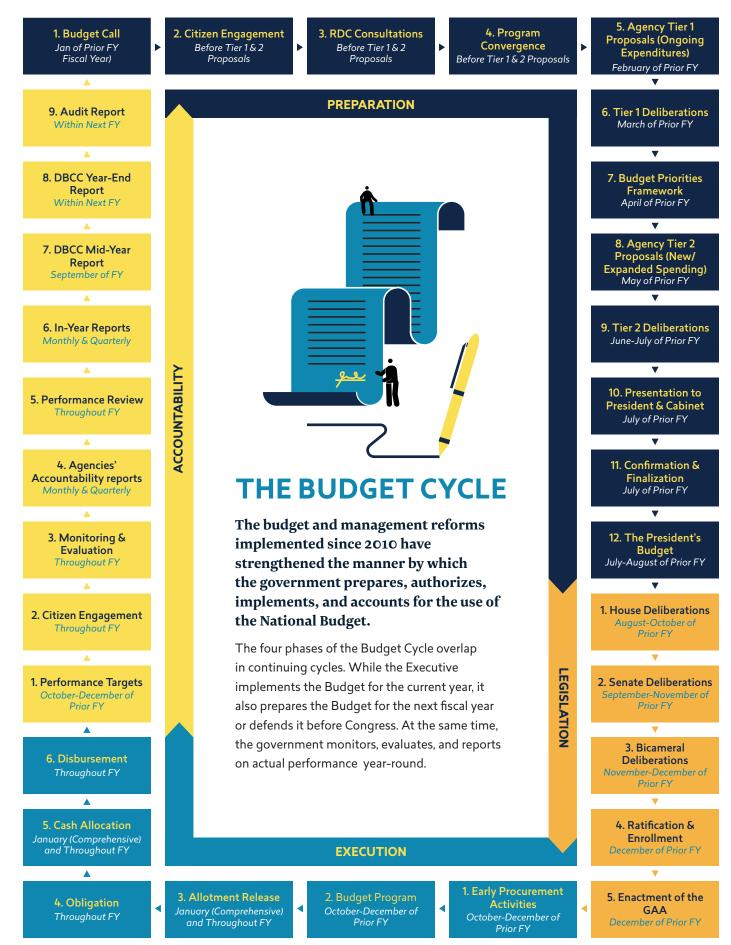
DBM's Institutional Strengthening Efforts

NOTES

- ¹ In 2011, the DBM initially attempted to revisit the DBM's organizational structure based on its 2009 Rationalization Plan. This initiative, however, was put on hold as the DBM needed to focus on speeding up spending. In a way, the postponement gave the DBM an opportunity to consider the latest PFM reforms introduced from that time in revisiting its organizational structure.
- ² Section 84 (Institutional Strengthening and Productivity Improvement in Agency Organization and Operations and Implementation of Reorganization Mandated by Law) of the General Provisions (GP) of the 2015 GAA states that "The government shall adopt institutional strengthening measures to enhance productivity and improve service delivery". This was reiterated and elaborated on in Section 90 of the GP of the 2016 GAA. However, Section 89 of the GP of the 2016 GAA states that the creation of third level positions—i.e., SG 25 positions and up—require Presidential Approval.
- ³ These steps or strategies were expressed in various internal orders of the DBM, particularly: Department Order (D.O.) No. 2014–4, "Delineation of Functions of DBM Senior Officials," dated March 31, 2014, D.O. No. 2015–7, "Implementation of the DBM Institutional Strengthening Efforts under an Interim Set-Up," dated April 13, 2015, as amended; and D.O. No. 2016–9, "Implementation of the Department of Budget and Management's (DBM) Institutional Strengthening Efforts under a Reorganized Set-up", dated June 16, 2016
- ⁴ D.O. No. 2014-4 defined six (6) functional groups (see subsequent portions of this section) and identified the Senior Officials (i.e. the Undersecretaries and Assistant Secretaries) which lead these functional groups.
- The DBM's previous organizational structure was composed of three functional groups: Budget and Management Policy; Budget and Management Operations; and Corporate Affairs.
- ⁵ I.e. Bureaus, Services, Offices, and other units (permanent and ad-hoc) of the DBM; as well as their respective sub-units (e.g. divisions and sections under Bureaus, Services, and Offices).
- ⁶ D.O. No. 2015-7 specifically identified the need to create organic offices for a) the formulation and implementation of a monitoring and evaluation (M&E) policy framework, and b) the development, review, and refinement of public expenditure policies and standards, including the operationalization of the integrated FMIS.
- ⁷ Implemented through D.O. No. 2015-7, as amended.
- ⁸ These modifications adhered to the "scrap and build" policy wherein existing vacant funded positions will be abolished to create items concerned.
- ⁹ Consistent with Section 89 of the GP of the 2016 GAA which authorizes the President to create new and modify the existing offices and positions in the Executive Branch whenever public interest warrants, the DBM submitted a request to the Office of the President (OP) in November 2015 for authority to create the proposed Director IV/SG 28 and Director III/SG 27 positions for the Bureaus/Services concerned. To date, said DBM request is still under review of the OP.
- ¹⁰ The Budget Union for the Declaration of Genuine Employees' Thrusts
- ¹¹ The BPS Group was known as the Budget and Management Policy Group under the 2009 Rationalization Plan. The BPS Group retains many of the functions that it used to have, except those pertaining to organizational, staffing, and compensation management (see OSI Group)
- Usec. Laura B. Pascua and Asec. Amelita D. Castillo, both career officials, lead the BPS Group.
- ¹² FPRB used to be known simply as the Fiscal Planning Bureau.
- ¹³ The Reforms Division used to be part of the CPRS (now PMS). The Assistant Director position of CPRS was also transferred to FPRB. In effect, the Bureau now has two Assistant Director positions.
- ¹⁴ DLLO is still under OSEC but is currently being supervised by the functional heads of the BPS Group.
- 15 The BPE Group was known as the Budget and Management Operations Group under the 2009 Rationalization Plan and largely retained its

- original functions. The Group still retains BTB and five of the BMBs; while two of the BMBs were moved to other groups.
- Usec. Luz M. Cantor and Asec. Tina Rose Marie L. Canda, both career officials, lead the BPE Group.
- ¹⁶ See Linking Planning and Budgeting.
- ¹⁷ There were originally seven BMBs, but the other two—BMB-F, which covered GOCCs, and BMB-G, which handled the LGUs' shares in the National Budget as well as certain SPFs like the Calamity Fund and the former PDAF—were renamed and transferred to other functional groups, and their functions modified (see succeeding sections of the article).
- ¹⁸ Formerly the Budget Technical Service
- ¹⁹ An IT system that would link the financial processes of the DBM and the Bureau of the Treasury (BTr) in order to collect and organize government financial information in a central database to support the performance of the following PFM functions: Budget Management, Commitments Management, Payments Management, Receipts Management, Cash Management, Accounting, and Fiscal Reporting.
- ²⁰ The MMDA was retained under the jurisdiction of the RO-NCR.
- ²¹ Initially, the BMB-A was renamed as the BMB for Economic Development and Food Security Sector, but the coverage of the DA was transferred to the BMB-E. Hence, the said bureaus were renamed accordingly.
- These functions which were previously with BMB-F were transferred to the BMB for Good Governance Sector. Apart from these are the evaluation of budget proposals of chartered GOCCs requesting budgetary support from the national government, formulation of policies, standards, and guidelines on organization, staffing, and compensation of GOCCs under the DBM. Its functions also include the preparation of position papers on bills or executive issuances with budgetary which are related to GOCCs, including the concerns of the local water districts.
- ²³ Tis function was transferred to the BMB for Security, Peace, and Justice Sector from BMB-G. Specifically, this is the administration of the IRA, special shares of LGUs in the proceeds of national taxes, and other allocations to LGUs
- ²⁴ The Group, also informally called the "M&E Group," is led by Usec. Mario L. Relampagos, a career official; and Asec. Maxine Tanya M. Hamada, a coterminous official who was hired to support the development of the DBM's M&E function.
- 25 The BMB-G was renamed into the PMEB and its functions were redefined.
- ²⁶ The administration of ZBB studies (see Linking Planning and Budgeting) was transferred from FPRB to the PMEB.
- ²⁷ The SPDS, composed of one division and reporting directly under the BPME Group's lead senior officials, was created as an interim set-up.
- ²⁸ The BMB-F was renamed into the PEMB and its functions were redefined
- $^{\rm 29}$ Internal control policies were initially developed and incubated by the SPIR
- ³⁰ Under the interim set-up, the PFMI TWG is composed of the Training Division and other staff of the TIS.
- ³¹ The transfer of the Management Division from the former Financial Management Service (now FS) was already effected under DBM Office Order No. 2014-134 dated March 31, 2014
- ³² See previous note.
- ³³ Prior to the formal renaming of TIS into the KMFTS, the DBM issued OO No. 2015-263 on June 16, 2015 to establish the PFMI TWG and the KM TWG. The latter was composed of the TIS-Information Division and the OSEC-StratComm. The KM TWG was responsible for the

- documentation of budget reforms implemented since 2010, as published through this book.
- ³⁴ It will have three divisions, namely: Knowledge Management Division; Fiscal Transparency Division; and Publications Division. The first two divisions correspond to each of the two (2) overall functions of the Service: while the third division caters to both functions.
- ³⁵ Knowledge assets include those which are explicit, e.g., records, documents, data, and other "hard" forms of knowledge; and those which are tacit, e.g., the "institutional memory" of Senior DBM officials and staff, experience, networks, and other "soft" forms of knowledge.
- ³⁶ In budgetary parlance, "OSEC" is used to refer to a whole Department in contrast to its line agencies. In this particular instance, "OSEC" refers not to the whole DBM but to the offices and personnel reporting directly to the Secretary.
- ³⁷ Substantiated by an interview with Mr. Rainier Diaz, OIC Supervising Budget and Management Specialist of the Public Expenditure Management Bureau
- 38 Substantiated by interviews with employees from BMB-EDS and BMB-HDS in February 2016
- 39 Substantiated by interviews with CAO Lolita Matias and Usec. and CIO Richard Mova
- ⁴⁰ The ISO is a global federation of bodies that administer national standards and helps to develop international standards for services, products, and systems. ISO 9001:2008 pertains to a set of quality management system standards used worldwide to assure consistency of product quality and reliability
- 41 "Institutionalizing the Structure, Mechanisms, and Standards to Implement the Government Quality Management Program (GQMP)" dated February 23, 2007
- ⁴² Systems Thinking is defined as the process of understanding how things influence one another within a whole. Within an organization, systems are composed of people, structures, and processed.
- ⁴³ Directors, Assistant Directors, and Unit Heads
- ⁴⁴ The DBM Perception Assessment Report was conducted by the Internal Audit Service from September 7-21, 2015 upon the instruction of Secretary Abad, while the H.E.A.R.T (Happiness, Engagement, Assertiveness, Responsibility, Trust, and Initiative) Survey and focus group discussions were conducted by i-CLD Consulting, Inc. from October 20-November 5, 2015.
- $^{\rm 45}$ Substantiated by an interview with Ms. Lolita P. Matias, Division Chief of the AS-HRDD
- ⁴⁶ Specifically by the Philippines Australia Human Resource and Organisational Development Facility
- ⁴⁷ In the production of the January-March 2016 issue of the DBM Bulletin, KM TWG interviewed over fifteen employees in the DBM for the article entitled "Our Reform Story".
- ⁴⁸ Thirteen percent of the DBM population are currently aged 60 and above and are eligible for early retirement in 2016, unless they stay on until the mandatory retirement age of 65. An additional 19 percent are aged 55 to 59 at present and could retire within five years from now if they opt for early retirement, to a maximum of ten years if they opt to stay until mandatory retirement.



Conclusion ∙ The Budget Cycle ∙ Conclusion

A. BUDGET PREPARATION

1. Budget Call

Jan of Prior Fiscal Year (FY)1

Budget preparation starts with the Budget Call², which sets the parameters and procedures to guide agencies in preparing their respective proposed budgets.

2. Citizen Engagement

Before Tier 1 & 2 Proposals³

Agencies engage citizens as they prepare their proposed budgets, through the Budget Partnership Agreements with civil society organizations (CSOs), Bottom-Up Budgeting (BUB), and other participatory budgeting mechanisms.

3. RDC Consultations

Before Tier 1 & 2 Proposals³

Agencies consult with Regional Development Councils (RDCs) to make sure that their respective budget proposals are aligned with the regions' development needs and priorities.

4. Program Convergence

Before Tier 1 & 2 Proposals³

Lead and contributing agencies for each program priority of the government (for example, tourism) meet and synergize their proposed budgets to meet target outcomes.

5. Agency Tier 1 Proposals

February of Prior FY⁴

Agencies prepare the forward estimates (FEs) or current costs of their ongoing programs and projects and submit these for the "Tier 1" stage of 2TBA.

6. Tier 1 Deliberations

March of Prior FY

Agencies prepare the forward estimates (FEs) or current costs of their ongoing programs and projects and submit these for the "Tier 1" stage of 2TBA.

7. Budget Priorities Framework

April of Prior FY

This document spells out the economic forecasts and fiscal targets for the budget year, the total cost of ongoing spending under Tier 1, and identifies the fiscal space: the available resources for new programs and projects or the expansion of existing ones. The Framework defines priority sectors and

locations, and other guidelines that agencies must comply with in preparing their Tier 2 budget proposals.

8. Agency Tier 2 Proposals

May of Prior FY

After undertaking further consultations with CSOs, RDCs, and other agencies, agencies prepare their proposals for new programs and projects or the expansion of existing ones.

Agencies submit both their proposed Tier 1 and Tier 2 budgets through the Online Submission of Budget Documents System.

9. Tier 2 Deliberations

June to July of Prior FY

Like in Tier 1, the DBM conducts TBH and ERB to review the Tier 2 proposals of agencies. Other government bodies are also involved in reviewing such proposals: the NEDA Investment Coordination Committee (ICC) for capital projects costing P1 billion or more and for PPP-related proposals; the DBCC Subcommittee on Program & Project Appraisal (SC-PPA) for new or expanded programs or projects costing P300 million to less than P1 billion; the NEDA Infrastructure Committee (InfraComm) for all infrastructure projects in line with the Three-Year Rolling Infrastructure Program (TRIP); the GCG and DoF for the proposals of GOCCs; and the MITHI committee for ICT projects.

10. Presentation to the President and the Cabinet

July of Prior FY

The DBM, DoF, and NEDA, with the BSP (as the DBCC) present the proposed Budget before the President and the Cabinet for discussion and approval.

11. Consolidation, Validation, and Confirmation

July of Prior FY

The DBM validates the approved budgets and consolidates these into the Budget of Expenditures and Sources of Financing (BESF) and other budget documents.

12. The President's Budget

July to August of Prior FY⁵

The 1987 Constitution mandates the President to submit the Proposed Budget to Congress within 30 days from the opening of the regular session of Congress. The proposed Budgets for 2012 to 2016 had been consistently submitted one working day after the opening of the regular session. In addition, the comprehensiveness and level of detail of the Proposed Budget had been improved.

¹A Fiscal Year is a period of twelve months for which a government plans its management of money.

B. BUDGET LEGISLATION

1. House Deliberations

August to October of Prior FY

The Budget bill is tackled by Congress like any legislation.
Thus, the Committee on Appropriations of the House of
Representatives holds public hearings on the proposed Budget.
The Committee then sponsors the recommended General
Appropriations Bill (GAB) before the House in plenary. Once
approved, the House transmits the GAB to the Senate.

2. Senate Deliberations

September to November of Prior FY

Unlike normal legislation, the Constitution first requires the House to approve the GAB before the Senate considers the same. However, to expedite the process, the Senate Committee on Finance usually starts hearings on the President's Budget well before the House formally transmits the GAB. Like in the House, the Committee on Finance sponsors the GAB in plenary, which then approves the Senate version of the GAB.

3. Bicameral Deliberations

Nov-Dec of Prior FY

After the House and the Senate approve their versions of the GAB, they each form a panel of lawmakers that will constitute the Bicameral Conference Committee or Bicam.

4. Ratification and Enrolment

December of Prior FY

The Harmonized or "Bicam" version of the GAB is then submitted back to both Houses, which then vote to ratify the final GAB. Both Houses then submit or "enrol" the ratified GAB to the President.

5. Enactment

December of Prior FY

Budget legislation ends when the President signs the GAA into law. Prior to this, the President may veto or set conditions for implementation of certain items in the GAA, which are then specified in the President's Veto Message. Unlike other legislation, the President may effect a "line item veto" of specific provisions of the GAB.

If in case Congress fails to pass the GAB on time, the President may re-enact the previous year's GAA until such time that the fresh Budget is passed. The Budgets from 2011 to 2016 have all been enacted on time.

C. BUDGET EXECUTION

1. Early Procurement Activities

October to December of Prior FY

Agencies are required to prepare their Annual Procurement Plans and other bid documents before the new fiscal year starts. Moreover, the government adopted a policy of allowing agencies—such as the DPWH and others which implement infrastructure projects—to bid their projects before the GAA is enacted. Early bidding allows agencies to award their approved projects as soon as the new GAA takes effect.

2. Budget Program

October to December of Prior FY

Agencies submit Budget Execution Documents (BEDs) to outline their financial plans and performance targets for the year. The DBM consolidates these plans into the budget program, which breaks down the allotment and cash releases for each month of the year.

3. Allotment Release

January (Comprehensive) and Throughout FY

The DBM issues allotments to agencies to authorize the latter to incur obligations. With the GAA-as-Release Document, the enacted Budget itself serves as the allotment release for all budget items except those contained in a negative list that are issued the Special Allotment Release Orders (SAROs) after agencies comply with the documentary requirements.

4. Obligation

Throughout FY

Agencies incur liabilities that the national government will pay for, as they implement programs, activities, and projects. Agencies incur obligations when they hire new staff or enter into a contract with suppliers of goods and services that are subject to a transparent and competitive procurement process.

5. Cash Allocation

January (Comprehensive) and Throughout FY

The DBM issues disbursement authorities, such as the Notice of Cash Allocation (NCA), to authorize an agency to pay the obligations it incurs. To ease budget execution, the DBM issues comprehensive NCAs to cover the cash requirements of agencies for the first semester.

²The DBM issues the National Budget Call for NGAs, including SUCs; and the Corporate Budget Call for GOCCs.

³Citizen engagement, consultation with RDCs, and Program Convergence Budgeting do not happen sequentially. Rather, these must be conducted before agencies submit their proposals for Tier 1 (February) and Tier 2 (May).

Before the 2TBA was adopted, agencies submit their proposed budgets—both for ongoing programs as well as new or expanded expenditures—once.

⁵The 2017 Proposed Budget is scheduled to be submitted to Congress just before the Constitutional deadline, or on August 24, 2016, in order to give the incoming Duterte administration a chance to review the Proposed Budget which was prepared during the Aquino administration.

6. Disbursement

Throughout FY

Monies are paid out from the Treasury to settle obligations that government incurred for the delivery of services to citizens. To ease the payments process, the DBM introduced checkless and cashless disbursement schemes. The DoF-BTr also implemented the TSA to improve the management of the government's cash resources.

D. BUDGET ACCOUNTABILITY

1. Performance Targets

January of FY

Budget accountability starts with the setting of targets that agencies are to be held accountable for. With the Performance-Informed Budget, the GAA now contains the targeted outcomes, outputs and performance indicators of each agency. These targets are also reflected in agencies' BEDs (see "Budget Program" under Budget Execution), which effectively serve as the agencies' plans for the year.

2. Citizen Engagement

Throughout FY

To empower citizens during Budget Accountability, the government ensures transparency--agencies disclose their budgets, reports, and other relevant information through the Transparency Seal; and make available data in open format. In addition, the government also publishes the People's Budget along with other technical documents and reports.

Citizens participate formally in the monitoring of programs and projects through BPAs, BUB, and other mechanisms. In addition, CSOs participate in the audit process through the COA's Citizens' Participatory Audit.

3. Monitoring and Evaluation

Throughout FY

Agencies must set-up and implement monitoring and evaluation mechanisms to ascertain the effectiveness of the programs and projects on which they spend. Agencies must have internal control mechanisms to ensure that public funds are spent and accounted for properly.

4. Agencies' Accountability Reports

Monthly and Quarterly

Agencies submit Financial Accountability Reports on a monthly or quarterly basis, as required by the DBM and the COA. These reports are submitted online through the Unified Reporting System.

5. Performance Review

Throughout FY

The DBM reviews the financial and physical performance of agencies against their targets. Review mechanisms include: the ZBB, to evaluate the efficiency and effectiveness of programs; and the FTDUs, to closely monitor agencies' performance and address bottlenecks proactively.

6. In -Year Reports

Monthly and Quarterly

The DoF and the DBM regularly publish snapshots of the government's fiscal performance, revenue collections, debt, and expenditures.

7. DBCC Mid-Year Report

By September of FY

The DBCC publishes a comprehensive report on macroeconomic developments, the fiscal situation of the national government, and the performance of key programs and projects. The Mid-Year Report also discusses any adjustments that the DBCC makes to the government's economic projections and fiscal targets for the rest of the year.

8. DBCC Year-End Report

Within the Following FY

The DBCC publishes another comprehensive report covering the full year. Compared to the Mid-Year Report, the Year-End Report provides more discussions and details about actual revenue and expenditure outturns against program, and the financial and physical performance of priority programs.

9. Audit

Within the Following FY

The COA reviews the accounts of each agency to ascertain if public funds are used properly, according to the law and standards, and with value-for-money. The COA produces audit reports for each agency; a whole-of-government Annual Financial Report; as well as Special Audit Reports. The DBM uses COA's Audit Reports in confirming agency performance, determining budgetary levels for agencies, and addressing issues in fund usage.

Bibliography

- Abad, F. (2014). On the cusp of budget transformation: The work for an inclusive budget process under the Aquino administration. The Philippine Review of Economics, 51(1), 28-59.
- Abad, F. & Capistrano, F. (2013). Governance and political reform through budget reform. Manila: Metrobank Foundation Professional Chair for Public Service and Governance 2012-2013.
- Abad, H., Bag-ao, K., & Gerona-Robredo, L. (2015, September 8).

 House Bill No. 6117. An Act to Enforce Greater Accountability in PFM by Strengthening Congress' Power of the Purse, Instituting an Integrated PFM System, and Increasing Budget Transparency and Participation, and for Other Purposes.

 Quezon City, Philippines.
- Abad: Gov't won't slash health workers' magna carta benefits. (2012, June 11). *Philippine Star.* Retrieved from www.philstar.com
- Affiliated Network for Social Accountability-East Asia and the Pacific. (2013). Assessment of the budget partnership agreement. Commissioned by the Department of Budget and Management with the support of the Public Financial Management Program of the Australian Department of Foreign Affairs and Trade (formerly AusAid).
- Almazan, J. (2015). "ISO 9001:2008 affirms DBM's quality service delivery." In the DBM Bulletin, October-December 2015. Retrieved from: http://www.dbm.gov.ph/wp-content/uploads/DBM%20Publications/Bulletin/2015/Bulletin_December23_2015_E_Final.pdf

- Andrews, M., Cangiano, M., Cole, N., de Renzio, P., Krause, P., & Seligmann, R. (2014). *This is PFM.* CID Working Paper 285. Cambridge, MA: Center for International Development at Harvard University.
- Angara, S. (2015, May 25). Explanatory note of SBN-2777.

 Retrieved from http://www.senate.gov.ph/lis/bill_res.
 aspx?congress=16&q=SBN-2777
- Aquino, B. (2010, August 24). *President's budget message 2011*. Retrieved from www.dbm.gov.ph: http://www.dbm.gov.ph/?page_id=632
- Aquino, B. (2011). President's budget message 2011. Manila, Philippines: Department of Budget and Management.
- Aquino, B. (2012). President's budget message fiscal year 2013. Manila, Philippines: DBM. Retrieved from http://www.dbm.gov.ph/?paqe_id=3692
- Aquino, B. (2013). Statement on the Abolition of PDAF. Delivered 23 August 2013.
- Aquino, B. (2013a). Speech of President Aquino at the ceremonial launch of the Sajahatra Bangsamoro Program. Delivered 11 February 2013. Retrieved from http://www.gov.ph/2013/02/11/english-translation-speech-of-president-aquino-at-the-ceremonial-launch-of-the-sajahatra-bangsamoro-program-february-11-2013/

- Aquino, B. (2015, July 27). [English] *Benigno S. Aquino III, Sixth State of the Nation Address*, July 27, 2015. Retrieved from http://www.gov.ph/2015/07/27/english-president-aquino-sixth-sona/
- Aquino, B. (2015). President's budget message fiscal year 2016.

 Manila: Department of Budget and Management. Retrieved from http://www.dbm.gov.ph/?page_id=632
- Aquino, B. (2016). Speech of President Aquino at GOCC Dividends Day. Manila: Official Gazette.
- Armstrong,, N. (2005). Integrity, transparency and accountability in public administration: Recent trends, regional and international developments and emerging issues. New York: United Nations. Retrieved from http://unpan1.un.org.intradoc/groups/public/documents/un.unpan020955.pdf
- Asian Development Bank. (2002). *Understanding public procurement* [on-line serial], (3). Retrieved from http://www.adb.org/publications/understanding-public-procurement
- ADB. (2007) Philippines Critical Development Constraints. Manila:
- ADB. (2011). Social Safety Nets. In ADB, Diagnosing the Philippine Economy: Toward Inclusive Growth (p. 87). Manila: ADB
- ADB. (2013). Civil society briefs: Philippines. Manila, Philippines: ADB. Retrieved from http://www.adb.org/sites/default/files/publication/30174/csb-phi.pdf
- ADB. (2013a). Country Procurement Assessment Report Philippines 2012. Retrieved from http://www.adb.org/documents/philippines-country-procurement-assessment-report-2012
- ADB. (2013b). Results-based management framework in the Philippines: A guidebook. Mandaluyong City: ADB. Retrieved from http://www.adb.org
- Asis, R., Mina, C., Reyes, C., and Tabuga, A. (2013). *Promoting inclusive growth through the 4Ps.* PIDS Discussion Paper Series, 2013-09. Retrieved from http://dirp3.pids.gov.ph/ris/dps/pidsdps1309_rev.pdf.
- Australian Agency for International Development. (2006). Reform agenda 002: Establishing a performance-based/outcomeoriented culture in fiscal management (phase 1). Prepared under Philippines-Australia Economic Governance Reform Project (PEGR) by P.D.P Australia PTY Itd
- AusAid- PFM Program. (2013). Report on conceptual design for Philippines Government Integrated Financial Management Information System (GIFMIS). Manila: PricewaterhouseCoopers Pvt. Ltd.
- Blondal, J. (2010). Budgeting in the Philippines. OECD Journal of Budgeting Volume 2010/2, 1-22
- Bombarda, A. (2015, June). *Proposal: A Capacity-Development Program to Sustain Reforms Beyond 2016*. Manila, Philippines: DBM.
- Boncodin, E. (2008). Case study: The influence of the budget process on governance effectiveness. In *Philippine Human Development Report 2008/2009*. Quezon City: Human Development Network. Retrieved from http://hdn.org.ph/wpcontent/uploads/2009/05/dp05_boncodin.pdf

- Briones, R. (2013, July 24). Impact assessment of the agricultural production support services of the Department of Agriculture on the income of poor farmers/ fisherfolk: Review of the evidence.

 Paper presented at Seminar Series on Zero-Based Budgeting (ZBB), Quezon City. Available at http://www.dbm.gov.ph/wpcontent/uploads/DBM%20Publications/FPB/ZBB-2012/f.pdf
- Bureau of Local Government Finance (n.d.). Statements of receipts and expenditures for CY 2009. Available at: http://blgf.gov.ph/wp-content/uploads/2015/12/FY-2009-FISCAL-DATA.xls
- Cabinet Cluster on Good Governance and Anti-Corruption (2015).

 Local Government Units Public Financial Management
 (LGU PFM) [scorecard]. Available at http://www.gov.ph/
 governance/lgu-pfm/wp-content/uploads/sites/14/2015/08/
 Q1-Q2-2015-LGU-PFM.pdf
- Calengo, M. (2014, September). Real women, real stories, real life. Kababaihan at Kasaysayan, Vol. 1, Issue 1.
- Campos, J., Syquia L. (2005). Managing the politics of reform:

 Overhauling the legal infrastructure of public procurement in the Philippines. Washington DC: World Bank.
- Chêne, M. (2009). The implementation of Integrated Financial Information Management Systems (IFMS). Retrieved from http://www.u4.no/helpdesk/helpdesk/query.cfm?id=196
- Chua, R. (2010). Drilon: 25 months of bonus in MWSS obscene. (2010, September 1). ABS-CBN News. Retrieved from http://rp3. abs-cbnnews.com/nation/08/31/10/drilon-25-months-bonus-mwss-obscene
- Chua, Y., & Cruz, B. (2004). "Pork by any name." In Chua, Y., Coronel, S., Cruz, B., & Rimban, L., The rulemakers: How the wealthy and well-born dominate the Congress. Manila: PCIJ.
- Commission on Audit. (2006). Audit report on Department of Education. Quezon City: COA.
- COA. (2010). Department of Agriculture: Observations and Recommendations. Quezon City: COA.
- COA (2013). Report No. 2012-03: Priority Development Assistance Fund (PDAF) and Various Infrastructures Including Local Projects (VILP).
- Contract signed for new IT system for efficient use of public funds. (2015, December 16). Retrieved from the DBM website www.dbm.gov.ph
- Coronel, S. (Ed.). (1998). Pork and other perks: Corruption and governance in the Philippines. Manila. Philippines: PCIJ.
- Coronel, S. (Ed.). (2000). Betrayals of the public trust: Investigative reports on corruption. Manila, Philippines: PCIJ, 2000.
- DBM kicks off new features on PDAF website. (2013, October 27).

 Official Gazette. Retrieved 26 March 2016, from http://www.
 gov.ph/2013/10/27/dbm-kicks-off-new-features-on-pdafwebsite/
- Denter, C., Watkins, J., and Dorotinsky, W. (2011). Financial management information systems: 25 years of World Bank experience on what works and what doesn't. Washington, DC: WB.
- "Defining a 'Fair Share". In Chua, Y., Coronel, S., Cruz, B., & Rimban, L., (2004.) The rulemakers: How the wealthy and well-born dominate the Congress. Quezon City: PCIJ.

- Department of Budget and Management. (n.d.). The disbursement acceleration program (Main). Available at http://www.dbm.gov.ph/?paqe_id=9769
- DBM. (n.d.-a). Constitutional and legal bases for the DAP. Available at http://www.dbm.gov.ph/?page_id=7364
- DBM (2006). Perfromance Budget of 20 Departments: Reforming Expenditure Management. Manila, Philippines: DBM.
- DBM. (2011). 2011 People's budget. Manila, Philippines: DBM.
- DBM. (2011, November 28). National Budget Circular No. 532.

 Retrieved from http://www.dbm.gov.ph/wp-content/
 uploads/Issuances/2011/National%20Budget%20Circular/
 NBC532/NBC532.pdf
- DBM. (2011, December 29). National Budget Circular No. 535.

 Retrieved from http://www.dbm.gov.ph/wp-content/uploads/
 Issuances/2011/National%20Budget%20Circular/NBC535/
 NBC535.pdf
- DBM. (2012). Policy guidelines and procedures in the preparation of the FY 2014 budget proposals. Manila: DBM.
- DBM. (2013). National Budget Memorandum 119. Manila: DBM.
- DBM. (2013a). National Budget Memorandum No. 118. Manila, Philippines: DBM.
- DBM. (2013b). 2013 Annual Report: Wielding the Budget as a Tool for Empowerment. Manila, Philippines: DBM.
- DBM. (2013, April). *The DBM Bulletin*. Retrieved from http://www.dbm.gov.ph/wp-content/uploads/DBM%20Publications/Bulletin/2013/2nd%20Qtr.pdf
- DBM. (2013, November 25). Circular Letter. Use of Online Reporting System for the Submission of Budget Execution Plans and Targets for 2014 and Subsequent Years. Manila, Philippines: DBM.
- DBM. (2014). Detailed list of DAP projects as of Decemeber 31, 2013.

 Available at http://www.dbm.gov.ph/wp-content/uploads/
 DAP/Dappage/Projects/07302014 Detailed List of DAP
 Projects_08042014.pdf
- DBM. (2014a). Department of Budget and Management: ISO 9001:2008 (Quality Management System) Certification. Manila, Philippines: DBM.
- DBM. (2014, Jan. 24). Joint Memorandum Circular No. 2014-01. Manila, Philippines: DBM.
- DBM. (2014, March 31). Delineation of functions of DBM senior officials. [Department Order]. Manila. Philippines: DBM.
- DBM. (2015). 2016 People's proposed budget. Manila, Philippines: DBM.
- DBM. (2015a). Program expenditure classification (PREXC): The next phase of the performance-informed budgeting. Manila, Philippines: DBM.
- DBM. (2015b). DBM perception assessment report (2015). Manila, Philippines: DBM.
- DBM. (2015c). Technical notes on the 2016 proposed national budget. Manila, Philippines: DBM.

- DBM. (2015, Jan. 28). Corporate Budget Memorandum No. 37. Manila, Philippines: DBM.
- DBM. (2015, April 13). Implementation of the DBM institutional strengthening efforts under an interim set-up [Department Order]. Manila, Philippines: DBM.
- DBM. (2015, June 8). Circular 2015-8. Guidelines to implement certain measures to facilitate budget execution pursuant to administrative order (AO) No. 46 for FY 2015 and subsequent years. Manila, Philippines: DBM.
- DBM. (2015, June 16). Establishing technical working groups on knowledge management and public financial management institute [Office Order]. Manila, Philippines: DBM.
- DBM. (2015, November 5). Briefer on DBM Quality Management System Certified to the ISO 9001:2008. Manila, Philippines: DBM.
- DBM. (2015, December 22). General Appropriations Act of the Philippines FY 2016. Quezon City: Official Gazette.
- DBM. (2016, March 21). 40 years for a bridge. Retrieved from https://www.youtube.com/watch?v=DU4Kjw8XmoY
- DBM. (2016, March 21). Empowering the poor. Retrieved from https://www.youtube.com/watch?v=rP03riTH4hs
- DBM. (2016, June 16). Implementation of the Department of Budget and Management's (DBM) institutional strengthening efforts under a reorganized set-up [Department Order].

 Manila, Philippines: DBM.
- Department of Finance. (2015, May 15). SEC integrated business registry system makes incorporation faster, easier. Retrieved from http://www.dof.gov.ph/index.php/sec-integrated-business-registry-system-makes-incorporation-faster-easier/
- DOF. (2016). Holistic, Equitable, and Revenue-Positive Tax Reform Attainable. Manila, Philippines: DOF.
- Department of Interior and Local Government. (2011). Performance challenge fund for local government units. Available at http://www.dilg.gov.ph/programsprojects/Performance-Challenge-Fund-for-Local-Government-Units/6/
- DILG. (2016). The performance challenge fund: Promoting good local governance towards better service delivery. 2015 Annual Accomplishment Report. Available at https://docs.google.com/viewerng/viewer?url=http://pcf.dilg.gov.ph/v3/wp-content/uploads/2016/03/2015-Annual-Accomplishment-Report.pdf
- Department of Public Works and Highways. (2011). DPWH focuses on Manila north road improvement. Manila, Philippines: DPWH.
- DPWH. (2014). 2014 Annual report. Manila. Philippines: DPWH.
- Department of Science and Technology. (2014). Project NOAH is our reliable partner to make Marikina a disaster-resilient city. Retrieved from http://www.dost.gov.ph/knowledge-resources/news/34-2014-news/572-project-noah-is-our-reliable-partner-marikina-city
- DOST. (2015). Free wifi project goes nationwide. Retrieved from http://icto.dost.gov.ph/free-wi-fi-project-goes-nationwide/
- De Renzio, P. & Wehner, J. (2015). The impacts of fiscal openness: A review of the evidence. Retrieved from http://www.fiscaltransparency.net/resourcesfiles/files/20150704112.pdf

- Development and Budget Coordination Committee. (2016). Fiscal Risks Statement 2015-2016. Retrieved from http://www.dbm.gov.ph/wp-content/uploads/DBCC_MATTERS/FiscalRiskStatement/FRS_2015-2016.pdf
- Diokno, B. E. (2010). Philippine fiscal behavior in recent history. *Philippine Review of Economics*, 47(1), 29-87.
- Dressel, B. (2012). Targeting the public purse: Advocacy coalitions and public finance in the Philippines. Administration & Society, 44(6), supplement pp. 65S-84S. Retrieved from https://www.academia.edu/2025584/Targeting_the_Public_Purse_Advocacy_Coalitions_and_Public_Finance_in_the_Philippines
- Drilon, F. (2015, May 6). Explanatory Note of Senate Bill.No. 2750.

 Retrieved from http://www.senate.gov.ph/lis/bill_res.

 aspx?congress=16&q=SBN-2750
- Fainbom, I., & Lienert, I. (2010, January). Reforming budget system laws. Retrieved from https://www.imf.org/external/pubs/ft/tnm/2010/tnm1001.pdf
- Feruglio, N. and Anderson, D. (2008). Overview of fiscal decentralization. In N. Feruglio and D. Anderson (Eds.), Fiscal decentralization handbook. Bratslava Regional Center: UNDP. Available at: http://siteresources.worldbank.org/PSGLP/Resources/FeruglioandAndersonoverviewofFiscaldecentralization.pdf
- Galang, J. (2001, August 15). Lessons learned from Erap's flawed poverty reduction plan. Business World, p.1.
- GCG. (2013). Frequently Asked Questions on the Compensation of Members of the Governing Boards of GOCCs. Retrieved from gcg.gov.ph
- GCG. (2014). 2014 Annual report defining strategic performance and leadership accountability. Manila, Philippines: Office of the President of the Philippines Governance Commission for Government owned or Controlled Corporations.
- GCG. (2015). Better governance in GOCC sector seen. Manila: Office of the President of the Philippines Governance Commission for Government Owned or Controlled Corporations.
- GCG. (2016). President Aquino approves privatization of IBC-13.

 Manila: Office of the President of the Philippine Governance
 Commission for Government Owned or Controlled
 Corporations.
- Generic Competency Dictionary for the Public Sector of the Philippine Government. (2016). Pasig: Philippines Australia Human Resource and Organizational Development Facility.
- Global Initiative for Fiscal Transperency (2012). High principles on fiscal transparency. Retrieved from http://www.fiscaltransparency. net/eng/principles.php
- GIFT (2014). About GIFT. Washington, DC: GIFT. Retrieved from http://www.fiscaltransparency.net/gift-onepagepresentation-2014.pdf
- GIFMIS. (2011). Philippine public financial management: Reform roadmap. Manila, Philippines: Government Integrated Financial Management Systems (GIFMIS) Committee.
- GOVPH. (2016, February 2). Philippines leaps six places in Economic Freedom Index. Official Gazette. Retrieved from http://www.gov.ph/2016/02/02/ph-gains-economic-freedom-anew/

- GIFT. (2015) "Meet the winners of ficsal transparency best practices!"

 Retrieved from: http://fiscaltransparency.net/winners_
 FOWG_one_pager_GIFT.pdf
- Grant Thornton. (2015). Innovation in public financial management in an increasingly complex and uncertain global environment: Global financial management leaders survey 2015. London: Grant Thornton.
- Guerrero, J. (2015). Remarks and presentation during the Open Government Partnership-GIFT Fiscal Openness Working Group Asia-Pacific Workshop on September 17, 2015, Manila.
- Human Development Network. (2009). Institutions, politics and human development. In *Philippine human development report 2008-2009*. Quezon City: HDN. Retrieved from http://hdn.org.ph/wp-content/uploads/Chapter-1-Institutions-politics-and-human-development.pdf
- Hasnain, Z., & Banuri, S. (2014). *Philippines: pay and performance in the civil service,* presented to DBM on the initial findings of an assessment on performance-based bonus and salary structure reforms.
- Hutchcroft, P. D. (2008). The Arroyo Imbroglio in the Philippines.

 Journal of Democracy 19(1): 141–155. Retrieved from http://www.journalofdemocracy.org/sites/default/files/Hutchcroft-19-1.pdf
- Ilagan, Karol (2013, January 23). PH budget transparency score slips 7 pts; oversight improves. PCIJ. Retrieved from pcij.org/stories/ on May 30, 2016.
- Improving Cash Management (2015 September). *PFMP Update*, p. 3. Retrieved from http://pfmp.org.ph/images/PFMP%20Mid-Year%20Report%202015-Sep18_Formatted-V2%20FINAL. pdf
- INCITEGov. (2009). Performance-Based Budgeting: A Look at the OPIF. Retrieved from http://incitegov.org/performance-based-budgeting-a-look-at-the-opif/
- INCITEGov. (2009a). Rationalizing public sector compensation. Retrieved from http://incitegov.org/wp-content/uploads/2011/05/INCITEGov-SSL.pdf
- Internal Organization of Supreme Audit Institutions (2004).
 Guidelines for Internal Control Standards for the Public Sector. Copenhagen, Denmark: INTOSAI.
- International Budget Partnership. (2015). Open budget survey 2015. Washington, DC: IBP. Retrieved from http://www.internationalbudget.org/wp-content/uploads/OBS2015-Report-English.pdf
- International Monetary Fund. (2002). Philippines: Report on the Observance of Standards and Codes—Fiscal Transparency Module. IMF Country Report No. 02/216. Washington, DC: IMF. Retrieved from https://www.imf.org/external/pubs/ft/scr/2002/cr02216.pdf
- IMF. (2004). Philippines: Report on the Observance of Standards and Codes—Fiscal Transparency Module—Update. IMF Country Report No. 04/180. Retrieved from https://www.imf.org/external/pubs/ft/scr/2004/cr04180.pdf
- IMF. (2015). Philippines fiscal transparency evaluation. IMF Country Report No. 15/156. Washington, DC: IMF. Retrieved from https://www.imf.org/external/pubs/ft/scr/2015/cr15156.pdf

- Kar, D. & Le Blanc, B. (2014, February). Illicit financial flows to and from the Philippines: A study in dynamic simulation, 1960-2011. Washington, DC: Global Financial Integrity.
- Khagram, S., De Renzio P., & Fung A. (2013). Overview and synthesis:
 The political economy of fiscal transparency, participation and accountability around the world. In S. Khagram, A. Fung, P. de Renzio, (Eds.), Open budgets: The political economy of transparency, participation, and accountability (pp. 1-50).
 Washington, DC: Brookings Institution Press.
- Kim, K. (2015). Strengthening the management of public investment: Korean and international experiences. Korea: Korea Development Institute.
- Lavado, R. (March 2011). Magna carta of public health workers:

 Does it really fulfil its intent?. Policy Notes, No. 2011-04, 2.

 Philippine Institute for Development Studies. Available at http://dirp4.pids.gov.ph/ris/pn/pidspn1104.pdf
- Laya, J.C. (1979). Philippine governmeth budgeting: policy and practice in the new society. Manila: Ministry of the Budget
- Lawson, A. (2015). Public financial management. GSDRC Professional Development Reading Pack No. 6. Birmingham, UK: GSDRC, University of Birmingham.
- LGU PFM 2 Project (2015). LGU PFM reform roadmap. Available at http://lgupfm.ph/web/download/local-government-units-public-financial-management-reform-roadmap/
- LGU PFM 2 Project (2015a). *LGU PFM implementation strategy.*Available at: http://lgupfm.ph/web/download/local-government-units-public-financial-management-implementation-strategy/
- LGU PFM 2 Project (2016). Status report on the LGU PFM reform roadmap and implementation strategy. Available at: http://lgupfm.ph/web/document-library/
- Lienert, I., & Jung, M.-K. (2004). The legal framework for budget systems: An international comparison. *OECD Journal on Budgeting*, 4(3), 1-463.
- "Lords of Grease." In Chua, Y., Coronel, S., Cruz, B., & Rimban, L. (2004.) The rulemakers: How the wealthy and well-born dominate the Congress. Quezon City: PCIJ.
- Magina, P. (2015). Smart public procurement: Towards effective performance measurement [slide presentation]. Retrieved from http://procurementservice.gov.ph/home/images/procsummit/day1/Paulo%20Magina%20Manila%20GPN%20 Presentation%20Apr.%2015%20final.pdf
- Magno, F. (2015). Public participation and fiscal transparency in the Philippines. Washington, DC: Global Initiative for Fiscal Transparency. Retrieved from http://www.fiscaltransparency. net/resourcesfiles/files/20150706115.pdf
- Managing for Development Results. (2007). Linking policy, planning, and budgeting. Hanoi, Vietnam: MFDS.
- Manasan, R. G. (2008). Are recent gains in BIR tax effort sustainable? *Philippine Institute for Development Studies*, 1-6.
- Manasan, R. G. (2010). Financing the MDGs and inclusive growth in the time of fiscal consolidation. *Philippine Institute for Development Studies*, 1-53.
- Manasan, R. (2014). Assessment of the bottom-up budgeting process for FY 2015. Makati City: Philippine Institute for

- Development Studies. Retrieved from http://dirp3.pids.gov.ph/webportal/CDN/PUBLICATIONS/pidsdps1525.pdf
- Manasan, R., & Cuenca, J. (2014). Who benefits from the food-forschool program and tindahan natin program: Lessons in targeting. Makati City: Philippine Institute for Development Studies. Retrieved from http://www.dlsu.edu.ph/research/ centers/aki/_pdf/philippines/foodForSchoolProgram.pdf
- Mangahas, M. (2013). Independent reporting mechanism: Philippines progress report 2011-2013. San Francisco, CA: OGP and Manila: Philippine Center for Investigative Journalism. Retrieved from http://www.opengovpartnership.org/files/irmreportphillipines100813.pdf
- Mendoza, R. (2012, March 3). "Dynasties in democracies: the political side of inequality." Retrieved from: http://policy.aim.edu/blog/2012/03/dynasties-in-democracies-the-political-side-of-inequality
- National Statistical Coordination Board. (2013). 2012 First semester official provincial poverty statistics of the Philippines. Manila: NSCB
- National Economic and Development Authority. (2011). *Philippine development plan 2010-2016*. Manila, Philippines: NEDA.
- Noda, K. (2011). Politicization of Philippine budget system: Institutional and economic analysis on pork barrel. Tokyo, Japan: Policy Research Institute, Ministry of Finance, Government of Japan.
- Oates, W. (1972). Fiscal federalism. New York: Harcourt Brace Jovanovich.
- Oates, W. (2005). Toward a second-generation theory of fiscal federalism. *International Tax and Public Finance*, 12(4), 349-373. Available at http://econweb.umd.edu/~oates/research/2ndGenerationFiscalFederalism.pdf
- Oates, W. (2006). On the theory and practice of fiscal decentralization.

 Institute for Federalism and Intergovernmental Relations
 (IFIR) Working Paper Series No. 2006-5. Available at http://
 www.ifigr.org/publication/ifir_working_papers/IFIR-WP-2006-05.pdf
- Office of the President. (2011). Administrative Order No. 25: Creating an inter-agency task force on the harmonization of national government performance monitoring, information and reporting systems. Manila: Malacañang Records Office.
- Office of the President. (2015). The 2015 state of the nation address technical report. Manila: Official Gazette.
- Office of the Presidential Adviser for the Peace Process. (2015).

 Philhealth covers more Pinoys in conflict areas because of PAMANA. Manila, Philippines: OPAPP.
- Official Gazette. (2016). Executive Order No. 292 [Book VI/Chapter 1-General Provisions]. Retrieved from http://www.gov.ph/1987/07/25/executive-order-no-292-book-vichapter-1-general-provisions/
- Offical Gazette. (n.d.). Pantawid pamilyang pilipino program. Retrieved from http://www.gov.ph/programs/conditional-cash-transfer/
- Oliveros, Nora. (2009, October 13). Introduction of Results-Based Budgeting (RBB) and best practices in the Philippines. Presented at the South Asia Regional Forum on Mainstreaming Managing for Development Results (MfDR), Colombo, Sri Lanka.

- OPIF Reference Guide (2012). Manila: Department of Budget and Management.
- Organizational Performance Indicator Framework: FY 2007 Performance Budget of 20 Departments (2006). Manila, Philippines: DBM.
- OSEC. (2015). Proposal: A capacity-development program to sustain reforms beyond 2016. Manila, Philippines: DBM
- OSEC. (2016). DBM Tibay for E-Updates. Manila, Philippines: DBM.
- Ostroff, F. (2006, May). Change management in government.

 Retrieved from https://hbr.org/2006/05/change-management-in-government
- Paschane, D. (2012, April 13). Performance leadership as an agency's outcome. Retrieved from Innovation Excellence: http://www.innovationexcellence.com/blog/2012/04/13/leadership-as-anagency%E2%80%99s-outcome/
- PEFA Secretariat. (2011). Public financial management performance measurement framework. Washington, DC: PEFA. Retrieved from http://www.pefa.org/sites/pefa.org/files/attachments/PMFEnq-finalSZreprint04-12_1.pdf
- Philippine OGP Secretariat. (2016). Commitments under the PH-OGP national action plan 2015 2017.
- Posner, P., and Cheng-Keun, P. (2007). Role of the legislature in the budget process: Recent trends and innocations. *OECD Journal of Budgeting*, 7(13).
- Public-Private Partnership Center. (2016). Status of PPP projects (as of June 2016). Manila: Republic of the Philippines PPPC.
- Public-Private Partnership Center (n.d.). What is PPP?. Retrieved from: http://ppp.gov.ph/?page_id=27574
- Public Financial Management. (2013, May 21). DBM introduces online submission of budget proposal. Retrieved from http://pfm. gov.ph/files/6_dbm_introduces_online_submission_of_budget_proposal_system_(osbps).pdf
- Public Financial Management. (2014). *Unified accounts code structure*. Retrieved from http://www.uacs.gov.ph/
- Recto, R. (2015, April 14). Explanatory Note of Senate Bill.No. 2719. Retrieved from http://senate.gov.ph/lis/bill_res. aspx?congress=16&q=SBN-2719.
- Republic of the Philippines. (1978, June 11). Auditing code of the *Philippines*. Manila, Philippines.
- Republic of the Philippines. (1987). The Constitution of the Republic of the Philippines. Retrieved from http://www.gov.ph/constitutions/1987-constitution/
- Republic of the Philippines. (1991). *RA 7160: Local Government Code of 1991.* Manila, Philippines.
- Republic of the Philippines. (2003, January 10). RA 9184: The Government Procurement Reform Act. Manila, Philippines
- Reside, R. (2006) "Towards rational fiscal incentives: good investments or wasted gifts?" EPRA Sector Fiscal Feport No.

 1. Retrieved from http://www.econ.upd.edu.ph/dp/index.php/dp/article/view/74/66

- Reyes, C., & Tabuga, A. (2012). Conditional cash transfer program: Is it reaching the extremely poor?. PIDS. Retrieved from http://dirp4.pids.gov.ph/ris/dps/pidsdps1242.pdf
- Reyes, C., & Tabuga, A. (2013, February). Pantawid Pamilyang Pilipino: Why "deepening" matters in achieving its human capital objectives. *PIDS Policy Notes, 2013-02*. Retrieved from http:// dirp3.pids.gov.ph/ris/pn/pidspn1302.pdf
- Reyes, E. (2013, July 27). Performance guarantee: 2014 budget's reform matches funds with 'countable outputs' Recto. *InterAksyon. com* Retrieved from http://interaksyon.com/article/67320/beyond-monies---2014-budgets-reform-matches-funds-with-countable-outputs---recto
- Rivera, D. (2015, February 17). DBM seeks unified public finance law before Aquino admin ends in 2016. GMA News. Retrieved from http://www.gmanetwork.com/news/story/438770/money/personalfinance/dbm-seeks-unified-public-finance-law-before-aquino-admin-ends-in-2016
- Robinson, M. (2013). Program classification for performance-based budgeting: How to structure budgets to enable the use of evidence. Washington DC: World Bank.
- Robinson, M. (N.d.). *Performance budgeting manual.* Centers for Learning on Evaluation and Results (CLEAR). Retrieved from http://www.theclearinitiative.org/PDFs/CLEAR_PB_Manual.pdf
- Sambalud, M. (2014, May 16). Low pay and poor work benefits cause exodus of teachers in private schools. *Davao Today*. Retrieved from http://davaotoday.com/main/human-rights/low-pay-and-poor-work-benefits-cause-exodus-of-teachers-in-private-schools/
- Santiago, D. (2015). Challenges in public procurement [slide presentation]. Retrived from World Bank e-GP Systems Specifications.
- Schiavo-Campo, S., & Tommasi, D. (1999). Managing government expenditure. Asian Development Bank.
- Schick, A. (1998). A contemporary approach to public expenditure management. International Bank for Reconstruction and Development. Retrieved from http://www.nilsboesen.dk/uploads/docs/Schick_on_PFM_approach.pdf
- Schick, A. (2014). The metamorphoses of performance budgeting. OECD Journal on Budgeting, 13(2).
- Social Weather Stations. (2015). The 2014/15 SWS Survey of enterprises on corruption: Record-low 32% of executives have personal knowledge of corrupt transaction with government in the last 3 months. Manila: Philippine Social Weather Stations.
- S&P Global Ratings (April 21, 2016). Ratings on the Republic of the Philippines affirmed at 'BBB/A-2'; Outlook Stable." Available at: http://www.standardandpoors.com/en_US/web/guest/article//view/type/HTML/id/1620004.
- Supreme Court of the Philippines. (1994). Philconsa vs. Enriquez. Decision on August 19, 1994.
- Supreme Court of the Philippines. (2013). Belgica vs. Executive Secretary. Decision on 19 November 2013.
- Supreme Court of the Philippines. (2014). En Banc Decision on G.R. Nos. 208566, 208493, and 209521 on Belgica, et al. vs. Ochoa, et al. Available at http://sc.judiciary.gov.ph/pdf/web/viewer.html?file=/jurisprudence/2014/july2014/209287.pdf

- Supreme Court of the Philippines. (2014a). En Banc Decision on G.R. Nos. 209287, 209135, 209136, 209155, 209164, 209260, 209442, 209517, and 209569 on Araullo, et al. vs. Aquino et al. Available at http://sc.judiciary.gov.ph/pdf/web/viewer. html?file=/jurisprudence/2014/july2014/209287.pdf
- Supreme Court of the Philippines. (2015). En Banc Decision on G.R. Nos. 209287, 209135, 209136, 209155, 209164, 209260, 209442, 209517, and 209569 on Araullo, et al. vs. Aquino et al. Available at http://sc.judiciary.gov.ph/pdf/web/viewer. html?file=/jurisprudence/2015/february2015/209287.pdf
- Tanaka, S. (2007). Engaging the public in national budgeting: A nongovernmental perspective. *OECD Journal on Budgeting*, 3.
- Translating Commitments Into Action Through Strategic
 Partnerships. Philippine Public Financial Management
 Report 2011-2013. PFM-Project Management Office, Manila.
- Treasury of New Zealand. (2016). Principles of responsible fiscal management. Retrieved from The Treasury: http://www.treasury.govt.nz/publications/guidance/publicfinance/pfaquide/12.htm
- United Nations. (2005). Participatory budgeting and planning at the sub-national level. New York: UN. Retrieved from http://www.unpan.org/Portals/0/60yrhistory/documents/Publications/Participatory%20Planning%20and%20Budgeting.2005.pdf
- United Nations Development Program. (2014). Human development report 2014—Sustaining human progress: Reducing vulnerabilities and building resilience. UNDP. Retrieved from http://www.undp.org/content/dam/undp/library/corporate/HDR/2014HDR/HDR-2014-English.pdf
- Valderama, T. (2008). House opposition seeks caps on Arroyo's spending habits. In *I-Report, November-December 2008*. Retrieved from http://pcij.org/stories/house-opposition-seeks-caps-on-arroyos-spending-habits/
- Weingast, B.R. (2007). Second Generation Fiscal Federalism:
 Implications for Decentralized Democratic Governance and
 Economic Development. Available at http://policydialogue.
 org/files/events/Weingast_Second_Generation_Fiscal_
 Federalism.pdf
- Weinreb, L. (2003). Integrity in government. In Fordham Law Review (Article 13). Retrieved from http://ir.lawnet.fordham.edu/cgi/viewcontent.cgi?article=3936&context=flr
- Who really holds the 'power of the purse?. (2009). PIDS Policy Notes, 2009-08.
- Wilhelm, V, &Krause, P. (Eds.) 2007. Minding the gaps: Integrating poverty reduction strategies and budgets for domestic accountability. Washington DC: The World Bank.
- Winners and Losers. In S. Coronel, Y. Chua, L. Rimban, L. *The* rulemakers: How the wealthy and well-born dominate the Congress. Manila: PCIJ.
- World Bank (2001). Filipino report card on pro-poor services.

 Retrieved from http://www-wds.worldbank.org/servlet/
 WDSContentServer/WDSP/IB/2001/07/06/000094946_010
 62704152242/Rendered/INDEX/multi0page.txt
- World Bank. (2008). Country procurement assessment report— Philippines 2008. Retrieved from http://unpan1.un.org/ intradoc/groups/public/documents/un-dpadm/unpan043081. pdf

- World Bank. (2009). World bank debars seven firms and one individual for collusive practices under Philippines roads project. Washington: WB
- World Bank. (2010). Philippines public expenditure and financial accountability. Washington, DC: WB. Retrieved from http://www.pefa.org/en/assessment/files/208/rpt/374
- World Bank. (2012). Philippines quarterly update: From stability to prosperity for all. Washington, DC: WB Poverty Reduction and Economic Management Unit, East Asia and the Pacific Region. Available at http://sitesources.worldbank.org/INTPHILIPPINES/Resources/PQUMarch2012FINAL032012.pdf
- World Bank (2013). Getting a grip on climate change in the Philippines. Washington, DC: The International Bank for Reconstruction.
- World Bank. (2014). Mindanao trust fund progam: Empowering communitiess, transforming institutions on the road to lasting peace. Taguig: WB.
- Yacat, N. (2007). Days of peace in Mindanao: No more bloody wars. Manila: UNICEF Philippines.
- Yusoff, M.S. (2005). The public service as a learning organization: the Malaysian experience. Retrieved from Internal Review of Administrative Sciences, 463-474. Retrieved from http://unpan1.un.org/intradoc/groups/public/documents/APCITY/UNPAN025530.pdf
- Zhang, W. (2016). Global trends in public financial management. New Delhi, India.

Note: As discussed in the Introduction chapter (page 9 and note no. 3 on page 15), this documentation cites the draft report (as of May 25, 2016) of the PEFA assessment conducted in the Philippines from 2015 to early 2016. The PFM Committee principals and the World Bank, in a meeting on May 31, 2016, gave the DBM permission to make use of the findings of the said assessment in this reform documentation report. The 2016 PEFA assessment report (by the Government of the Philippines and Development Partners—World Bank, Australian DFAT, ADB and IMF) is not yet published as of press time but is expected to be made publicly available soon.

Acknowledgments

The DBM Knowledge Management and Fiscal Transparency Service (KMFTS) thanks:

Sec. Butch Abad, Usec. Janet Abuel, Usec. Clare Amador, Usec. Luz Cantor, Usec. Bon Moya, Usec. Laura Pascua, Usec. Mario Relampagos, ASec. Tina Canda, ASec. Amlet Castillo, ASec. Myrna Chua, ASec. Tanya Hamada, and ASec. Pia Yanto for their support, guidance, and encouragement throughout the budget reform documentation project

The heads of the bureaus, services, units, and regional offices of DBM for providing their insights, comments, and feedback on the drafts throughout the making of this publication; and their staff for assisting in validating the information presented. The KMFTS would want to name everyone who had contributed to this documentation in one way or another, and we apologize for the space constraints for not being able to do so. We hope that this documentation—including the insights and anecdotes that you relayed the project team—reflects **your** story: the story of those who are in the heart and center of the DBM's reform efforts

The DBM's partner-agencies in the Development Budget Coordination Committee (DOF, NEDA, OP, BSP) and the PFM Committee (COA, DOF, BTr) for their commitment to the pursuit of unprecedented PFM reforms.

Partners in civil society, the international community, and other stakeholders who supported the implementation of PFM reforms. In particular, the Australian DFAT, the World Bank, the IMF, the EU, the ADB, the USAID, and other development partners for their assistance in the roll out of key PFM reforms; and the Open Government Partnership and the Global Initiative for Fiscal Transaprency for the necessary international support and demand for reform

Professor Rufo R. Mendoza who, in the earlier stages of the project, helped set the overall direction and strategy for the project, reviewed the team's early drafts and even wrote some of the drafts, and provided guidance and wisdom to the project team

The former staff of the KMFTS/KM TWG for helping us break ground by providing research, drafts, project management support, and other necessary inputs in the earlier stages of the project: Erika Mariel G. Mayoni, Alliage T. Morales, Ranel Ram C. Cheng, Jose Fernando A. Escalante, Mercelle Therese C. Matundan, and Jesus B. Guinto

The participants of the DBM Tibay Junior Leadership Development (JLD) Program for putting into writing their experiences in implementing budget reforms, their Writer-Coaches for their mentorship of the writes through the process, and the DBM Tibay JLD Project Team for efficiently coordinating between KMFTS and the JLD participants for various activities

Dan U. Matutina and Bernice de Leon-Yumul for their overall creative direction and artistic rendition of key reforms; and Adrienne V. Ponce for additional design and layout support

Adela Sta. Cruz-Espina for her continuous editorial support, patience, and valuable lessons on both writing and life

And everyone who has, in one way or another, contributed their time and effort to the success of this publication.





General Solano St., San Miguel, Malacañang, Manila Trunkline: +632 791 2000 Email: publicinfo@dbm.gov.ph Twitter: @DBMph Facebook: /DBMPhilippines Visit: www.dbm.gov.ph